

1

# 2022/23 Annual Report

**BLAYNEY SHIRE COUNCIL REPORT TO THE COMMUNITY** 

V.

## Acknowledgement

Here in Blayney Shire, we gather on Wiradjuri country on which members and elders of the local indigenous community and their forebearers have been custodians for many centuries and on which aboriginal people have performed age old ceremonies of celebration, initiation and renewal, we acknowledge their living culture and their unique role in the region.



Published by Blayney Shire Council

2022/23 Annual Report

Adopted 21 November 2023

For more information: 91 Adelaide St PO Box 62 BLAYNEY NSW 2799 Phone 02 6368 2104

https://www.blayney.nsw.gov.au

© Blayney Shire Council. You may copy, distribute and otherwise freely deal with this publication for any purpose, provided that you attribute Blayney Shire Council as the owner.

Disclaimer: The information contained in this publication is based on knowledge and understanding at the time of writing. However, because of advances in knowledge, users are reminded of the need to ensure that information upon which they rely is up to date and to check currency of the information with the appropriate officer of Blayney Shire Council or the user's independent adviser.

### **Table of Contents**

Our Elected Members	1
What is the Annual Report	2
Our Vision	3
Our Values	3
Services provided by Council	4
2022/23 Snapshot	5
Schedule of Capital Expenditure	6
PERFORMANCE OF PRINCIPAL ACTIVITIES	7
Delivery of Service Reviews	7
COUNCIL'S AUDITED FINANCIAL REPORTS	8
Issues raised by Anti-slavery Commissioner	8
Action taken against Modern Slavery	8
Special Variations to Rate Income	8
Environmental Upgrade Agreements	9
DETAILS OF WRITTEN OFF RATES AND CHARGES	10
Overseas Visits	10
COUNCILLORS	10
COUNCILLOR PROFESSIONAL DEVELOPMENT	
LEGAL PROCEEDINGS	11
Contracts awarded by Council	
Private Works	-
Section 356 Contributions (to financially assist others)	13
External Bodies	
CONTROLLING INTERESTS - PARTNERSHIPS, COOPERATIVES AND JOINT VENTURES	
Participation in Partnerships, Cooperatives and Joint Ventures	
EQUAL EMPLOYMENT OPPORTUNITY - HUMAN RESOURCES	
SENIOR STAFF REMUNERATION	
STATEMENT OF PERSONS WHO PERFORMED PAID WORK	
STORMWATER MANAGEMENT SERVICES	15
COMPANION ANIMALS ACT ENFORCEMENT AND COMPLIANCE ACTIVITIES	
GIPA ΑCΤΙVΙΤΥ	16
Public Interest Disclosures Annual Report	17
PLANNING AGREEMENTS	
STATE OF THE ENVIRONMENT	18
INFORMATION ON IMPLEMENTATION OF THE DISABILITY INCLUSION ACTION PLAN	18
DISCLOSURE OF DEVELOPMENT CONTRIBUTIONS AND DEVELOPMENT LEVIES	18
DEVELOPMENT CONTRIBUTIONS AND DEVELOPMENT LEVIES EXPENDED	19
Swimming Pool Inspections	19
DEVELOPMENT SERVICING PLAN FOR SEWERAGE SERVICES	19
Bush Fire Control	20
APPENDICES	21

### **Our Elected Members**



Cr Scott Ferguson Mayor



Cr David Somervaille Deputy Mayor



**Cr Allan Ewin** 



**Cr Craig Gosewisch** 



**Cr John Newstead** 



**Cr Michelle Pryse Jones** 



**Cr Bruce Reynolds** 

Blayney Shire Council consists of seven Councillors who equally represent the entire Local Government Area. The Mayor and Deputy Mayor are nominated and elected by their fellow Councillors.

Local Government elections were held on Saturday 4 December 2021. It is compulsory for all residents within the Council area to vote if their names appear on the electoral roll.

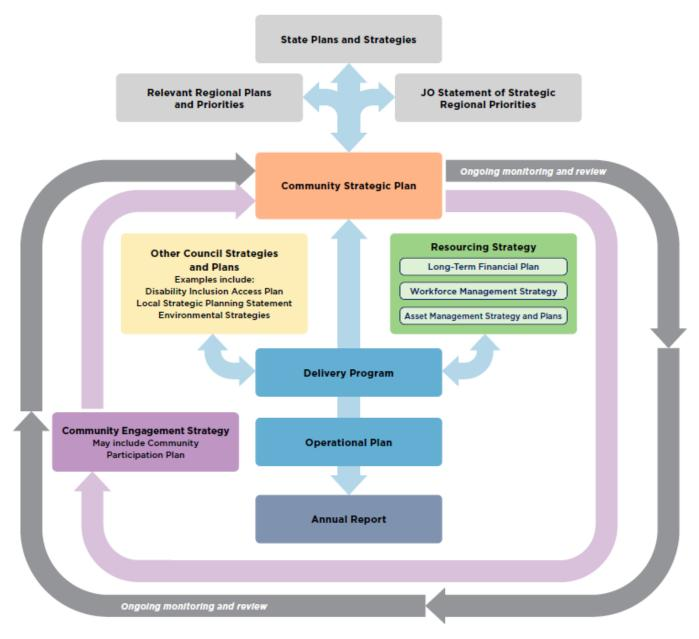
Non-resident property owners may vote if they make application for their names to be included on a non- residential roll.

Councillors are always happy to hear from members of the community about issues of interest and concern.

#### What is the Annual Report

The primary purpose of the Annual Report 2022/23 is to demonstrate Council's achievements during the year based on the actions identified in the 2022/23 – 2025/26 Delivery Program and 2022/23 Operational Plan (and therefore, what Council has accomplished towards achieving the objectives in the Community Strategic Plan). The Annual Report also includes reporting requirements under the Local Government Act 1993, the Local Government (General) Regulation 2005 and other legislation.

The following diagram shows the relationship between the State and Regional Plans, CSP, Council's Delivery Program, Annual Operational Plan, Resourcing Strategy and other Council Strategies and Plans.



#### **Our Vision**

A busy, vibrant and thriving rural shire – a friendly and open place where people choose to live with a strong sense of community spirit and cohesiveness. With positive population growth, employment opportunities, increased diversity of industry and economic growth, Blayney Shire's township, villages and settlements will be dynamic and prosperous, welcoming those who live here and also those who visit. Our families and homes will continue to be safe within our caring and inclusive communities.

Irrespective of ability we will all enjoy the outdoors and facilities, improving our health and lifestyle whilst participating in a range of sporting and recreational activities. Growth will be achieved in a sustainable manner with industry, coexisting with productive farming land, open space, protecting the environment and restoring as a feature our built and natural heritage.

As the quintessential rural shire with Indigenous and European settlers influencing our architecture, agricultural and mining heritage we will celebrate our history, culture and rural lifestyle in style. As a picturesque, conveniently located area of the beautiful Central West of NSW we are a significant contributor to the visitor economy of the region; with a creative and artistic culture, food and wine, historic villages and four seasons. Blayney Shire will be engaged, proactive and acknowledged for undertaking major projects and delivering valuable services, collaborating at a regional, state and national level.

#### Our Values


The people who live in Blayney Shire are friendly, hardworking, loyal and very community focused. With a generosity of spirit and willingness to welcome visitors and new residents, the residents, business and industry will unite and rally together to assist families in need. We support diversity of interests, backgrounds and access to public amenities and services for all residents on an equitable and shared basis.

We are resourceful; our innovative thinking and competitive spirit supported by the contribution of volunteers working together collaboratively and sharing resources has produced great outcomes.

We back ourselves and look forward positively and strategically with a can do attitude. We ask questions and expect transparency, balance, equity and accountability of our local, state and federal governments.

Most importantly we value honesty and respect for each other, our natural and built heritage and our valuable resources as we strive to achieve our future directions for our local villages and town within the shire and the whole region. We will make informed decisions by consulting and engaging with stakeholders whilst considering environmental, social and economic impacts.

#### Services provided by Council



# LGA SNAPSHOT



Number of people that work and live in the Region: **3,269 (2021)** 



Number of Residential Assessments: **2,937 (2023)** 



Estimated number of residents employed: **3,495** (2021)



Number of families in Blayney: **2,044 (2021)** 



A% population who are Aboriginal or Torres Strait Islander: **5.8%** (2021)

ABS Estimated Residential Population: **7,497** (2021)




% of 15-19 year olds fully engaged in Education/Employment: **77.3%** (2021)



NETT Business Growth (entries less exists): **+48** (2022)



Socio-Economic Average Index Ranking (1 = poorest): **81** (2021)



Number of Small Scale Solar Installations: **122** (2021)



Total Gross Value of Agriculture Production: **\$64M** (2021)



Number of Residents who Volunteer with an Organisation or Group: **18.2%** (2021)



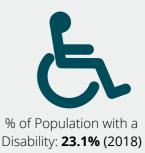
Total estimated value added of tourism for the local economy

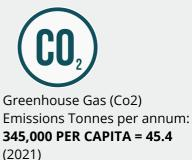
in Blayney was \$24M and

104,000 visitors.



Total Gross Regional Product: **\$997M** (2021)





# **2022/23 SNAPSHOT**

## Snapshot of Council Works and Services

#### **Development Applications**

In 2022/23 Council processed the following amount of Development Applications:

- Pre DA: 553
- DA only: 46
- DA/CC: 21
- DA/CC/S68: 15
- DA/S68: 38
- S68: 19
- CDC: 10
- Subdivision: 13
- Modification Applications: 24
- SWC: 4



Total of value of development approved in the shire: \$31,428,322

#### **Financial Assistance Program**

In 2022/23 Council contributed \$119,862, including rates & insurance to not-for-profit groups that offer a significant contribution to the social, economic and/or environmental well-being of the community.

#### **Grant Success**

In 2022/23 Council received funding for:

- Stronger Country Communities R5 \$727,881
- Resources for Regions \$6,532,923
- Building Better Regions Fund \$563,451 •
- Local Roads & Community Infrastructure • \$489,518
- Fixing Country Bridges \$1,353,137
- Fixing Local Roads \$685,755
- Storm Damage Repair Funding \$500,701
- Regional & Local Roads Repair Program \$1,330,982
- Flood Recovery Grant \$1,000,000



#### **Planning Certificates**

In 2022/23 Council processed:

- 278 Planning Certificates
- 119 Drainage Diagrams
- 53 Outstanding Notices



#### **Waste Collection**

3,121 domestic and commercial premises throughout the Shire receive a weekly waste collection service and fortnightly recycling collection service.



**Sewerage Services** The Blayney Sewerage Treatment Plant (STP) treats an average of 1550Kl of waste per day.

#### Foothpaths

In 2022/23 Council's expenditure for renewals was \$31,823 and for new \$1,723,708 covering 1.5km. Council maintained 39.8km of footpath and shared paths.

## Local and Regional Road

The length of the sealed Local and Regional Road 384.2km's.

network in Blayney Shire is

## Network

#### **Road Work**

In 2022/23 Rehabilitation Work was done on:

- Hobbys Yards Rd
- Gap Rd
- Errowanbang Rd •
- Forest Reefs Rd
- Long Swamp Rd

#### **Road Maintenance**

Funding for Roads - Local & Regional In 2022/23 Council received \$9,061,471 in

In 2022/23 Council maintained

- 340km's of local sealed roads
- 44.2 km's of regional roads



#### **Food Inspections**

In 2022/23 Council conducted:

- 66 temporary food shop inspections.
- 38 permanent food shop inspections.
- 24 mobile food premises inspections.

1008.12 tonnes Commercial & Industrial Waste

In 2022/23 Blayney Waste Facility received:

• 7252.46 tonnes of Municipal Waste

funding for roads.


**Blayney Waste Facility** 

1327.60 tonnes of Construction & Demolition Waste



#### Schedule of Capital Expenditure

During 2022/23 Council's capital expenditure program was \$14,821,283. Please refer to Attachment A8 for a full breakdown. Below are some of the significant projects undertaken:



#### Local Government Act 1993 s.428(1)

Council's achievements in implementing the delivery program and effectiveness of principal activities for the 2022/23 reporting period are outlined. Please refer to Attachment A1.

#### **Delivery of Service Reviews**

*Local Government Act* s.428(2) and *IP&R Guidelines EE.5.3* During 2022/23 the following service reviews were undertaken with the outcomes outlined:

#### Review of Verge Maintenance

Council has finalised a Verge maintenance review to identify locations of verge maintenance and to establish principles to mitigate the risk of "creep or over servicing". The completed review was discussed with Councillors at the May Councillor Workshop and is currently in the consultation process phase with a targeted commencement of 1 July 2023.

The reduction in service levels will make resources available, negating the need for the hire of new resources, for the maintenance of new assets established including the Central West Equestrian and Livestock Centre, Belubula River Walk and Detention Basins in new subdivisions.

#### **Review of Amenities Cleaning**

Council undertook a review of the amenities cleaning schedule and associated process. This review has resulted in streamlining of services with hours saved with a reduction in the number of times our amenities are serviced weekly. This will enable the staff member to assist the other Parks and Gardens crews in completing works, less fuel consumption in the amenities truck, extra coverage and assistance for cleaning Council's premier facilities, such as King George Oval, in busy times and quicker response to vandalism on amenity blocks to clean and get the amenities back open.

#### **Review of Sanitation Services**

Council has undertaken a review of its sanitation services contract to align the service to need and implement solutions to reduce unnecessary services. This has resulted in a reduction of sanitary services per premises and the removal of nine premises from the contract. The new contract will take effect 1 July 2023 and is estimated to save Council \$10,000 per year.

#### Review of Outdoor Operations - 4-day work week

The implementation of 4 day working week has resulted in the increased availability of fleet and plant for maintenance by the Council's Mechanical Workshop. This limits disruption of productivity and requirement for overtime for mechanical staff in peak construction periods.

During 2022/23 Council undertook a review of outdoor operations (roads and parks) with a view to implementation of a 4-day work week. Following majority support of operational workforce from 2 surveys undertaken and Consultative Committee meetings a 4-day week was implemented for Council's roads and parks teams.

The implementation of 4 day working week has resulted in a number of benefits to Council including:

- The increased coverage of staff on all business days. Notably, reactive works in response to trees on roads have been able to be facilitated by crews working their normal hours rather than utilising Council's on-call service (that incurs additional costs).
- A reduction of overtime.

- Increased utilisation and availability of plant by other departments in lieu of need for hire of such equipment.
- Increased availability of fleet and plant for maintenance by the Council's Mechanical Workshop. This limits disruption of productivity and requirement for overtime for mechanical staff in peak construction periods.

#### Council's Audited Financial Reports

*Local Government Act s.428(4)(a)* Please refer to Attachment A2.

#### Issues raised by Anti-slavery Commissioner

#### Local Government Act s.428(4)(c)

A statement of the action taken by Council must be disclosed in relation to any issue by the Antislavery Commissioner during the year concerning the operations of Council and identified by the Commissioner as being a significant issue.

During 2022/23 Council did not receive notification of any issues.

#### Action taken against Modern Slavery

#### Local Government Act s.428 (4)(d)

Council is required to outline a statement of steps taken to ensure that goods and services procured by and for Council during the year were not the product of modern slavery within the meaning of the Modern Slavery Act (2018).

Council is committed to not engaging with suppliers that engage in modern slavery practices and during 2022/23 the following action was taken:

- Amendment of Council's Procurement Policy to demonstrate its commitment to the eradication of modern slavery.
- Amendment of Council's Purchase Order terms and conditions requiring suppliers to comply with the Modern Slavery Act. All Purchase Orders are issued with disclosure of this condition of supply included.
- Engagement of staff with procurement responsibility to raise awareness of obligations to not engage with suppliers that engage in modern slavery through their supply chains.
- Procurement through government contracts where Modern Slavery risk assessments have been undertaken across its panel contracts. This assists Council to undertake reasonable steps to ensure goods and services procured are not a product of modern slavery.
- Council committed to a joint project with Councils in the Central NSW Joint Organisation to undertake modern slavery risk assessments of all Council suppliers.

#### **Special Variations to Rate Income**

Local Government Act s.508(A) and s.508(2) (SRV Guidelines 7.1)

During 2022/23 Blayney Shire Council had the following Special Rate Variations in force and are summarised as follows:

#### Infrastructure Renewal Special Rate Variation

IPART approved a section 508(A) special variation in rate income of 4.89% for 2014/15 and 5.11% for 2015/16. This has equated to an additional \$504,745 for the 2022/23 financial period. This special variation was applied to all rate categories excluding the Mining Rate category. The purpose was for funding infrastructure renewal works to buildings, footpaths, roads and bridges.

During 2022/23 expenditure of these monies was as follows:

Expenditure	Amount
Heavy Patching Works – Long Swamp Road	\$415,189
Culvert Renewal Program	\$89,556
Total	\$504,745

#### Additional Special Rate Variation 2022/23

IPART approved a section 508(2) additional special variation in rate income of 2.5% for 2022/23. This has equated to an additional \$168,000 for the 2022/23 financial period. This special variation was applied to all rate categories. The purpose was for Council's future financial sustainability and so that services are not adversely affected.

As part of this approval Council is required to report the following:

Council's actual revenues, expenses and operating balance against the projected adjusted revenues, expenses and operating balance specified in its application.

Council's financial performance outlining actual revenue, expenditure and operating result against that outlined in Council's application, sourced from its 2021/22 to 2024/25 Delivery Program and Long-Term Financial Plan, can be found within Council's 2022/23 Audited Financial Statements in Appendix A2.

Significant variances between Council's actual revenues, expenses and operating balance and the projected adjusted revenues, expenses and operating balance specified in its application, and the reasons for those differences are outlined below:

Note B5 Performance Against Budget, in Council's 2022/23 Audited Financial Statements in Appendix A2, provides an overview of significant variations between Council's actual revenues and expenses against that forecast including explanations for these results that have contributed to the operating result.

Raising of additional income by this additional special variation.

> Council raised no additional income by this additional special variation.

#### **Environmental Upgrade Agreements**

Local Government Act s.54P(1)

During 2022/23 Council did not enter into any environmental upgrade agreements.

#### **Details of written off Rates and Charges**

#### Local Government (General) Regulation cl. 132

Rates and charges of \$145,046 were written off during 2022/23, in accordance with the provisions of the Local Government Act 1993. This compares to \$153,002 written off during 2021/22.

Rates and charges written off during 2022/23 are summarised as follows:

Pensioner Rate Rebates	\$144,346
Other	\$700
Total	\$145,046

**Overseas Visits** 

Local Government (General) Regulation cl.217(1)(a)

No Councillors, Council staff or representatives of Council participated in any overseas visits during 2022/23.

#### Councillors

Local Government (General) Regulation cl.217(1)(a1)(i), (ii), (iii), (iv), (v), (vi), (vii), (viii) During 2022/23 a total of \$203,949 was expended on the Mayor and Councillors.

Mayoral Fees	\$27,600
Councillor Fees including superannuation	\$100,746
Councillor Expenses:	
- Overseas visits	-
- Interstate visits	-
- Meeting expenses	\$7,852
- Travel	\$3,968
- Training and skill development	\$3,935
- Conferences and Seminars	\$18,257
<ul> <li>Provision of dedicated office equipment</li> </ul>	\$8,478
- Telephone / data allowance	-
<ul> <li>Expenses of spouse or accompanying persons</li> </ul>	-
- Care for child or immediate family member of councillor	-
- Insurance	\$32,364
- Other expenses	\$749
Tota	\$203,949

Council adopted a policy on the Payment of Expenses and Provision of Facilities for Councillors in August 2022. The policy outlines the services and facilities provided to the Councillors, the Deputy Mayor and the Mayor to enable them to carry out the duties and functions of their civic office.

A copy of the policy is provided at Attachment A3.

#### **Councillor Professional Development**

Local Government (General) Regulation cl. 186

During 2022/23 Councillors participated in ongoing professional development. Councillors took the opportunity to participate in the following seminars, workshops and other professional development programs:

#### Councillor Term 2021-2024

Cr. Somervaille
Х
Х
Х
Х
Х
< < <

1. Internally Organised

2. As delegate of CTW or UMCC

#### Legal Proceedings

Local Government (General) Regulation cl.217(1)(a3)

For the year ended 30 June 2023, Council had incurred \$141,134 in legal fees for proceedings taken by or against Council. By comparison, Council had expended \$40,357 in legal fees in 2021/22.

A summary of the legal proceedings is provided in the following table:

Description	Cost	Status
Planning Matters	\$92,794	Open
Debt Recovery	\$22,770	Open
Other matters	\$25,570	Open
Total	\$141,134	

#### **Contracts awarded by Council**

Local Government (General) Regulation cl.217(1)(a2)

Council is obligated to disclose details of each contract awarded (other than employment contracts & contracts less than \$150,000). During the period Council awarded contracts, in excess of \$150,000 with the following suppliers for the purposes as shown:

Supplier	Nature of Supply / Service	Amount \$
Downer EDI Works Pty Ltd	Contract 5/2023 Mill, Supply, Deliver, Lay and Compact 150mm of AC20- AR450 in 2 layers and Mill, Supply Deliver, Lay and Compact 55mm of AC14-AR450	\$749,643
Trac Serv Trucks	Supply and Delivery of Isuzu FYJ300- 350 (8x4) Automatic, Cab Chassis with 15,500L Barry Burrows Water Cart Body	\$692,776
Murray Constructions Pty Ltd	Contract 5/2022 Design & Construction of Belubula Way Bridge over Icely Creek	\$1,440,122
Westrac	Supply and delivery of Caterpillar 140 Tier 4 Mastless Motor Grader with GPS Guidance	\$675,963
Conex Group Pty Ltd	Contract 16/2022 - Construction of 3 Carparks at King George Oval	\$488,773
Stabilised Pavements of Australia	Establishment costs - Roadside drainage clearing Overlay 125mm DGB20 and stabilisation	\$436,000
Downer EDI Works Pty Ltd	Reseal Johnston Crescent, Peters Place, Hunt Place, Vidler Place, Walkom Road, Moorilda Road and Neville Road. HP Reseal Hobbys Yards, Patches Reseal Carbine Road	\$366,585
CEA	Supply and delivery of JCB 3CX Pro PB2FG7 Backhoe Loader	\$255,090
Central West Power Construction Pty Ltd	Upgrade of the lighting at KGO (supply & install)	\$235,636
Young Men's Christian Association of Sydney	Management fee and CentrePoint Sport and Leisure and reimbursement of operational expenditure	\$320,824
Toro Australia Group Sales Pty Ltd	Supply and delivery of Toro Groundsmaster 3310 4WD Outfront Mower with cab and 72" side discharge cutting deck	\$225,653
Keech Constructions Pty Ltd	Shared pathway construction (1,725 m <sup>2</sup> ) Driveway construction (26m <sup>2</sup> ) Table drain re-instatement (max 100m) Footbridge + handrail works, and Concrete pump hire	\$214,691

Supplier	Nature of Supply / Service	Amount \$
Josh Nixon Excavations Pty Ltd	Machinery hire for Table Drain Reinstatement, Road Pavement Repairs and to box out failed subgrade	\$210,724
Transbridge Group	Supply and install pedestrian bridge - Belubula River Walk - stage 3	\$158,675
Olympic Fencing NSW Pty Ltd	Remove and replace external/internal fencing at KGO	\$191,052
Paul Rudd Concreting	Excavate and form up for concrete. Supply and pour concrete. Finishing of concrete variations.	\$175,000
Murray Constructions Pty Ltd	Abutment Scour Repair	\$158,400
Keech Constructions Pty Ltd	Footpath works Glenorie Rd Stage 2 - Rail Overbridge to Dog Run	\$154,263
Cadia Holdings Pty Ltd	Council contribution to Road Repairs on Errowanbang Road	\$153,731
Hanson Construction Materials	Supply of Quarry Materials	\$226,665

#### **Private Works**

Local Government Act s.67 and Local Government (General) Regulation cl.217(1)(a4)

Council's Operational Plan provides for the undertaking of private works. During 2022/23 private works expenditure totalled \$340,498 providing an income of \$573,121. The following table provides a summary of the private works completed by Council during this reporting period.

Council has not made any resolutions pursuant to section 67(2)(b), accordingly no public works have been subsidised by Council.

Description of Work	Expenditure
Construction	\$182,107
Hire of Plant & Equipment	\$12,580
Gravel Sales	\$2,449
Other	\$143,362
Total	\$340,498

#### Section 356 Contributions (to financially assist others)

Local Government (General) Regulation cl.217(1)(a5)

Council provides for the donation of Rates to charitable organisations and other groups through its Community Financial Assistance Program. In addition, Council provides donations to community organisations to assist in meeting their public liability insurance premiums.

The Community Financial Assistance Program also allows community organisations to access funding to undertake activities that align with the Community Strategic Plan.

The Blayney Shire Council, with funding from the Heritage Council of NSW, has established a free architectural advisory service in Heritage matters and a Heritage Fund to assist with advice in the restoration of heritage items and provide financial assistance with restoration of heritage significant properties within the Shire. The service is available to residents, property owners and occupiers within the Shire of Blayney.

Council has also established a Tourism Events Development Program to support both not-forprofit and local businesses to host events aimed to promote and grow the visitor economy in the Blayney Shire.

The following table provides a summary of the amounts contributed by Council in accordance with the provisions of Section 356 of the Local Government Act. Allocations under the Community Financial Assistance Program (CFAP) are detailed in Attachment A4.

Contribution	Amount
Rates & Charges (CFAP)	\$19,879
Financial Assistance Program (CFAP)	\$93,240
Community Organisation Insurance contributions (CFAP)	\$6,744
Heritage Grants	\$4,000
Tourism Events Development Program	\$7,900
Total	\$131,763

#### **External Bodies**

Local Government (General) Regulation cl.217(1)(a6)

The following organisations exercised functions delegated by Council during 2022/23:

External Body	Function
Orange City Council (Central West Libraries)	Library Services
Barry Progress Association	Public Hall
Newbridge Progress Association	Public Hall
Hobbys Yards Community Association	Public Hall

#### **Controlling Interests - Partnerships, Cooperatives and Joint Ventures**

Local Government (General) Regulation cl.217(1)(a7)

Blayney Shire Council held a controlling interest with a number of other Councils during the reporting period, including:

- Central Tablelands Water County Council and
- Upper Macquarie Country Council

#### Participation in Partnerships, Cooperatives and Joint Ventures

#### Local Government (General) Regulation cl.217(1)(a8)

Blayney Shire Council is a member of Statewide Mutual, StateCover Mutual, Central NSW Joint Organisation of Councils and Blayney, Cabonne and Orange Strategic Alliance.

#### Equal Employment Opportunity - Human Resources

Local Government (General) Regulation cl.217(1)(a9)

Council has an Equal Employment Opportunity (EEO) Management Plan that provides the framework which demonstrates Council's commitment to provide a work environment that promotes the principles of EEO and avoids discrimination. Council incorporates EEO principles and workplace diversity into all aspects of its recruitment, induction and staff development processes.

Council is committed to developing and maintaining a productive and multi skilled workforce. Practices developed to ensure fair work placement include:

- Recruitment and selection practices that provide equal opportunity and flexibility.
- Job advertisements that contain a clear EEO statement, written in plain English, and have selection criteria relevant and realistic to positions being advertised.
- Provide all employees with appropriate training and development opportunities.

#### **Senior Staff Remuneration**

Local Government (General) Regulation cl.217(1)(b) (i), (ii), (iii), (iv), (v)

Council's organisation structure provides for the employment of the General Manager as the only senior staff position. The General Manager is engaged under the Office of Local Government Standard Contract of Employment. The senior staff contract is performance based for a period of five (5) years.

The all-inclusive remuneration package of senior staff that incorporates salary component, employer superannuation, non-cash benefits and amounts payable for fringe benefits tax in the 2022/23 financial year amounted to \$278,319. Included in this figure is the associated remuneration package of the Interim General Manager, appointed until 16 August 2023, in the amount of \$42,359.

#### Statement of persons who performed paid work

Local Government (General) Regulation cl.217(1)(d) (i), (ii), (iii), (iv) Council is required to disclose a statement of the total number of persons who performed paid work for Council on the relevant day, **Wednesday 23 November 2022**, including, in separate statements, the total number of the following:

Work type	No.
Persons employed by Council on a permanent full-time, permanent part- time or casual basis or under a fixed-term contract	83
Persons employed by Council as senior staff members	1
Persons engaged by Council, under a contract or other arrangement with the person's employer, wholly or principally for the labour of the person	0
Persons supplied to Council, under a contract or other arrangement with the person's employer, as an apprentice or trainee	0

#### Stormwater Management Services

Local Government (General) Regulation cl.217(1)(e)

Council did not levy an annual charge for Stormwater Management Services during 2022/23.

#### **Companion Animals Act Enforcement and Compliance Activities**

#### Local Government (General) Regulation cl.217 (1)(f)

Council carried out the following activities in 2022/23 in relation to enforcing, and ensuring compliance with, the provisions of the *Companion Animals Act 1998* and regulation:

- Regular Patrols of known declared dangerous and restricted dog premises, ensuring compliance with legislative requirements.
- Regular patrols for non-compliance of dog and cat ownership.
- Issuing warnings and infringement notices for non-compliance with legislation.
- Impounding of stray companion animals.
- Actively promote animals available for rehoming to community and rehoming organisations
- Education to the community regarding owners obligations when regarding pet ownership.

In 2022/23 Blayney Shire Council assisted Blayney Shire residents with the cost of microchipping and/or de-sexing companion animals. During this period, Council provided free microchipping for 45 companion animals and assisted with \$50 towards the cost of de-sexing for 19 companion animals. During the period 5 dogs were rescued by rehoming organisations, 33 were returned to owners and 6 were euthanised as a result of dog attacks.

#### Companion animal community education programs:

Community education programs consisted of promotion in the local and social media, including regular social media posts and GM conversations in the Blayney Chronicle newspaper.

## Strategies in place to comply with the requirement under Section 64 (Companion Animals Act) to seek alternatives to euthanasia for unclaimed animals:

Before destroying a seized or surrendered animal it is the duty of the council to consider whether there is an alternative action to that of destroying the animal and (if practicable) to adopt any such alternative. Council actively seeks to re-home animals which are impounded, including notifying rescue organisations, contact with members of the public and the placement of social media posts to promote awareness posts on social media.

#### Off leash areas provided in the Council area:

Council maintains dedicated off leash areas in Blayney, Carcoar and Millthorpe.

#### Amount of funding spent relating to companion animal management and activities:

Financial information on management and control of companion animals in the area is detailed as follows:

Income	
Registration Fees – commission	\$7,679
Impounding Fees	\$411
Microchip Fees	\$0
Other income	\$7,315
Total Income	\$15,405

#### Expenditure

Salaries	\$55,220
Employee Overheads	\$26,378
Depreciation	\$11,905
Impounding & Control Expenses	\$17,874
Responsible Pet Management Program	\$2,619
Total Expenditure	\$113,996
Net Cost of Companion Animal Operations	\$98,591

#### **GIPA Activity**

Government Information (Public Access) and Regulation s. 125(1) and Clause 7 Sch. 2

A report on Government Information Public Access activity for the 2022/23 year is provided. Please refer to Attachment A5.

#### Public Interest Disclosures Annual Report

*Public Interest Disclosures Act 1994 s.31 (and Public Interest Disclosures Regulation cl.4)* A report on Public Interest Disclosures for the 2022/23 year is provided. Please refer to Attachment A6.

#### **Planning Agreements**

Environmental Planning and Assessment Act 1979 s.7.5(5)

Company	Effective	Purpose	Amount	Due Date	Paid
		Road Upgrades Contribution	\$1,000,000	One-off payment payable on date of the agreement.	Paid at commence- ment of agreement.
Cadia Holdings Pty Ltd	July 2013	Annual contribution – Community enhancements and / or Road Upgrades	\$64,502	Due within 28 days of 30 June. Subject to annual increase in accordance with All Groups CPI.	Paid 30/06/2023
		Annual contribution Community Benefit Fund	\$66,291		Paid 05/07/2022 06/12/2022
Flyers Creek Windfarm January 2014	Annual contribution – Road Maintenance	\$48,211	50% payable 1 July and 50% payable 5 January.	Paid 05/07/2022 06/12/2022	
Pty Ltd	Annual contribution – Project Related Council \$14,463 Administration and Observations	\$14,463		Paid 05/07/2022 06/12/2022	
		Public Purpose	\$1M	One-off payment payable within 30 days of CP satisfaction date	
LFB Resources NL	Within 30 days of CP satisfaction date outline in agreement	Public Purpose	\$212,222	p.a. payable before each anniversary of CP satisfaction date for the term of the agreement	Not yet effective
		Public Purpose		bital expended al capital cost of	

#### **Other Information**

#### State of the Environment

Council is required to produce State of Environment Reports every four years, in the year of the Council election therefore, the State of Environmental Report will be produced in 2024. Since 2007, the Councils of the Greater Central West Region of NSW have joined to produce Regional State of Environment Reports as part of Council reporting requirements. The Regional State of the Environment Report is the result of a collaborative relationship between the participating catchment Councils, including Blayney Shire Council, and the Central West Catchment Management Authority.

#### Information on implementation of the Disability Inclusion Action Plan

#### Disability Inclusion Act s.13(1)

Council has adopted the Blayney Shire Disability Inclusion Action Plan (DIAP) 2022-2026. The aim of the plan is to ensure that local services, facilities and programs provided by Councils are as inclusive as they can be.

The Blayney Shire Disability Inclusion Working Group conducted meetings during the year and monitors Council's progress on the Disability Inclusion Action Plan. A report to the elected body and community on outcomes from the plan occurs on a six-month basis and annually in the Annual Report.

Council implemented a number of initiatives to raise the profile of access issues within the Shire. A report on implementation of the Disability Inclusion Action Plan for the 2022/23 year is provided. Please refer to Attachment A8.

#### **Disclosure of Development Contributions and Development Levies**

*Environmental Planning and Assessment Regulation cl. 218A(1), (2) and (3)* Council is required to disclose how development contributions and development levies have been used or expended under each contribution plan.

	Contributions Received	Interest	Expended	Closing Balance
S7.11 Local Infrastructure Fund	\$521,280	\$52,501	\$73,300	\$1,532,493
S64 – Contributions Plan	\$266,280	\$45,461	\$0	\$1,308,483
Future Infrastructure Subsidy	\$106,698	\$13,202	\$0	\$319,514
TOTALS	\$894,258	\$111,164	\$73,300	\$3,160,490

#### Development contributions and development levies expended

Environmental Planning and Assessment Regulation cl.218A (2)(a),(b),(c),(d),(e),(f),(g)

Council is obligated to report projects for which developer contributions or levies have been used. The following provides an outlines activity during the 2022/23 period:

Project ID	IS: O58 - CX0141	PES: XXXX5160
Project Description	King George Oval Lights	Infrastructure Contributions Plan Renewal
Public Amenity/Public Service	Sporting Grounds	Governance
Contributions Expended	\$ 48,630	\$ 24,670
Percentage of Total Project	22%	100%
Value of Land & Material Public Benefit other than money or land	N/A	N/A
Complete	No	Yes

#### **Swimming Pool Inspections**

Swimming Pools Act (1992) s.22F(2) & Swimming Pools Regulation (2018) cl.23

Council is required to include in the annual report the number of inspections performed and the resultant number of certificates of compliance and certificates of non-compliance issued. Statistics for the 2022/23 year are as follows:

- -1 inspection conducted
- -0 compliance certificated were issued
- -0 Non-compliance certificate was issued

#### Development Servicing Plan for Sewerage Services

2016 Developer Charges Guidelines for Water Supply, Sewerage and Stormwater The Blayney Shire Council Development Servicing Plan for Sewerage Services (April 2020) was adopted on 9 June 2020.

The Guidelines require that where a utility elects to levy less than the calculated developer charges, then the resulting cross-subsidy from the existing customers in the typical residential bill must be calculated and disclosed in the relevant Development Servicing Plan, in the utility's Annual Report, annual Operational Plan and in communication materials for consultation with stakeholders.

As part of the adopted Development Servicing Plan for Sewerage Services developer charges were set below the calculated charges to help promote and facilitate development in the Blayney Shire. The resulting annual cross-subsidy of \$55 per service was levied from 1 July 2021 and in 2022/23 totalled \$106,698.

#### **Bush Fire Control**

NSW Rural Fire Service (NSW RFS), established by the Rural Fires Act 1997, (Canobolas Zone) are responsible for bush firefighting services and management in the Blayney Shire.

Blayney Shire Council provides for the housing of bush firefighting equipment including trucks, pumps etc. and operations are carried out by the NSW RFS. Financial contributions are made for the provision of equipment, RFS staff, planning and insurances. Financial contributions also go towards costs associated with retention of brigades within Council's area.

Council regularly undertakes hazard reduction works such as slashing/spraying of reserves, parks, roadside verges and other vacant Council land as resources permit.

Bush fire hazard complaints received by Council are directed to the Canobolas Zone Office, (under delegation) for investigation and for issuing of hazard reduction notices where required.

Council is a member of the Canobolas Zone Bush Fire Management Committee which coordinates bushfire management throughout the Blayney Shire, Orange City, Cowra Shire and Cabonne Shire Council areas.

Council is a member of the Canobolas Zone Liaison Committee responsible for advice and operational management of the Canobolas Zone Rural Fire Service.

During 2022/23 Council has facilitated works for construction of a new RFS facility in Blayney.

The annual contribution paid by Council in 2022/23 for this service was \$311,001.

# STATEMENT OF PRINCIPAL ACTIVITIES

**A1** 

## Future Direction 1 – Maintain and Improve Public Infrastructure and Services

Services Strategic	Actions	Status		
Objectives/Strategies				
1.1 Plan and develop integrated transport networks, providing choices that enable people and freight to move and travel, in a safe, accessible and efficient manner				
Sealed roads and	Maintain Transport infrastructure	Defect inspections and		
unsealed roads, bridges	in accordance with Road	repairs of pathways and		
and culverts will be	Hierarchy, Renewal and	roads prioritised in		
maintained in accordance	Maintenance Policy and the	accordance with		
with agreed service levels	Pathways in accordance with	policies.		
	Councils' Pathway Hierarchy,	Council has lobbied for		
Deliver the Blayney Shire	Standard and Maintenance	extension of the		
Roads Strategy	Policy.	Bathurst Bullet Train Service.		
	Develop and implement a Bridge	Bridge and Culvert		
Lobby and advocate for	and Culvert Renewal and	Renewal and		
the re-opening of the	Maintenance Policy.	Maintenance Policy to		
Blayney-Demondrille	Prioritise road rehabilitation and	commence in 2024.		
Railway Line	upgrade works in-line with the	Priority road		
Deliver the Active	Blayney Shire Roads Strategy.	rehabilitation and		
Movement Strategy	Blayney enne Reade enalogy.	upgrade works included		
priorities to provide safe	Deliver heavy patching, culvert	in the DP/OP.		
and accessible connecting	renewal, initial sealing, resealing			
pathway networks	and gravel resheeting programs			
	in accordance with budgetary	Scoped and in progress.		
	allocations.			
	Undertake reconstruction and	Scoping, design &		
Plan for future transport	rehabilitation on Forest Reefs and	construction in progress.		
and road infrastructure to	Hobbys Yards Roads in			
service future needs	accordance with budgetary			
	allocations.			
		Belubula River Walk		
	Undertake construction of Belubula River Walk Stages 3	stage 3 & 4 footpath completed. Roadworks		
	and 4, pathways in Trunkey	at Charles & Stillingfleet		
	Street, Newbridge, Coombing	to be constructed		
	Street, Carcoar, Elliott Street, and	shortly.		
	Glenorie Road, Millthorpe, and	Landscaping will be		
	pathways within the King George	completed late July,		
	Oval Pedestrian Project	early August.		
		KGO footpath and		
		Coombing Street		
		footpath completed.		

Strategic Objectives/Strategies	Actions	Status
		Millthorpe pathways are designed, construction scheduled and 75% complete. Newbridge footpath stage 1 has been completed. Further design and community consultation required for stage 2.
	Attendance at and involvement in advocacy activities.	GM and Mayor met with Transport for NSW and other stakeholder Councils regarding the Blayney-Demondrille Railway Line
	vice; medical centres, aged care	
the future needs of the	mergency service agencies provio community	ded in the Shire meet
Advocate to both NSW and Federal Government Ministers of Health, to ensure that Aged Care Services are maintained in Carcoar (Uralba) and Blayney (Lee Hostel), and the Blayney Health Services Clinical Services Plan is delivered	Attendance at and involvement in advocacy activities. Provide oversight of construction of new RFS Station Blayney and refurbishment of Blayney Fire and Rescue Station, facilitate meetings with zone commanders and local brigade captains	Council representation (Mayor) on Blayney Health Council. Advocacy on Aged Care as required. Construction of Blayney RFS station underway.
Provide support for emergency management in Blayney Shire in accordance with State Emergency and Rescue Management (SERM) Act	Chair the Local Emergency Management Committee. Participate in the development and implementation of the Blayney Shire Local Emergency Management Plan.	LEMC meetings run as per meeting schedule. Council participated in the community consultation sessions for the Blayney MPS
Advocate to NSW Police and Emergency Services agencies for appropriate service levels.	Attendance at and involvement in NSW Police Chifley District Command and other emergency services agencies meetings.	redevelopment.

Strategic Objectives/Strategies	Actions	Status	
1.3 The community is provided with access to quality lifelong education and			
training			
Advocate on behalf of the community to Government to support accessible quality local education	Attendance at and involvement in advocacy activities. Engage with Schools Infrastructure NSW.	Council advocated the NSW Government regarding the Millthorpe Public School redevelopment.	
Work with registered training organisations, key business and employment service agencies to support traineeships, trade apprenticeships and skills development	Appoint Council Delegate to the Skillset Board Work with training organisations as opportunities arise to achieve national recognised training outcomes	Councillor Pryse Jones has identified a desire to be Council's delegate on the Skillset Board. Council has been working with multiple training providers, schools and government organisations regarding the national skills shortage.	
1.4 Residents and business communication technologi	s have access to reliable utilities, es across the Shire	information, and	
Lobby the Federal Government for improved internet and mobile phone access to all our villages to facilitate growth	Support applications for funding for improved communications infrastructure, as required.	Council provided information to RDA Central West regarding known black spots for mobile phone coverage.	
Investigate and support emerging communication technologies that support our community	Utilise smart technology and expand Council smart hub systems.	Council continues to integrate opportunities for use of smart hub technology within its capital works program.	
Ensure appropriate utility services (electricity, gas, water) are available in the Blayney Shire	Attendance at and involvement in advocacy activities.	Council delegate appointed to Central Tablelands Water. Informal engagement with Essential Energy and Jemena as required.	

# Future Direction 2 – Build the Capacity and Capability of Local Governance and Finance

Strategic	Actions	Status		
Objectives/Strategies				
2.1 Council is recognised as a valuable partner with government and private business stakeholders				
Meaningful two-way communication and engagement between NSW and Federal Governments, regional organisations, business, industry, stakeholders and communities of interest	Attendance at and involvement in advocacy activities.	Council attended; LGNSW conference, Country Mayors, Mining & Energy Related Councils, Central NSW JO. Mayor and General Manager met with Hon. Paul Toole (Bathurst		
Provide for the efficient and effective administration of Council	Develop Implementation Plan to deliver recommendations from Financial Sustainability Review.	<ul><li>MP) and Deputy</li><li>Premier) during the period.</li><li>Council commenced the Special Rate Variation application process during the period.</li></ul>		
	Audit, Risk and Improvement Committee (ARIC) meetings held	ARIC meetings held in August, November, February and May with minutes tabled to next scheduled Council meeting.		
	Implementation of Strategic Internal Audit Plan Development of Service Plans and Service Review Framework Pursue partnerships and Grant funding opportunities to deliver projects identified in Asset Management Plans and Integrated Planning and	Reviews from Strategic Internal Audit Plan undertaken. Grant funding sought as reported to Council.		
Reporting documents.           2.2 Responsible management practices, delivery of services and renewal of assets across the Blayney Shire				
Identify and implement improvement opportunities to optimise Council's financial sustainability.	Implement Building and Other Structures Asset Management Plan	Revaluation of Buildings Asset Class commenced and required before completing an updated AMP.		

Strategic Objectives/Strategies	Actions	Status
Review Council's financial performance in the Long Term Financial Plan and report against Office of Local Government Financial Performance Ratios Significant Capital Projects are assessed and reviewed prior to lodgment and/or allocation of funding Council is an employer of choice Effective management of land under Council control	Finalise Financial Sustainability Review (FSR) Reporting to Audit Risk and Improvement Committee Annual Financial Statements finalised and audited All proposed projects are considered and assessed in accordance with Capital Projects Operating Guideline and / or Capital Expenditure Review Guideline Implement Workforce Management Plan strategies.	FSR completed and report tabled to Councillor Workshop and ARIC meeting. Financial Statements lodged with the OLG on 24/10/2022. Council adapted to national skills shortage and currently sits at 96% occupancy. Council continues to use initiatives identified in its workforce management plan in relation to its HR recruitment and retention strategies.
	Finalisation of Crown Lands Plans of Management Program	Crown Lands Plans of Management Program progressing with Parks, Ovals and Open Space documents assessed and edits updated. Awaiting further approval.
	Regular meetings with Crown Land	Meeting with Crown Lands held September, February and May.

Strategic Objectives/Strategies	Actions	Status			
	2.3 Town Associations, Village Committees and local organisations are capable, resilient, and involved in decision making about issues that impact their own community				
Facilitate constructive and timely communication between Council and the Town & Village Committees /Progress Associations	Engagement with town and village communities on priorities for allocation of VEP funding Community Financial Assistance	Council met with; Platform Arts Hub, Millthorpe, Lyndhurst and Newbridge village committees.			
Continue to support local community infrastructure projects via the Community Financial Assistance	Program funding rounds called biannually Community Financial Assistance Program funding allocated.	Community Financial Assistance Rounds promoted with Rounds 1 and 2 allocated.			
Program and Village Enhancement Plan (VEP) allocations Support the development	Attendance at and involvement in Orange360 activities.	Orange360 Council delegate appointed. Delegate and officer attendance to monthly meetings.			
and implementation of improvement projects for the local Halls, School of Arts and other community facilities	Increase social media presence and interaction with community	Ongoing social media posts as per schedule. Min of 4 per week and more as required. 263 new likes during period.			
Work proactively with community groups to support local events	Facilitation of Event Management Applications and support of event organisers	Applications received responded to and applicants assisted with navigating and satisfying requirements.			

Strategic Objectives/Strategies	Actions	Status
2.4 The community and	d ratepayers have confidence in an	d are engaged with
Blayney Shire Coun Deliver Councils	Review Community Engagement	Not commenced.
Community	Strategy	Not commenced.
Engagement Strategy	Strategy	
utilising various	Review Community Participation	Not commenced.
channels and methods	Plan	Not commenced.
to enhance community		Enhancement deferred
awareness and	Investigate Online Rates Tool	due to system limitations
participation in Council		and cost prohibitive
services and decision		pricing.
making		
	Increase e-newsletter distribution	Advertising of e-
Information is delivered	list.	newsletter resulted in 70
effectively and	Dremeta Online Dianning and	new subscribers.
efficiently	Promote Online Planning and	
Encourage sound	Customer Request platforms	DA lodgement advice provided on Council's
governance practice		website
and build the capacity		WODOLO
and capability of local	Seek training opportunities to build	No training made
leaders within	capacity and capability of local	available, sought and/or
community	leaders	identified at this stage.
organisations	<u> </u>	

# Future Direction 3 – Diversify and Grow the Blayney Shire Local and Visitor Economy

Strategic Objectives/Strategies	Actions	Status		
3.1 A viable and productive agricultural sector				
Support the growth of the Shire while preserving productive agricultural land and integrate sustainable industries into the future Ensure local planning instruments and strategies support the agricultural sector	Ensure Land Use conflict is minimised and/or mitigated where on or adjoining agricultural lands and operations. Manage the water supply bores in rural locations to provide a secure 'non-potable' supply of water to the Shire Participate in Central NSW Water	This assessment occurs with individual development applications and through the Planning Proposal process if agricultural lands are involved. Bores maintained within Council budget. Council staff attended the Central NSW Water		
Maintain the availability and quality of water for use in rural areas	Utilities Alliance	Utilities Alliance meeting.		
3.2 A responsible and prosperous mining industry that is engaged with the community, working towards the improvement of the Shire				
Engage and advocate on behalf of the community on the corporate and environmental responsibilities of the mining sector	Attend Community Consultative Committee (CCC) meetings	Meetings of the Cadia Valley CCC and McPhillamys Gold Project CCC were attended. Meetings of the Flyers Creek Wind Farm CCC were attended.		
	Attend Mining and Energy Related Councils meetings	MERC meetings attended.		
	Advocate to the NSW Government for continuation of the Resources for Regions funding program.	Ongoing. Issue raised with MERC, Central NSW JO and NSW Government.		

Strategic Objectives/Strategies	Actions	Status
Implement the Orange Region Destination Management Plan	Work with Orange 360 to support Orange Region Destination Marketing activities	Ongoing cooperation.
Work with, and support Orange360 and Central NSW Tourism	Review Blayney Visitor Information Centre (VIC) operations	Ongoing support provided and attendance at monthly VIC meetings.
Provide support to local businesses and event organisers	Allocate funding through the Tourism Development Program	5 applications approved during reporting period.
	Implement the Reconnecting Regional NSW Community Events Program	11 events held in 2022/23 under the Reconnecting Regional NSW Community Events Program
	for employment opportunities with i d housing residential growth	
Implement the Blayney Mainstreet and	Deliver High Pedestrian Activity Areas in Blayney and Millthorpe.	Under review by TfNSW
Millthorpe Village Centre Masterplans	Develop projects and identify funding opportunities for Blayney	Funding for detailed design obtained and will be progressed.
Facilitate the development of new residential housing in Blayney and Villages	Mainstreet and Millthorpe Village Centre Masterplan projects Work with stakeholders and	No opportunities identified.
Seek opportunities to build a vibrant local	partners to identify affordable housing opportunities	Multiple Planning enquires received and
retail and business sector	Support business opportunities	advice provided to businesses seeking to develop.
Regularly review and update, planning instruments, strategies and policies	Review Infrastructure Contributions Plan	Review of the Infrastructure Contributions Plan is complete and new 2022 Plan implemented.
	Commence Millthorpe Settlement Strategy Addendum	The Millthorpe Settlement Strategy Addendum not commenced and Council approval to be sought to defer project until 2023/2024 to align with proposed budgeting in the Delivery Program.

Strategic Objectives/Strategies	Actions	Status
	Commence a Planning Proposal to update the Blayney Local Environmental Plan 2012 in response to the Blayney Flood Study (Storm 2022)	A review of the Flood Study is occurring prior to proceeding further.

Future Direction 4 – Enhance recreational facilities and networks that support health and wellbeing of the community, sport, heritage and cultural interests

Strategic Objectives/Strategies	Actions	Status			
4.1 We are an inclusive, diverse and welcoming community					
Engage with young people to facilitate and progress activities within the Shire	Allocate funding through Youth Week Grants program	4 applications from community awarded for Youth Week.			
Implement the Disability Inclusion Action Plan Facilitate engagement of key stakeholders of the local community services	Six monthly and annual reporting on outcomes from Disability Inclusion Action Plan (DIAP)	DIAP adopted at March Council meeting. Progress report to November 2022 meeting.			
sector	Engagement of Disability Inclusion Working Group (DIWG)	DIWG meetings held in November and February.			
	Support Blayney Interagency meetings and networks	Council meeting facility on offer. No meeting held to date			
4.2 Provide facilities that s activities	4.2 Provide facilities that support increased participation in sport and fitness				
Sporting events are supported by Council, volunteers and state sporting bodies so that	Implement Councils' Parks and Recreation Asset Management Plan Deliver sports lighting at Stillingfleet	As provided for in capital works program.			
they are coordinated and well resourced	netball and King George Oval facilities, Blayney, and the Lyndhurst Recreation Ground tennis court	Lyndhurst tennis courts, Blayney netball courts &			
Implement Blayney Shire Sports and Recreation Masterplan to enhance	Deliver Redmond Oval, Millthorpe cricket nets upgrade.	Blayney KGO completed.			
and improve sporting facilities	Install new electronic scoreboard at King George Oval.	Completed – October 2022			
CentrePoint Sport and Leisure Centre is managed in a manner to maximise	Deliver carpark improvements at King George Oval, Blayney.	Completed – December 2022			
patronage and participation in fitness activities	Review the Blayney Shire Sport and Recreation Masterplan	Tender sought and contractor awarded. Proposed works to start October 2023.			

Strategic Objectives/Strategies	Actions	Status
	Coordinate User Group meetings for sporting facilities and major projects	Development of Blayney Showground Masterplan in progress. Initial discussion with User Group. KGO user group and Showground user group meetings undertaken.
	YMCA to ensure fitness programs and services maximise patronage and participation at CentrePoint	Ongoing reporting furnished. YMCA representatives attended briefing to Councillors in February.
4.3 Heritage and First Nati are protected	ons significant sites in the natural and	d built environment
Identify items of natural and built heritage in Blayney Shire Heritage Advisory services continue to be provided to owners of heritage items ensuring heritage is preserved whilst allowing development to occur	Ongoing engagement with Orange Local Aboriginal Lands Council	Ongoing engagement as required and specifically regarding cultural burnings at Cemeteries and totem poles at Belubula River Walk.
Ensure the Shire's 8 heritage listed cemeteries are maintained and protected	Facilitate and provide Heritage Architect Advisory service.	The Heritage Architect Advisory service continues with visits from Heritage Advisor monthly.
	Allocate funding through Local Heritage Assistance Program	Four applications approved.
	Finalisation of the Blayney Shire Cemeteries Vegetation Plan	Draft plan progressing.

Strategic Objectives/Strategies	Actions	Status						
4.4 The shire is a centre for cultural interest, arts, performance and entertainment								
Encourage the use of the Blayney Shire Community Centre as a facility for events	Number of events that utilise Blayney Shire Community Centre	Statistics for reporting period: Conferences 1 Meetings: External 157 Internal 106 Other functions 43 Unused days 156						
Provide effective and consumer friendly library services in the Blayney Shire	Music Scholarship program and maintain Council's support of Regional Music Programs Maintain and operate Blayney Library via Service Level Agreement (SLA) in place with Orange City Council	2 Music Scholarships awarded following auditions. Library Service delivered per SLA. Statistics for period: Loans: In-person 11,735 E-loans 5,671 Other: PC Bookings 485 WiFi 129 Events 17 Programs 99						
Maintain partnerships with local arts and cultural groups	Continued support of Arts OutWest, Platform Arts Hub and local museums	Arts OutWest membership renewed. Funding provided to Platform Arts Hub through the Village Enhancement Program						

# Future Direction 5 – Protect our Natural Environment

Strategic Objectives/Strategies	Actions	Status
5.1 Retain and enhance op	ben spaces; with a focus on regenerat	ion of native
vegetationOngoing liaison, supportand participation with LocalLand Services, Landcareand as a constituentCouncil Upper MacquarieCounty Council	Attendance at and involvement in advocacy activities.	Council delegates appointed to Upper Macquarie Council and meetings attended. Informal engagement with LLS and Landcare as required. Review of CWELC facility as emergency stock holding facility with LLS in progress.
partnerships with organisations responsible for natural resource management and feral pest control	Prepare concept plan for Presidents Walk Implement Native Tree Planting Program	No budget in current financial period. No tree planting occurred beyond minor replacements.
Review the Roadside Vegetation Management Plan to ensure high environmental value vegetation is protected, road safety outcomes maintained and any clearing is undertaken fallowing agrood principles	Develop a Parkland Tree Planting design, replacement and expansion program.	Street Tree policy adopted at February Council meeting. Native planting planned as part of Belubula River Walk project.
following agreed principles and guidelines	Detailed design for Beaufort Street Park	No budget in current financial period.
Support Council's native tree planting program and community engagement	Cemeteries Vegetation Management Plan	Cemeteries Operational Guideline currently under review.

Strategic Objectives/Strategies	Actions		Status				
5.2 The Belubula River, waterways and tributaries that flow into our regional water catchments and water supply sources are clean, healthy and biodiverse							
Prepare a shire wide onsite sewerage waste- water strategy	Finalise and implement Blayne Onsite Sewerage Management		Not yet commenced.				
Clean up waterways throughout the Shire including removal of willow trees, other noxious species, creating wildlife	Sewerage Strategic Business Plan (SBP)		Public Works NSW engaged for proposal on SBP delivery.				
habitat Stormwater Management Plans are prepared for Blayney, Millthorpe and Carcoar and projects	Stormwater Management Plan Blayney	for	In progress with Blayney Local Flood Study.				
scoped for funding Ensure provision of Sewerage Treatment and Recycled Water Treatment Plant is adequate for the growth of the Shire and promotes Residential Development	Progress Millthorpe Stormwater Management Plan study		Draft study in progress.				
5.3 We are on the path to a	achieving net zero emissions a	and ada	pting to climate				
change risks and oppor Facilitate new energy sources, sustainable development and farming practices within the Shire	Finalise Business Case and Capital Expenditure Review for Blayney Solar Farm		Finalise Business Case and CapitalProject rExpenditure Review for Blayney Solarundertaken		Project review undertaken. Ongoing.		
F	Lodge Development Application Blayney Solar Farm	n for	DA not lodged yet.				
Implement the Blayney Shire Renewable Energy Action Plan	Investigate behind the meter battery/solar solutions	Not yet progressed. Deferred to 2023/24.					
Continue to investigate and challenge emerging renewable energy sources	Develop Fleet strategy for electric/hybrid vehicle solutions	5	Council collaborating through CNSW Joint Organisation to identify opportunities for EV charging and development of a fleet strategy.				

Strategic Objectives/Strategies	Actions	Status					
5.4 Recycling and innovative diversion of waste will reduce the volume deposited in Council's Landfill							
Ensure Waste Management Services are delivered in a financially sustainable manner	Review Village Recycling Station Service	Consultant engaged and review underway.					
Develop and promote programs with NetWaste that increase recycling and reuse	Support Garage Sale Trail	Held in November 2022.					
Review services and introduction of a Green Bin in Waste Collection Services	Review Bulky Waste Collection Service	Consultant engaged and review underway.					
Investigate establishment of 'return and earn' opportunities within the Shire	Investigate voucher system for Blayney Waste Management Facility	Consultant engaged and review underway.					
	Review of Street Cleaning program	Not yet commenced.					

# AUDITED FINANCIAL REPORTS

**A2** 

ANNUAL FINANCIAL STATEMENTS for the year ended 30 June 2023



GENERAL PURPOSE FINANCIAL STATEMENTS for the year ended 30 June 2023



### **General Purpose Financial Statements**

for the year ended 30 June 2023

Contents	Page
Statement by Councillors and Management	3
Primary Financial Statements:	
Income Statement	4
Statement of Comprehensive Income	5
Statement of Financial Position	6
Statement of Changes in Equity	7
Statement of Cash Flows	8
Notes to the Financial Statements	9
Independent Auditor's Reports:	
On the Financial Statements (Sect 417 [2])	89
On the Financial Statements (Sect 417 [3])	92

#### **Overview**

Blayney Shire Council is constituted under the Local Government Act 1993 (NSW) and has its principal place of business at:

91 Adelaide Street Blayney NSW 2799

Council's guiding principles are detailed in Chapter 3 of the Local Government Act and includes:

- principles applying to the exercise of functions generally by council,
- · principles to be applied when making decisions,
- principles of community participation,
- principles of sound financial management, and
- principles for strategic planning relating to the development of an integrated planning and reporting framework.

A description of the nature of Council's operations and its principal activities are provided in Note B1-2.

Through the use of the internet, we have ensured that our reporting is timely, complete and available at minimum cost. All press releases, financial statements and other information are publicly available on our website: <u>www.blayney.nsw.gov.au</u>.

### General Purpose Financial Statements

for the year ended 30 June 2023

Statement by Councillors and Management

Statement by Councillors and Management made pursuant to Section 413 (2c) of the *Local Government Act 1993* (NSW)

### The attached general purpose financial statements have been prepared in accordance with:

- the Local Government Act 1993 and the regulations made thereunder,
- the Australian Accounting Standards and other pronouncements of the Australian Accounting Standards Board
- the Local Government Code of Accounting Practice and Financial Reporting.

### To the best of our knowledge and belief, these statements:

- · present fairly the Council's operating result and financial position for the year
- accord with Council's accounting and other records.

We are not aware of any matter that would render these statements false or misleading in any way.

Signed in accordance with a resolution of Council made on 29 August 2023.

Cr. S.J. Ferguson Mayor 29 August 2023

M.Dicker **General Manager** 29 August 2023

Iman

Cr. D. Somervaille Deputy Mayor 29 August 2023

T.Irlam Responsible Accounting Officer 29 August 2023

### **Income Statement**

for the year ended 30 June 2023

unaudited budget			Actual	Restated Actua
2023	\$ '000	Notes	2023	2022
	Income from continuing operations			
12,382	Rates and annual charges	B2-1	12,222	11,77
1,667	User charges and fees	B2-2	2,049	1,57
371	Other revenues	B2-3	316	48
4,255	Grants and contributions provided for operating purposes	B2-4	6,457	5,52
5,857	Grants and contributions provided for capital purposes	B2-4	10,443	9,78
189	Interest and investment income	B2-5	730	11
25	Other income	B2-6	544	19
78	Net gain from the disposal of assets	B4-1		5
24,824	Total income from continuing operations		32,761	29,50
	Expenses from continuing operations			
7,209	Employee benefits and on-costs	B3-1	6,970	7,16
4,657	Materials and services	B3-2	5,329	5,13
223	Borrowing costs	B3-3	273	14
6,774	Depreciation, amortisation and impairment of non-financial assets	B3-4	7,514	6,73
944	Other expenses	B3-5	847	68
	Net loss from the disposal of assets	B4-1	229	
19,807	Total expenses from continuing operations		21,162	19,87
			<u>21,162</u> 11,599	<u>    19,87</u> 9,63

(840)

Net operating result for the year before grants and contributions provided for capital purposes

**1,156** (151)

The above Income Statement should be read in conjunction with the accompanying notes.

### Statement of Comprehensive Income

for the year ended 30 June 2023

\$ '000	Notes	2023	Restated 2022
Net operating result for the year – from Income Statement		11,599	9,637
Other comprehensive income:			
Amounts which will not be reclassified subsequently to the operating result			
Gain (loss) on revaluation of infrastructure, property, plant and equipment	C1-7	34,023	33,221
Other comprehensive income – joint ventures and associates	D2-2	4,545	210
Total items which will not be reclassified subsequently to the operating			
result		38,568	33,431
Amounts which will be reclassified subsequently to the operating result when sp conditions are met	pecific		
Other movements		55	_
Total items which will be reclassified subsequently to the operating result when specific conditions are met	t –	55	-
Total other comprehensive income for the year		38,623	33,431
Total comprehensive income for the year attributable to Council		50,222	43,068

The above Statement of Comprehensive Income should be read in conjunction with the accompanying notes.

### Statement of Financial Position

as at 30 June 2023

			Restated	Restated
\$ '000	Notes	2023	2022	1 July 2021
ASSETS				
Current assets				
Cash and cash equivalents	C1-1	5,771	2,298	3,665
Investments	C1-2	23,500	17,500	16,500
Receivables	C1-4	1,026	1,267	587
Inventories	C1-5	1,350	1,377	1,528
Contract assets and contract cost assets	C1-6	3,755	2,345	550
Other	C1-11	73	128	63
Total current assets		35,475	24,915	22,893
Non-current assets				
Investments	C1-2	-	500	500
Receivables	C1-4	-	20	-
nfrastructure, property, plant and equipment (IPPE)	C1-7	379,271	338,320	297,964
ntangible assets	C1-8	62	54	83
Right of use assets	C2-1	42	21	40
nvestments accounted for using the equity method	D2-2,D2-3	35,050	30,108	29,835
Total non-current assets		414,425	369,023	328,422
Total assets		449,900	393,938	351,315
LIABILITIES				
Current liabilities				
Payables	C3-1	2,051	1,522	1,533
Contract liabilities	C3-2	5,212	3,198	3,369
ease liabilities	C2-1	10	19	20
Borrowings	C3-3	597	629	602
Employee benefit provisions	C3-4	2,165	2,330	2,356
Provisions	C3-5	70		
Fotal current liabilities		10,105	7,698	7,880
Non-current liabilities				
Payables	C3-1	1	2	2
Contract liabilities	C3-2	3,924	_	-
ease liabilities	C2-1	33	2	21
Borrowings	C3-3	5,376	5,972	6,601
Employee benefit provisions	C3-4	53	75	76
Provisions Fotal non-current liabilities	C3-5	<u> </u>	<u> </u>	952
Fotal liabilities		20,827	15,087	15,532
Net assets		429,073	378,851	335,783
EQUITY				
Accumulated surplus	C4-1	184,666	168,522	158,675
PPE revaluation reserve	C4-1	244,352	210,329	177,108
Other reserves	C4-1	55		
Council equity interest		429,073	378,851	335,783
Total equity		429,073	378,851	335,783
		· · · ·	· · · ·	

The above Statement of Financial Position should be read in conjunction with the accompanying notes.

### Statement of Changes in Equity

for the year ended 30 June 2023

			2023	3			2022	2	
			IPPE				IPPE		
		Accumulated	revaluation	Other	Total	Accumulated	revaluation	Other	Total
\$ '000	Notes	surplus	reserve	reserves	equity	surplus	reserve	reserves	equity
Opening balance at 1 July		168,522	210,329	-	378,851	157,485	177,108	_	334,593
Correction of prior period errors	G3-1	_	-	-	-	1,190	_	_	1,190
Restated opening balance		168,522	210,329	-	378,851	158,675	177,108	_	335,783
Net operating result for the year		11,599	_	_	11,599	9,853	_	_	9,853
Correction of prior period errors	G3-1	-	_	-	-	(216)	_	_	(216)
Restated net operating result for the period		11,599	-	_	11,599	9,637	_	_	9,637
Other comprehensive income									
Gain (loss) on revaluation of infrastructure, property, plant and									
equipment	C1-7	-	34,023	-	34,023	_	33,221	_	33,221
Joint ventures and associates	D2-2	4,545	-	-	4,545	210	_	_	210
Other reserves movements		-	-	55	55	_	_	_	-
Other comprehensive income		4,545	34,023	55	38,623	210	33,221	_	33,431
Total comprehensive income		16,144	34,023	55	50,222	9,847	33,221	_	43,068
Closing balance at 30 June		184,666	244,352	55	429,073	168,522	210,329	_	378,851

The above Statement of Changes in Equity should be read in conjunction with the accompanying notes.

### Statement of Cash Flows

for the year ended 30 June 2023

Original unaudited budget			Actual	Actual
2023	\$ '000	Notes	2023	2022
	Cash flows from operating activities			
40.007	Receipts:		40.070	44.004
12,387 1,652	Rates and annual charges User charges and fees		12,273 2,801	11,801 1,080
208	Interest received		385	96
10,063	Grants and contributions		21,070	12,489
-	Bonds, deposits and retentions received		93	
477	Other		2,084	2,332
	Payments:			
(7,209)	Payments to employees		(7,190)	(7,214)
(4,632)	Payments for materials and services		(6,787)	(6,708)
(226)	Borrowing costs		(224)	(251)
-	Bonds, deposits and retentions refunded		-	(74)
(944)	Other	G1-1	(719)	(380)
11,776	Net cash flows from operating activities	GI-I	23,786	13,171
	Cash flows from investing activities			
	Receipts:			
1,716	Sale of investments		_	_
-	Sale of real estate assets		45	_
776	Proceeds from sale of IPPE		467	904
-	Deferred debtors receipts		20	_
	Payments:			
-	Acquisition of term deposits		(5,500)	(1,000)
(11,513)	Payments for IPPE		(14,713)	(13,763)
-	Purchase of intangible assets Deferred debtors and advances made		(41)	(16)
				(40)
(9,021)	Net cash flows from investing activities		(19,722)	(13,915)
	Cash flows from financing activities			
	Payments:			
(629)	Repayment of borrowings		(628)	(602)
- -	Principal component of lease payments		<b>(18</b> )	(21)
	Other		55	
(629)	Net cash flows from financing activities		(591)	(623)
2,126	Net change in cash and cash equivalents		3,473	(1,367)
1,871	Cash and cash equivalents at beginning of year		2,298	3,665
3,997	Cash and cash equivalents at end of year	C1-1	5,771	2,298
13,545	plus: Investments on hand at end of year	C1-2	23,500	18,000
17,542	Total cash, cash equivalents and investments		29,271	20,298
				-,

The above Statement of Cash Flows should be read in conjunction with the accompanying notes.

### Contents for the notes to the Financial Statements for the year ended 30 June 2023

A About Council and these financial statements A1-1 Basis of preparation	<b>11</b> 11
B Financial Performance	13
B1 Functions or activities	13
B1-1 Functions or activities – income, expenses and assets	13
B1-2 Components of functions or activities	14
B2 Sources of income	15
B2-1 Rates and annual charges	15
B2-2 User charges and fees	16
B2-3 Other revenues	17
B2-4 Grants and contributions	18
B2-5 Interest and investment income	22
B2-6 Other income	22
B3 Costs of providing services	23
B3-1 Employee benefits and on-costs	23
B3-2 Materials and services	24
B3-3 Borrowing costs	25
B3-4 Depreciation, amortisation and impairment of non-financial assets	26
B3-5 Other expenses	27
B4 Gains or losses	28
B4-1 Gain or loss from the disposal, replacement and de-recognition of assets	28
B5 Performance against budget	29
B5-1 Material budget variations	29
C Financial position	31
C1 Assets we manage	31
C1-1 Cash and cash equivalents	31
C1-2 Financial investments	31
C1-3 Restricted and allocated cash, cash equivalents and investments	33
C1-4 Receivables	35
C1-5 Inventories	37
C1-6 Contract assets and Contract cost assets C1-7 Infrastructure, property, plant and equipment	38 39
C1-8 Intangible assets	43
-	44
C2 Leasing activities C2-1 Council as a lessee	44
C2-2 Council as a lessor	46
C3 Liabilities of Council	48
C3-1 Payables	<b>40</b> 48
C3-2 Contract Liabilities	48
C3-3 Borrowings	49
C3-4 Employee benefit provisions	51
C3-5 Provisions	52

### Contents for the notes to the Financial Statements for the year ended 30 June 2023

C4 Reserves	54
C4-1 Nature and purpose of reserves	54
D Council structure	55
D1 Results by fund	55
D1-1 Income Statement by fund	55
D1-2 Statement of Financial Position by fund	56
D2 Interests in other entities	57
D2-1 Interests in associates	57
E Risks and accounting uncertainties	60
E1-1 Risks relating to financial instruments held	60
E2-1 Fair value measurement	64
E3-1 Contingencies	74
F People and relationships	77
F1 Related party disclosures	77
F1-1 Key management personnel (KMP)	77
F1-2 Councillor and Mayoral fees and associated expenses	79
F2 Other relationships	79
F2-1 Audit fees	79
G Other matters	80
G1-1 Statement of Cash Flows information	80
G2-1 Commitments	81
G3 Changes from prior year statements	82
G3-1 Correction of errors	82
G4 Statement of developer contributions as at 30 June 2023	84
G4-1 Summary of developer contributions	84
G4-2 Developer contributions by plan	85
G4-3 Contributions not under plans	85
G4-4 S64 contributions	85
G5 Statement of performance measures	86
G5-1 Statement of performance measures – consolidated results	86
G5-2 Statement of performance measures by fund	87
H Additional Council disclosures (unaudited)	88
H1-1 Council information and contact details	88

### A About Council and these financial statements

### A1-1 Basis of preparation

These financial statements were authorised for issue by Council on 29 August 2023. Council has the power to amend and reissue these financial statements in cases where critical information is received from public submissions or where the OLG directs Council to amend the financial statements.

The principal accounting policies adopted in the preparation of these consolidated financial statements are set out below.

These policies have been consistently applied to all the years presented, unless otherwise stated.

These general purpose financial statements have been prepared in accordance with Australian Accounting Standards and Australian Accounting Interpretations, the *Local Government Act* 1993 (Act) and *Local Government (General) Regulation 2021* (Regulation), and the Local Government Code of Accounting Practice and Financial Reporting.

Council is a not for-profit entity.

The financial statements are presented in Australian dollars and are rounded to the nearest thousand dollars.

#### Historical cost convention

These financial statements have been prepared under the historical cost convention, as modified by the revaluation of certain infrastructure, property, plant and equipment and investment property.

#### Significant accounting estimates and judgements

The preparation of financial statements requires the use of certain critical accounting estimates. It also requires management to exercise its judgement in the process of applying the Council's accounting policies.

Estimates and judgements are continually evaluated and are based on historical experience and other factors, including expectations of future events that may have a financial impact on the Council and that are believed to be reasonable under the circumstances.

#### Critical accounting estimates and assumptions

Council makes estimates and assumptions concerning the future.

The resulting accounting estimates will, by definition, seldom equal the related actual results.

The estimates and assumptions that have a significant risk of causing a material adjustment to the carrying amounts of assets and liabilities within the next financial year include:

- i. estimated fair values of infrastructure, property, plant and equipment refer Note C1-7
- ii. estimated tip remediation provisions refer Note C3-5
- iii. employee benefit provisions refer Note C3-4.

### Significant judgements in applying the Council's accounting policies

i. Impairment of receivables - refer Note C1-4.

Council has made provision for some receivables but based on the effectiveness of Council's debt recovery actions to date and deemed it highly likely that these receivables will not be recoverable.

ii. Determination of whether performance obligations are sufficiently specific and whether the contract is within the scope of AASB 15 *Revenue from Contracts with Customers* and / or AASB 1058 *Income of Not-for-Profit Entities* – refer to Notes B2-2 – B2-4.

#### Monies and other assets received by Council

#### The Consolidated Fund

In accordance with the provisions of Section 409(1) of the Local Government Act 1993 (NSW), all money and property received by Council is held in the Council's Consolidated Fund unless it is required to be held in the Council's Trust Fund.

Cash and other assets of the following entities have been included as part of the Consolidated Fund:

General purpose operations

### A1-1 Basis of preparation (continued)

#### Sewerage service

#### The Trust Fund

In accordance with the provisions of Section 411 of the *Local Government Act 1993 (NSW)* (as amended), a separate and distinct Trust Fund is maintained to account for all money and property received by the Council in trust which must be applied only for the purposes of, or in accordance with, the trusts relating to those monies.

Trust monies and property subject to Council's control have been included in these reports.

Trust monies and property held by Council but not subject to the control of Council have been excluded.

#### Goods and Services Tax (GST)

Revenues, expenses and assets are recognised net of the amount of associated GST, unless the GST incurred is not recoverable from the taxation authority. In this case it is recognised as part of the cost of acquisition of the asset or as part of the expense.

Receivables and payables are stated inclusive of the amount of GST receivable or payable. The net amount of GST recoverable from, or payable to, the taxation authority is included with other receivables or payables in the Statement of Financial Position.

Cash flows are presented on a gross basis. The GST components of cash flows arising from investing or financing activities that are recoverable from, or payable to, the taxation authority, are presented as operating cash flows.

#### **Volunteer services**

Council engages the use of volunteers through the Blayney Shire Arts & Craft Inc. in its Visitor Information Centre which is manned during business hours of the adjoining coffee shop. It is located next door to Council which provides much of the same information available as well as at various other locations throughout the Blayney Shire. Information about Council's services and upcoming events are available on both Facebook and Council's website and therefore Council would be unlikely to employ the services if they were not provided by volunteers.

Council also participates in tree planting with schools and community groups on an ad hoc basis.

#### New accounting standards and interpretations issued but not yet effective

#### New accounting standards and interpretations issued but not yet effective

Certain new accounting standards and interpretations (ie. pronouncements) have been published by the Australian Accounting Standards Board that are not mandatory for the 30 June 2023 reporting period.

Council has elected not to apply any of these pronouncements in these financial statements before their operative dates.

As at the date of authorisation of these financial statements Council does not consider that any of these new (and still to be applied) standards and interpretations are likely to have a material impact on the Council's future financial statements, financial position, financial performance or cash flows.

#### New accounting standards adopted during the year

The following new standards are effective for the first time at 30 June 2023:

- AASB 2022-3 Amendments to Australian Accounting Standards Illustrative Examples for Not-for-Profit Entities accompanying AASB 15
- AASB 2020-3 Amendments to Australian Accounting Standards Annual Improvements 2018 2020 and Other Amendments

Further information on the newly adopted standards which had a material impact on Council's reported financial position, financial performance and/or associated financial statement disclosures can be found at G4-1.

### B Financial Performance

### B1 Functions or activities

### B1-1 Functions or activities – income, expenses and assets

Income, expenses and assets have been directly attributed to the following functions or activities. Details of those functions or activities are provided in Note B1-2.

	Incom	е	Expens	es	Operating	result	Grants and con	tributions	Carrying amou	nt of assets
	2023	2022	2023	2022	2023	2022	2023	2022	2023	2022
\$ '000				Restated		Restated				Restated
Functions or activities										
1. Public Infrastructure and Services	14,312	12,073	10,350	10,575	3,962	1,498	11,844	9,877	374,714	329,475
2. Local Governance and Finance	13,652	12,482	3,153	3,075	10,499	9,407	2,983	2,735	48,435	34,715
3. The Local and Visitor Economy	818	172	848	424	(30)	(252)	229	15	862	607
4. Community, Sport, Heritage and Culture	1,870	2,739	3,889	3,347	(2,019)	(608)	1,784	2,678	23,894	26,265
5. The Natural Environment	2,109	2,043	2,922	2,451	(813)	(408)	60	8	1,995	2,876
Total functions and activities	32,761	29,509	21,162	19,872	11,599	9,637	16,900	15,313	449,900	393,938

### B1-2 Components of functions or activities

#### Details relating to the Council's functions or activities as reported in B1-1 are as follows: 1. Maintain and Improve Public Infrastructure and Services

Public infrastructure and services are the bones that support a community. Council Functions included are Engineering Services, Plant Operations, Local, Regional and State Roads, Bridges, Footpaths, Sewerage Operations, Stormwater Drainage, Public Cemeteries and Public Conveniences.

#### 2. Build the Capacity and Capability of Local Governance and Finance

To achieve our preferred future we will all need to work together. Council functions included are Governance, Corporate Services, Public Order & Safety, Health and Food Control, Public Halls and Community Centres, Real Estate and General Purpose Revenues.

#### 3. Promote Blayney Shire to grow the Local and Visitor Economy

Ensuring that industry, agriculture and mining exist in harmony working together and collaborating for regional economic growth of the region. Council functions included are Tourism, Industrial and Economic Development and Private Works.

#### 4. Enhance facilities and networks that supports Community Sport, Heritage and Culture

Preserving our history while being productive and innovative we will enhance and develop our sporting and recreational assets so that the facilities are modern and have regional standing. Council functions included are Public Libraries, Swimming Pool and Leisure Centre, Sporting Grounds, Parks and Showgrounds, Rural Fire Services, Youth, Family and Aged and Disabled Services.

#### 5. Protect our Natural Environment

Encourage sustainable land use practices and protect the biodiversity and health of our waterways. Council Functions include Environmental Services, Noxious Plant Management, Domestic and Other Waste Management, Street Cleaning, Town Planning and Building Control.

### B2 Sources of income

### B2-1 Rates and annual charges

\$ '000	2023	2022
Ordinary rates		
Residential	2,134	2,048
Farmland	2,310	2,267
Mining	2,991	2,902
Business	400	373
Less: pensioner rebates (mandatory)	(82)	(86)
Rates levied to ratepayers	7,753	7,504
Pensioner rate subsidies received	45	48
Total ordinary rates	7,798	7,552
Special rates		
Mining special rate	1,728	1,687
Rates levied to ratepayers	1,728	1,687
Total special rates	1,728	1,687
Annual charges (pursuant to s496, 496A, 496B, 501 & 611)		
Domestic waste management services	977	939
Sewerage services	1,425	1,340
Waste management services (non-domestic)	322	288
Less: pensioner rebates (mandatory)	(62)	(65)
Annual charges levied	2,662	2,502
Pensioner annual charges subsidies received:		
– Sewerage	13	14
<ul> <li>Domestic waste management</li> </ul>	21	22
Total annual charges	2,696	2,538
Total rates and annual charges	12,222	11,777

Council has used 2020 year valuations provided by the NSW Valuer General in calculating its rates.

#### Accounting policy

Rates and annual charges are recognised as revenue at the beginning of the rating period to which they relate. Prepaid rates are recognised as a financial liability until the beginning of the rating period.

Pensioner rebates relate to reductions in rates and certain annual charges for eligible pensioners' place of residence in the local government council area that are not subsidised by the NSW Government.

Pensioner rate subsidies are received from the NSW Government to provide a contribution towards the pensioner rebates and are recognised within the underlying revenue item based on their substance.

### B2-2 User charges and fees

\$ '000	Timing	2023	2022
Specific user charges (per s502 - specific 'actual use' charges)			
Sewerage services	2	198	217
Total specific user charges		198	217
Other user charges and fees			
(i) Fees and charges – statutory and regulatory functions (per s608)			
Building regulation	2	358	481
Private works – section 67	2	573	114
Section 10.7 certificates (EP&A Act)	2	19	21
Section 603 certificates	2	19	20
Other	2	12	13
Total fees and charges – statutory/regulatory		981	649
(ii) Fees and charges – other (incl. general user charges (per s608))			
Cemeteries	2	108	91
Room/facility hire	2	75	56
Leaseback fees – Council vehicles	2	89	87
Quarry revenues	2	308	313
Waste disposal tipping fees	2	268	153
Other	2	22	13
Total fees and charges – other		870	713
Total other user charges and fees		1,851	1,362
Total user charges and fees		2,049	1,579
Timing of revenue recognition for user charges and fees			
User charges and fees recognised over time (1)		_	_
User charges and fees recognised at a point in time (2)		2,049	1,579
Total user charges and fees		2,049	1,579
		2,070	1,070

### Accounting policy

Revenue arising from user charges and fees is recognised when or as the performance obligation is completed and the customer receives the benefit of the goods / services being provided.

The performance obligation relates to the specific services which are provided to the customers and generally the payment terms are within 30 days of the provision of the service.

Licences granted by Council are all either short-term or low value and all revenue from licences is recognised at the time that the licence is granted rather than the term of the licence.

### B2-3 Other revenues

\$ '000	Timing	2023	2022
Legal fees recovery – other	2	26	24
Diesel rebate	2	65	75
Insurance claims recoveries	2	20	90
Recycling income (non-domestic)	2	103	143
Sale of land for overdue rates	2	_	8
Energy Savings Certificates	2	_	79
Insurance rebates	2	22	22
Other	2	80	39
Total other revenue		316	480
Timing of revenue recognition for other revenue			
Other revenue recognised over time (1)		_	_
Other revenue recognised at a point in time (2)		316	480
Total other revenue		316	480

#### Accounting policy for other revenue

Where the revenue is earned the provision of specified goods / services under an enforceable contract, revenue is recognised when or as the the obligations are satisfied.

Statutory fees and fines are recognised as revenue when the service has been provided, the payment is received or when the penalty has been applied, whichever occurs first.

Other revenue is recorded when the payment is due, the value of the payment is notified, or the payment is received, whichever occurs first.

### B2-4 Grants and contributions

\$ '000	Timing	Operating 2023	Operating 2022	Capital 2023	Capital 2022
General purpose grants and non-developer					
contributions (untied)					
Current year allocation					
Financial assistance	2	872	1,537	-	-
Payment in advance - future year allocation					
Financial assistance	2	3,461	2,364	_	-
Amount recognised as income during current year		4,333	3,901	_	_
Special purpose grants and non-developer contributions (tied)					
Cash contributions					
Bushfire and emergency services	0	170	68	356	188
Environmental programs	2	170	58	350	100
Local Roads & Community Infrastructure	1	235	321	_	_
Library	2 2	80	78	_	36
Recreation and culture	2	-	-	346	2,441
Transport (other roads and bridges funding)	1	452	47	7,733	5,424
Transport (roads to recovery)	2	537	537	-	- 0,72
Transport for NSW contributions (regional roads, block	2		001		
grant)	2	346	340	_	_
Tourism	1	192	_	-	_
Stronger Country Communities	1	-	_	687	443
Other specific grants	2	112	175	55	45
Total special purpose grants and					
non-developer contributions – cash		2,124	1,624	9,177	8,577
Non-cash contributions					
Bushfire services	2	-	-	344	-
Drainage	2	-	_	-	158
Recreation and culture	2	-	_	29	1
Roads and bridges	2	-	_	-	464
Sewerage (excl. section 64 contributions)	2			_	242
Total other contributions – non-cash				373	865
Total special purpose grants and					
non-developer contributions (tied)		2,124	1,624	9,550	9,442
Total grants and non-developer					
contributions		6,457	5,525	9,550	9,442
Comprising:					
– Commonwealth funding		5,106	4,760	520	837
– State funding		1,178	732	8,935	7,647
– Other funding		173	33	95	958
		6,457	5,525	9,550	9,442

### B2-4 Grants and contributions (continued)

### **Developer contributions**

\$ '000	Notes	Timing	Operating 2023	Operating 2022	Capital 2023	Capital 2022
\$ 000	Notes	Timing	2023	2022	2023	2022
Developer contributions:	G4					
(s7.4 & s7.11 - EP&A Act, s64 of the LGA):						
Cash contributions						
s7.11 – contributions towards						
amenities/services		2	-	_	521	154
s64 – sewerage service contributions		2	-	_	266	92
Sewerage Services - Future Infrastructure						
Subsidy		2			106	100
Total developer contributions – cash					893	346
Total developer contributions					893	346
Total contributions					893	346
Total grants and contributions			6,457	5,525	10,443	9,788
Timing of revenue recognition for grants an contributions	a					
Recognised over time (1)			1,112	936	9,111	8,484
Recognised at a point in time (2)			5,345	4,589	1,332	1,304
Total grants and contributions			6,457	5,525	10,443	9,788

### B2-4 Grants and contributions (continued)

### Unspent grants and contributions

Certain grants and contributions are obtained by Council on the condition they be spent in a specified manner or in a future period but which are not yet spent in accordance with those conditions are as follows:

\$ '000	Operating 2023	Operating 2022	Capital 2023	Capital 2022
Unspent grants and contributions				
Unspent funds at 1 July	729	266	2,469	3,103
Add: Funds recognised as revenue in the reporting year but not yet spent in accordance with the conditions	125	200	2,403	5,105
Add: Funds received and not recognised as revenue in the current year	-	-	7.045	-
Less: Funds recognised as revenue in previous years that have been spent during the	593	729	7,645	2,118
reporting year Less: Funds received in prior year but revenue recognised and funds spent in current	-	-	-	_
year	(269)	(266)	(2,031)	(2,752)
Unspent grants at 30 June	1,053	729	8,083	2,469
Government's Local Roads and Community Infrastructure Program Phase 3 and the State Government's Resources for Regions Rounds 8 and 9, Stronger Country Communities Round 5, Fixing Local Roads 4, Fixing Country Bridges, Regional & Local Roads Repair Program and Local Government Flood Recovery Program.				
Contributions				
<ul><li>Unspent funds at 1 July</li><li>Add: contributions recognised as revenue in the reporting year but not yet spent in</li></ul>	-	_	2,228	1,863
Add: contributions received and not recognised as revenue in the current	-	-	1,005	365
<ul> <li>year</li> <li>Add: contributions recognised as income in the current period obtained in respect of a future rating identified by Council for the purpose of establishing a rate</li> </ul>	-	_	-	_
Less: contributions recognised as revenue in previous years that have been spent				
during the reporting year	-		(73)	
Unspent contributions at 30 June			3,160	2,228

Unexpended contributions as at 30 June 2023 include contributions levied under s7.11 Developer Contributions, s64 Contributions, and Sewerage Services Future Infrastructure Subsidy.

### B2-4 Grants and contributions (continued)

#### **Accounting policy**

#### Grants and contributions - enforceable agreement with sufficiently specific performance obligations

Grants and contribution revenue from an agreement which is enforceable and contains sufficiently specific performance obligations is recognised as or when control of each performance obligations is transferred.

As at 30 June 2023 Council did not have any grant funding within the scope of AASB 15.

#### **Capital grants**

Capital grants received by Council under an enforceable contract for the acquisition or construction of infrastructure, property, plant and equipment to identified specifications which will be under Council's control on completion are recognised as revenue as and when the obligation to construct or purchase is completed.

For construction projects, this is generally as the construction progresses in accordance with costs incurred since this is deemed to be the most appropriate measure of the completeness of the construction project.

For acquisitions of assets, the revenue is recognised when the asset is acquired and controlled by the Council.

#### **Developer contributions**

Council has obligations to provide facilities from contribution revenues levied on developers under the provisions of sections 7.4, 7.11 and 7.12 of the *Environmental Planning and Assessment Act* 1979 (EP&A Act).

While Council generally incorporates these amounts as part of a Development Consents Order, such developer contributions are only recognised as income upon receipt by Council, due to the possibility that individual development consents may not be acted upon by the applicant and, accordingly, would not be payable to Council.

Developer contributions may only be expended for the purposes for which the contributions were required, but Council may apply contributions according to the priorities established in work schedules for the contribution plan.

#### Other grants and contributions

Assets, including cash, received from other grants and contributions are recognised at fair value when the asset is received. Council considers whether there are any related liability or equity items associated with the asset which are recognised in accordance with the relevant accounting standard.

Once the assets and liabilities have been recognised then income is recognised for any remaining asset value at the time that the asset is received.

### B2-5 Interest and investment income

\$ '000	2023	2022
Interest on financial assets measured at amortised cost		
<ul> <li>Overdue rates and annual charges (incl. special purpose rates)</li> </ul>	9	8
<ul> <li>Cash and investments</li> </ul>	721	102
Total interest and investment income (losses)	730	110

Accounting policy Interest income is recognised using the effective interest rate at the date that interest is earned.

### B2-6 Other income

\$ '000	Notes	2023	2022
Rental income			
Rental income		147	133
Total rental income	C2-2	147	133
Net share of interests in joint ventures and associates using the equit Associates Total net share of interests in joint ventures and associates	y method	397	63
using the equity method	D2	397	63
Total other income		544	196

### B3 Costs of providing services

### B3-1 Employee benefits and on-costs

\$ '000	2023	2022
Salaries and wages	5,552	5,717
Employee leave entitlements (ELE)	967	1,031
ELE on-costs	2	(2)
Superannuation	694	699
Workers' compensation insurance	174	143
Fringe benefit tax (FBT)	93	84
Training costs (other than salaries and wages)	80	120
Protective clothing	30	25
Other	47	43
Total employee costs	7,639	7,860
Less: capitalised costs	(669)	(693)
Total employee costs expensed	6,970	7,167

#### **Accounting policy**

Employee benefit expenses are recorded when the service has been provided by the employee.

All employees of the Council are entitled to benefits on retirement, disability or death. Council contributes to various defined benefit plans and defined contribution plans on behalf of its employees.

Contributions to defined contribution plans are recognised as an expense as they become payable. Prepaid contributions are recognised as an asset to the extent that a cash refund or a reduction in the future payments is available.

Council participates in a defined benefit plan under the Local Government Superannuation Scheme Active Super, however sufficient information to account for the plan as a defined benefit is not available and therefore Council accounts for its obligations to defined benefit plans on the same basis as its obligations to defined contribution plans, i.e. as an expense when it becomes payable – refer to Note E3-1 for more information.

### B3-2 Materials and services

\$ '000	Notes	2023	2022
Raw materials and consumables		2,640	2,656
Contractor costs		190	167
Audit Fees	F2-1	89	83
Previously other expenses:			
Councillor and Mayoral fees and associated expenses	F1-2	163	128
Advertising		58	57
Bank charges		26	24
Cleaning		4	4
Electricity and heating		395	321
Insurance		508	454
Postage		14	13
Printing and stationery		33	31
Street lighting		82	457
Subscriptions and publications		482	343
Telephone and communications		64	54
Valuation fees		34	32
Water charges		124	94
Other expenses		281	177
Legal expenses:			
<ul> <li>Legal expenses: planning and development</li> </ul>		93	8
<ul> <li>Legal expenses: debt recovery</li> </ul>		23	22
– Legal expenses: other		26	10
Total materials and services		5,329	5,135
Total materials and services		5,329	5,135

Accounting policy Expenses are recorded on an accruals basis as the Council receives the goods or services.

### B3-3 Borrowing costs

\$ '000	Notes	2023	2022
(i) Interest bearing liability costs			
Interest on leases		2	_
Interest on loans		220	247
Total interest bearing liability costs		222	247
Total interest bearing liability costs expensed		222	247
(ii) Other borrowing costs			
Discount adjustments relating to movements in provisions (other than ELE)			
- Remediation liabilities	C3-5	51	(100)
Total other borrowing costs		51	(100)
Total borrowing costs expensed		273	147

Accounting policy Borrowing costs incurred for the construction of any qualifying asset are capitalised during the period of time that is required to complete and prepare the asset for its intended use or sale. Other borrowing costs are expensed as incurred.

### B3-4 Depreciation, amortisation and impairment of non-financial assets

\$ '000	Notes	2023	2022 Restated
Depreciation and amortisation			
Plant and equipment		4 070	4 007
Office equipment		1,272 116	1,297
Furniture and fittings		20	103 16
Land improvements (depreciable)			
Infrastructure:	C1-7	151	133
	01-1	47	10
- Buildings - non-specialised		47	49
– Buildings – specialised		592	545
- Roads		3,531	3,113
- Bridges		354	313
- Footpaths		144	121
– Stormwater drainage		200	174
<ul> <li>Sewerage network</li> </ul>		669	511
– Swimming pools		95	94
<ul> <li>Other open space/recreational assets</li> </ul>		168	147
Reinstatement, rehabilitation and restoration assets:			
– Tip assets	C3-5,C1-7	14	14
– Quarry assets	C3-5,C1-7	86	39
<ul> <li>Other remediation assets</li> </ul>	C3-5,C1-7	3	4
Intangible assets	C1-8	33	45
Right of use assets	C2-1	19	20
Total gross depreciation and amortisation costs		7,514	6,738
Total depreciation and amortisation costs		7,514	6,738
Total depreciation, amortisation and impairment for			
non-financial assets		7,514	6,738

### **Accounting policy**

#### Depreciation and amortisation

Depreciation and amortisation are calculated using the straight line method to allocate their cost, net of their residual values, over their estimated useful lives.

#### Impairment of non-financial assets

Council assets held at fair value that are not held primarily for their ability to generate net cash flow, and that are deemed to be specialised, are not tested for impairment since these assets are assessed on an annual basis to ensure that the carrying amount is not materially different from fair value and therefore an impairment loss would be captured during this assessment.

Intangible assets not yet available for use, are tested annually for impairment, or more frequently if events or changes in circumstances indicate that they might be impaired.

Other non-financial assets that do not meet the criteria above are tested for impairment whenever events or changes in circumstances indicate that the carrying amount may not be recoverable. An impairment loss is recognised for the amount by which the asset's carrying amount exceeds its recoverable amount. The recoverable amount is the higher of an asset's fair value less costs to sell and value in use.

For the purposes of assessing impairment, assets are grouped at the lowest levels for which there are separately identifiable cash inflows that are largely independent of the cash inflows from other assets or groups of assets (cash-generating units).

Impairment losses for revalued assets are firstly offset against the amount in the revaluation surplus for the class of asset, with only the excess to be recognised in the Income Statement.

### B3-5 Other expenses

\$ '000	Notes	2023	2022
Impairment of receivables			
Other		-	(116)
Total impairment of receivables	C1-4	-	(116)
Other			
Contributions/levies to other levels of government			
<ul> <li>Emergency services levy (includes FRNSW &amp; SES)</li> </ul>		45	33
– NSW RFS Levy		311	303
Donations, contributions and assistance to other organisations (Section 356)		208	207
<ul> <li>Contibutions to Central West Libraries</li> </ul>		185	162
<ul> <li>Contribution to Upper Macquarie County Council</li> </ul>		98	96
Total other		847	801
Total other expenses		847	685

Accounting policy Other expenses are recorded on an accruals basis when Council has an obligation for the expenses.

Impairment expenses are recognised when identified.

#### **B4** Gains or losses

#### Gain or loss from the disposal, replacement and de-recognition of assets B4-1

\$ '000	Notes	2023	2022
Infrastructure, property, plant and equipment	C1-7		
Proceeds from disposal		467	904
Less: carrying amount of assets sold/written off		(696)	(850)
Gain (or loss) on disposal		(229)	54
Gain (or loss) on disposal of real estate assets held for sale	C1-5		
Proceeds from disposal		45	_
Less: carrying amount of assets sold/written off		(45)	
Gain (or loss) on disposal			
Net gain (or loss) from disposal of assets		(229)	54

Accounting policy Gains and losses on disposals are determined by comparing proceeds with carrying amount. The gain or loss on sale of an asset is determined when control of the asset has irrevocably passed to the buyer and the asset is de-recognised.

### B5 Performance against budget

### B5-1 Material budget variations

Council's original budget was adopted by the Council on 27 June 2022 and is not required to be audited. The original projections on which the budget was based have been affected by a number of factors. These include state and federal government decisions, including new grant programs, changing economic activity, environmental factors, and by decisions made by Council.

While these General Purpose Financial Statements include the original budget adopted by Council, the Act requires Council to review its financial budget on a quarterly basis, so it is able to manage the variation between actuals and budget that invariably occur during the year.

**Material variations of more than 10%** between original budget and actual results or where the variance is considered material by nature are explained below.

Variation Key: F = Favourable budget variation, U = Unfavourable budget variation.

\$ '000	2023 Budget	2023 Actual	202 Varia		
Revenues					
<b>User charges and fees</b> Additional private works income associated with works u	<b>1,667</b> undertaken around	<b>2,049</b> I Cadia and the F	382 Iyers Creek wind	<b>23%</b> d farm.	F
<b>Other revenues</b> Additional revenues associated with compensation resu	<b>371</b> Iting from storm da	<b>316</b> amage and vand	<b>(55)</b> alism.	(15)%	U
<b>Operating grants and contributions</b> Council received advanced payment of 100% of the 202 operating grants received in 2022/23. In addition Counc communities post Covid lockdowns.					
<b>Capital grants and contributions</b> Council received an additional round of funding from Re majority of works are programmed for 2023-24 and 2024 Additionally due to extensive storm damage across the and Local Roads Repair program, NSW Local Governm for declared natural disasters.	4-25 Council comp state, Council rece	pleted preliminary eived an allocatio	/ works on some n for works unde	programs. er the Regior	nal
Interest and investment revenue Interest and investment returns were significantly higher 2022/23 following repeated increases to the RBA cash r advance payment of a number of grant funded programs	rate compounded l	by higher than ar	ticipated cash le		F
<b>Net gains from disposal of assets</b> Budgeted write off on disposal of infrastructure related a after delays in commencement of scheduled renewal wo Blayney RFS shed with anticipated sale proceeds credit anticipated profit on sale of plant and equipment (mainly	orks. Additionally, ted to the RFS. To	Council sustaine	d a write off on d	isposal of the	е
Other income	25	544	519	2,076%	F

Share on interest in Council's Joint Ventures - Central Tablelands Water and Upper Macquarie County Council was significantly higher than forecast.

# B5-1 Material budget variations (continued)

\$ '000	2023 Budget		2023 Variance		
Expenses					
<b>Borrowing costs</b> Remeasurement adjustment due to a change in the discount provision for remediation and restoration liabilities.	223 trate used in	273 the measureme	<b>(50)</b> nt of long term	(22)%	U
<b>Other expenses</b> Budgeted donations, contributions and assistance to other o	<b>944</b> rganisations	<b>847</b> (Section 356) we	<b>97</b> ere less than forec	<b>10%</b> ast.	F
<b>Net losses from disposal of assets</b> Budgeted write off on disposal of infrastructure related asset delays in commencement of scheduled renewal works. Addi RFS shed with anticipated sale proceeds credited to the RFS	tionally, Cour				
Statement of cash flows					
Cash flows from operating activities Significant increase in grants and contributions recognised.	11,776	23,786	12,010	102%	F
<b>Cash flows from investing activities</b> Council received a significant amount of capital grants in adv					U

funding deeds. Due to Council's extensive capital works program over the past couple of years, projects are not scheduled for completion until 2023/24 - 2024/25 which has contributed to significantly higher cash holdings than forecast.

# C Financial position

# C1 Assets we manage

### C1-1 Cash and cash equivalents

\$ '000	2023	2022
Cash assets		
Cash on hand and at bank	5,771	1,798
Cash equivalent assets		
<ul> <li>Short-term deposits</li> </ul>		500
Total cash and cash equivalents	5,771	2,298
Reconciliation of cash and cash equivalents		
Total cash and cash equivalents per Statement of Financial Position	5,771	2,298
Balance as per the Statement of Cash Flows	5,771	2,298

### **Accounting policy**

For Statement of Cash Flow presentation purposes, cash and cash equivalents include: cash on hand; deposits held at call with financial institutions; other short-term, highly liquid investments with original maturities of three months or less that are readily convertible to known amounts of cash and which are subject to an insignificant risk of changes in value; and bank overdrafts. Bank overdrafts are shown within borrowings in current liabilities on the Statement of Financial Position.

## C1-2 Financial investments

\$ '000	2023 Current	2023 Non-current	2022 Current	2022 Non-current
1	Current	Non-current	Current	Non-current
Debt securities at amortised cost				
Long term deposits	23,500	_	17,500	500
Total	23,500	_	17,500	500
Total financial investments	23,500		17,500	500
Total cash assets, cash equivalents and				
investments	29,271		19,798	500

### **Accounting policy**

Financial instruments are recognised initially on the date that the Council becomes party to the contractual provisions of the instrument.

On initial recognition, all financial instruments are measured at fair value plus transaction costs (except for instruments measured at fair value through profit or loss where transaction costs are expensed as incurred).

#### Financial assets

All recognised financial assets are subsequently measured in their entirety at either amortised cost or fair value, depending on the classification of the financial assets.

### Classification

On initial recognition, Council classifies its financial assets into the following categories - those measured at:

- amortised cost
- fair value through profit and loss (FVTPL)
- fair value through other comprehensive income equity instrument (FVOCI-equity)

Financial assets are not reclassified subsequent to their initial recognition.

# C1-2 Financial investments (continued)

#### **Amortised cost**

Council's financial assets measured at amortised cost comprise trade and other receivables, term deposits and cash and cash equivalents in the Statement of Financial Position. Term deposits with an initial term of more than 3 months are classified as investments rather than cash and cash equivalents.

Subsequent to initial recognition, these assets are carried at amortised cost using the effective interest rate method less provision for impairment.

Interest income, impairment and gains or loss on de-recognition are recognised in profit or loss.

#### Fair value through other comprehensive income - equity instruments

Council has a number of strategic investments in entities over which they do not have significant influence nor control. Council has made an irrevocable election to classify these equity investments as fair value through other comprehensive income as they are not held for trading purposes.

These investments are carried at fair value with changes in fair value recognised in other comprehensive income (financial asset reserve). On disposal any balance in the financial asset reserve is transferred to accumulated surplus and is not reclassified to profit or loss.

Other net gains and losses excluding dividends are recognised in the Other Comprehensive Income Statement.

#### Financial assets through profit or loss

All financial assets not classified as measured at amortised cost or fair value through other comprehensive income as described above are measured at fair value through profit or loss.

Net gains or losses, including any interest or dividend income, are recognised in profit or loss.

# C1-3 Restricted and allocated cash, cash equivalents and investments

\$ '000		2023	2022
(a)	Externally restricted cash, cash equivalents and investments		
Total	cash, cash equivalents and investments	29,271	20,298
Cash, restric	cash equivalents and investments not subject to external ctions	8,942	7,201
Exterr	nal restrictions nal restrictions – included in liabilities al restrictions included in cash, cash equivalents and investments above compris	e:	
Specifi	c purpose unexpended grants – general fund	9,136	3,198
Exterr	nal restrictions – included in liabilities	9,136	3,198
	nal restrictions – other al restrictions included in cash, cash equivalents and investments above se:		
Develo	per contributions – General Fund	1,532	1,033
Develo	per contributions – sewer fund	1,628	1,196
Sewer	fund	6,439	5,802
Volunta	ary planning agreements	524	284
Specia	l variation rates - mining	403	753
Domes	tic waste management	667	831
Exterr	nal restrictions – other	11,193	9,899
Total	external restrictions	20,329	13,097

Cash, cash equivalents and investments subject to external restrictions are those which are only available for specific use by Council due to a restriction placed by legislation or third-party contractual agreement.

# C1-3 Restricted and allocated cash, cash equivalents and investments (continued)

\$ '000	2023	2022
(b) Internal allocations		
Cash, cash equivalents and investments not subject to external	0.040	7 00 (
restrictions	8,942	7,201
Internal allocations		
At 30 June, Council has internally allocated funds to the following:		
Plant and vehicle replacement	1,731	1,137
Employees leave entitlement	1,068	1,086
Centrepoint	61	_
Election reserve	71	51
Environmental projects – Belubula River	27	27
Financial Assistance Grant	1,869	1,364
I.T reserve	359	324
Property account	1,525	1,462
Property account - borrowings	880	1,026
Quarry remediation	219	219
Village enhancement program	153	106
Security bonds, deposits & retentions	558	_
Carryover works	230	318
Total internal allocations	8,751	7,120

Cash, cash equivalents and investments not subject to external restrictions may be internally allocated by resolution or policy of the elected Council.

Council's unrestricted cash and balance of internal allocations is lower than anticipated, impacted by a substantial increase in contract assets as disclosed in Note C1-6. Council has unrestricted funds from the following internal allocations until the relevant payment milestones for grant funded projects is received in 2023/24:

Financial Assistance Grant

# C1-4 Receivables

	2023	2023	2022	2022
\$ '000	Current	Non-current	Current	Non-current
Rates and annual charges	131	-	160	_
Interest and extra charges	23	-	29	_
User charges and fees	111	-	765	-
Private works	40	-	20	_
Accrued revenues				
<ul> <li>Interest on investments</li> </ul>	411	-	60	_
Deferred debtors	20	-	20	20
Government grants and subsidies	4	-	1	_
Net GST receivable	286	-	212	_
Total	1,026	_	1,267	20
Total net receivables	1,026	_	1,267	20

\$ '000	2023	2022
Movement in provision for impairment of receivables		
Balance at the beginning of the year (calculated in accordance with AASB 139)	-	116
<ul> <li>previous impairment losses reversed</li> </ul>	-	(116)
Balance at the end of the year	-	_

### **Accounting policy**

Receivables are recognised initially at fair value and subsequently measured at amortised cost using the effective interest method, less provision for impairment. Receivables are generally due for settlement within 30 days.

#### Impairment

Impairment of financial assets measured at amortised cost is recognised on an expected credit loss (ECL) basis.

When determining whether the credit risk of a financial asset has increased significantly since initial recognition, and when estimating ECL, the Council considers reasonable and supportable information that is relevant and available without undue cost or effort. This includes both quantitative and qualitative information and analysis based on Council's historical experience and informed credit assessment, and including forward-looking information.

When considering the ECL for rates debtors, Council takes into account that unpaid rates represent a charge against the rateable property that will be recovered when the property is next sold. For non-rates debtors, Council uses the presumption that an asset which is more than 30 days past due has seen a significant increase in credit risk.

The Council uses the presentation that a financial asset is in default when:

- the other party is unlikely to pay its credit obligations to the Council in full, without recourse by the Council to actions such as realising security (if any is held) or
- the financial assets (for non-rates debtors) are more than 90 days past due.

Credit losses are measured as the present value of the difference between the cash flows due to the entity in accordance with the contract, and the cash flows expected to be received. This is applied using a probability weighted approach.

On initial recognition of the asset, an estimate of the expected credit losses for the next 12 months is recognised. Where the asset has experienced significant increase in credit risk then the lifetime losses are estimated and recognised.

Council uses the simplified approach for trade receivables where the expected lifetime credit losses are recognised on day 1.

There has been no change in the estimation techniques or significant assumptions made during the current reporting period.

The Council writes off a trade receivable when there is information indicating that the debtor is in severe financial difficulty and there is no realistic prospect of recovery, e.g. when the debtor has been placed under liquidation or has entered into bankruptcy proceedings.

None of the receivables that have been written off are subject to enforcement activity.

# C1-4 Receivables (continued)

Where the Council renegotiates the terms of receivables due from certain customers, the new expected cash flows are discounted at the original effective interest rate and any resulting difference to the carrying value is recognised in profit or loss.

Rates and annual charges outstanding are secured against the property.

# C1-5 Inventories

	2023	2023	2022	2022
\$ '000	Current	Non-current	Current	Non-current
(i) Inventories at cost				
Real estate for resale	434	_	479	_
Stores and materials	149	-	103	_
Trading stock	767	-	795	_
Total inventories at cost	1,350	-	1,377	
Total inventories	1,350		1,377	

### **Accounting policy**

#### Raw materials and stores, work in progress and finished goods

Raw materials and stores, work in progress and finished goods are stated at the lower of cost and net realisable value. Costs are assigned to individual items of inventory on the basis of weighted average costs. Costs of purchased inventory are determined after deducting rebates and discounts. Net realisable value is the estimated selling price in the ordinary course of business less the estimated costs of completion and the estimated costs necessary to make the sale.

#### Land held for resale

Land held for resale is stated at the lower of cost and net realisable value. Cost is assigned by specific identification and includes the cost of acquisition, and development and borrowing costs during development. When development is completed, borrowing costs and other holding charges are expensed as incurred.

Borrowing costs included in the cost of land held for resale are those costs that would have been avoided if the expenditure on the acquisition and development of the land had not been made. Borrowing costs incurred while active development is interrupted for extended periods are recognised as expenses.

# C1-6 Contract assets and Contract cost assets

\$ '000	2023 Current	2023 Non-current	2022 Current	2022 Non-current
Contract assets	3,755		2,345	
cost assets	3,755		2,345	
Contract assets				
Other	3,755	_	2,345	_
Total contract assets	3,755	-	2,345	_

### **Accounting policy**

### **Contract assets**

Contract assets represent work completed by Council in advance of grant funding being provided.

Contract assets arise when the amounts billed to customers are based on the achievement of various milestones established in the contract and therefore the amounts recognised as revenue in a given period do not necessarily coincide with the amounts billed to or certified by the customer. Once an invoice or payment claim is raised or the relevant milestone is reached, Council recognises a receivable.

Impairment of contract assets is assessed using the simplified expected credit loss model where lifetime credit losses are recognised on initial recognition.

# C1-7 Infrastructure, property, plant and equipment

By aggregated asset class		At 1 July 2022				Asset m	ovements durin	ig the reportion	ng period			At 30 June 2023			
	Gross carrying amount Restated	Accumulated depreciation and impairment Restated	Net carrying amount Restated	Additions renewals <sup>1</sup>	Additions new assets	Carrying value of disposals	Depreciation expense	WIP transfers	Adjustments and transfers	Revaluation decrements to equity (ARR)	Revaluation increments to equity (ARR)	Gross carrying amount	Accumulated depreciation and impairment	Net carrying amount	
Capital work in progress	11,208	_	11,208	_	_	_	_	(1,031)	_	_	_	10,177	_	10,177	
Plant and equipment	20,830	(14,491)	6,339	_	1,316	(351)	(1,272)	-	_	-	_	21,392	(15,360)	6,032	
Office equipment	1,002	(700)	302	_	47	-	(116)	-	_	-	_	1,049	(816)	233	
Furniture and fittings	531	(368)	163	_	_	_	(20)	-	_	-	_	531	(388)	143	
Land:		()					( - )						()		
– Operational land	1,226	_	1,226	_	_	_	_	-	-	-	571	1,797	_	1,797	
– Community land	8,230	_	8,230	_	_	_	_	-	-	-	2,701	10,931	_	10,931	
– Land under roads (post 30/6/08)	31	_	31	_	16	_	_	-	-	-	-	47	_	47	
Land improvements – non-depreciable	3,403	_	3,403	_	_	_	_	-	-	-	290	3,693	_	3,693	
Land improvements – depreciable	5,938	(1,454)	4,484	35	_	_	(151)	218	-	-	369	6,697	(1,742)	4,955	
Infrastructure:							( )					,		,	
– Buildings – non-specialised	2,546	(937)	1,609	_	44	-	(47)	_	(8)	-	906	4,773	(2,269)	2,504	
– Buildings – specialised	32,443	(13,404)	19,039	185	171	(161)	(592)	1,401	12	-	7,290	39,734	(12,389)	27,345	
– Roads	229,135	(40,882)	188,253	3,637	543	(27)	(3,531)	4,685	-	-	15,719	257,458	(48,179)	209,279	
– Bridges	33,028	(9,994)	23,034	1,674	9	(125)	(354)	864	-	(107)	1,920	37,624	(10,709)	26,915	
– Footpaths	10,487	(3,066)	7,421	11	97	_	(144)	8	-	-	620	11,496	(3,483)	8,013	
<ul> <li>Major earthworks (non-depreciable)</li> </ul>	13,974	_	13,974	_	-	-	_	-	-	-	1,189	15,163	_	15,163	
– Stormwater drainage	19,689	(4,478)	15,211	80	-	(2)	(200)	479	-	-	1,157	21,763	(5,038)	16,725	
<ul> <li>Sewerage network</li> </ul>	32,847	(7,930)	24,917	23	13	(15)	(669)	146	-	-	1,868	35,479	(9,196)	26,283	
<ul> <li>Swimming pools</li> </ul>	4,466	(355)	4,111	12	-	_	(95)	-	-	(855)	-	3,361	(188)	3,173	
<ul> <li>Other open space/recreational assets</li> </ul>	6,403	(1,808)	4,595	141	242	(15)	(168)	20	(4)	-	385	7,330	(2,134)	5,196	
Reinstatement, rehabilitation and restoration assets (refer Note C3-5):															
– Tip assets	281	(210)	71	_	-	-	(14)	-	-	-	-	281	(224)	57	
– Quarry assets	763	(140)	623	_	-	-	(86)	-	-	-	-	762	(225)	537	
<ul> <li>Other remediation assets</li> </ul>	80	(4)	76	_	-	-	(3)	-	-	-	-	80	(7)	73	
Total infrastructure, property, plant and equipment	438,541	(100,221)	338,320	5,798	2,498	(696)	(7,462)	6,790	_	(962)	34,985	491,618	(112,347)	379,271	

(1) Renewals are defined as the replacement of existing assets (as opposed to the acquisition of new assets).

# C1-7 Infrastructure, property, plant and equipment (continued)

asset class		At 1 July 2021			Asset movements during the reporting period							At 30 June 2022		
	Gross carrying amount Restated	Accumulated depreciation and impairment Restated	Net carrying amount Restated	Additions renewals <sup>1</sup>	Additions new assets	Carrying value of disposals	Depreciation expense	WIP transfers	Adjustments and transfers	Tfrs from/(to) real estate assets (Note C1-5)	Revaluation increments to equity (ARR)	Gross carrying amount Restated	Accumulated depreciation and impairment Restated	Net carrying amount Restated
Capital work in progress	5,366	_	5,366	8,319	1,322	_	_	(3,772)	(27)	_	_	11,208	_	11,208
Plant and equipment	21,110	(13,634)	7,476	_	699	(539)	(1,297)	_	_	_	_	20,830	(14,491)	6,339
Office equipment	962	(621)	341	_	101	(37)	(103)	_	-	-	_	1,002	(700)	302
Furniture and fittings	480	(352)	128	_	51	_	(16)	_	-	-	_	531	(368)	163
Land:							( - )						()	
– Operational land	1,051	_	1,051	_	_	(62)	_	_	_	30	207	1,226	_	1,226
– Community land	6,919	_	6,919	_	_	_	_	_	_	_	1,311	8,230	_	8,230
– Land under roads (post 30/6/08)	26	_	26	_	_	_	-	-	-	-	5	31	_	31
Land improvements – non-depreciable	2,500	_	2,500	_	96	_	_	284	_	_	523	3,403	_	3,403
Land improvements – depreciable	5,223	(1,179)	4,044	_	110	(7)	(133)	28	20	-	422	5,938	(1,454)	4,484
Infrastructure:						( )	( )							
– Buildings – non-specialised	2,207	(756)	1,451	2	_	_	(49)	-	-	-	205	2,546	(937)	1,609
– Buildings – specialised	29,045	(11,124)	17,921	22	_	(161)	(545)	516	-	_	1,286	32,443	(13,404)	19,039
– Roads	202,968	(33,439)	169,529	1,507	464	(37)	(3,113)	2,432	-	_	17,471	229,135	(40,882)	188,253
– Bridges	29,806	(8,706)	21,100	_	_	_	(313)	-	-	_	2,247	33,028	(9,994)	23,034
– Footpaths	8,666	(2,606)	6,060	486	113	(2)	(121)	271	-	_	614	10,487	(3,066)	7,421
<ul> <li>Major earthworks (non-depreciable)</li> </ul>	12,610	_	12,610	_	_	-	_	-	-	_	1,364	13,974	_	13,974
– Stormwater drainage	17,279	(3,862)	13,417	371	158	_	(174)	9	-	_	1,430	19,689	(4,478)	15,211
– Sewerage network	32,488	(13,133)	19,355	56	255	(1)	(511)	16	-	_	5,747	32,847	(7,930)	24,917
– Swimming pools	4,432	(230)	4,202	_	_	-	(94)	-	-	_	3	4,466	(355)	4,111
- Other open space/recreational assets	5,631	(1,502)	4,129	21	14	(4)	(147)	216	(20)	-	386	6,403	(1,808)	4,595
Reinstatement, rehabilitation and restoration assets (refer Note C3-5):														
– Tip assets	281	(196)	85	_	_	_	(14)	-	-	-	-	281	(210)	71
– Quarry assets	258	(101)	157	_	505	_	(39)	-	-	-	-	763	(140)	623
<ul> <li>Other remediation assets</li> </ul>	97	_	97	_	-	_	(4)	-	(17)	_	_	80	(4)	76
Total infrastructure, property, plant	200.405	(04.444)	007.004	40.704	0.000	(050)			(		22.001	400 5 1 1		000.000
and equipment	389,405	(91,441)	297,964	10,784	3,888	(850)	(6,673)	-	(44)	30	33,221	438,541	(100,221)	338,320

(1) Renewals are defined as the replacement of existing assets (as opposed to the acquisition of new assets).

# C1-7 Infrastructure, property, plant and equipment (continued)

#### **Accounting policy**

Infrastructure, property, plant and equipment are held at fair value. Independent valuations are performed at least every 5 years, however the carrying amount of assets is assessed at each reporting date to confirm that it is not materially different from current fair value.

Sewerage network assets are indexed at each reporting period in accordance with the NSW Rates Reference Manual issued by Crown Lands and Water.

Other asset classes are indexed in accordance with the appropriate Australian Bureau of Statictics indices.

Increases in the carrying amounts arising on revaluation are credited to the asset revaluation reserve. To the extent that the increase reverses a decrease previously recognising profit or loss relating to that asset class, the increase is first recognised as profit or loss. Decreases that reverse previous increases of assets in the same class are first charged against revaluation reserves directly in equity to the extent of the remaining reserve attributable to the class; all other decreases are charged to the lncome Statement.

Subsequent costs are included in the asset's carrying amount or recognised as a separate asset, as appropriate, only when it is probable that future economic benefits associated with the item will flow to Council and the cost of the item can be measured reliably. All other repairs and maintenance are charged to the income statement during the financial period in which they are incurred.

Land is not depreciated. Depreciation on other assets is calculated using the straight line method to allocate their cost, net of their residual values, over their estimated useful lives as follows:

Plant and equipment Office equipment Office furniture	Years 5 to 10 10 to 20	<b>Other equipment</b> Playground equipment Benches, seats etc.	Years 30 25 to 50
Computer equipment Vehicles	4 5 to 8	Buildings	
Heavy plant/road making equipment	5 to 8	Buildings: masonry	35 to 150
Other plant and equipment	5 to 15	Buildings: other	30 to 200
Sewer assets		Stormwater assets	
Dams and reservoirs	20 to 80	Pits	100
Bores	20 to 40	Pipes	70 to 100
Reticulation pipes: PVC	70	Culverts	100
Reticulation pipes: other	45 to 170	Flood control structures	80 to 100
Pumps and telemetry	10 to 60		
Transportation assets		Other infrastructure assets	
Sealed roads: surface	15 to 25	Other infrastructure	14 to 100
Sealed roads: structure	45 to 200	Swimming pools	30 to 80
Unsealed roads	15 to 200	Other open space/recreational assets	15 to 100
Bridge: concrete/steel	100	Land improvements depreciable	10 to 100
Bridge: other	50	Land improvements non depreciable	infinite
Bulk earthworks	infinite		
Kerb, gutter and footpaths	25 to 200		

The useful lives of assets are reviewed, and adjusted if appropriate, at each reporting date.

Gains and losses on disposals are determined by comparing proceeds with carrying amount. These are included in the Income Statement.

#### Land under roads

Land under roads is land under roadways and road reserves including land under footpaths, nature strips and median strips.

Council has elected not to recognise land under roads acquired before 1 July 2008. Land under roads acquired after 1 July 2008 is recognised in accordance with the IPPE accounting policy.

#### **Crown reserves**

Crown reserves under Council's care and control are recognised as assets of the Council. While ownership of the reserves remains with the Crown, Council retains operational control of the reserves and is responsible for their maintenance and use in accordance with the specific purposes to which the reserves are dedicated.

## C1-7 Infrastructure, property, plant and equipment (continued)

Improvements on Crown reserves are also recorded as assets, while maintenance costs incurred by Council and revenues relating to the reserves are recognised within Council's Income Statement.

#### **Rural Fire Service assets**

Under Section 119 of the *Rural Fire Services Act 1997 (NSW)*, "all firefighting equipment purchased or constructed wholly or from money to the credit of the Fund is to be vested in the council of the area for or on behalf of which the firefighting equipment has been purchased or constructed".

These Rural Fire Service assets are recognised as assets of the Council in these financial statements.

# C1-8 Intangible assets

Software

### Intangible assets are as follows:

\$ '000	2023	2022

Soltware		
Opening values at 1 July		
Gross book value	620	604
Accumulated amortisation	(566)	(521)
Net book value – opening balance	54	83
Movements for the year		
Purchases	41	16
Amortisation charges	(33)	(45)
Closing values at 30 June		
Gross book value	661	620
Accumulated amortisation	(599)	(566)
Total software – net book value	62	54
Total intangible assets – net book value	62	54

### **Accounting policy**

#### IT development and software

Software development costs include only those costs directly attributable to the development phase (including external direct costs of materials and services, direct payroll, and payroll-related costs of employees' time spent on the project) and are only recognised following completion of technical feasibility, and where the Council has an intention and ability to use the asset. Amortisation is calculated on a straight-line basis over periods generally ranging from three to five years.

# C2 Leasing activities

### C2-1 Council as a lessee

Council has leases over a range of assets including fleet and IT equipment. Information relating to the leases in place and associated balances and transactions is provided below.

#### Terms and conditions of leases

### **Buildings**

Council does not lease any land and buildings.

#### Vehicles

Council leases equipment with lease terms of 5 years; the lease payments are fixed during the lease term and there is generally no renewal option.

### Office and IT equipment

Leases for office and IT equipment are generally for low value assets, except for significant items such as photocopiers. The leases are for between 1 and 5 years with no renewal option, the payments are fixed, however some of the leases include variable payments based on usage. Usage charges have been expensed to the income statement.

#### **Extension options**

Council does not include any options in any current leases.

### (a) Right of use assets

\$ '000	Plant & Equipment	Total	
\$ 000	Equipment	Total	
2023			
Opening balance at 1 July	21	21	
Additions to right-of-use assets	40	40	
Depreciation charge	(19)	(19)	
Balance at 30 June	42	42	
2022			
Opening balance at 1 July	40	40	
Depreciation charge	(20)	(20)	
Balance at 30 June	21	21	

### (b) Lease liabilities

	2023	2023	2022	2022
\$ '000	Current	Non-current	Current	Non-current
Lease liabilities	10	33	19	2
Total lease liabilities	10	33	19	2

### C2-1 Council as a lessee (continued)

### (c) (i) The maturity analysis

The maturity analysis of lease liabilities based on contractual undiscounted cash flows is shown in the table below:

\$ '000	< 1 year	1 – 5 years	> 5 years	Total	Total per Statement of Financial Position
2023 Cash flows	12	36	-	48	43
2022 Cash flows	19	2	_	21	21

### (d) Income Statement

The amounts recognised in the Income Statement relating to leases where Council is a lessee are shown below:

\$ '000	2023	2022
Interest on lease liabilities	2	1
Depreciation of right of use assets	19	20
	21	21

### (e) Statement of Cash Flows

Total cash outflow for leases	20	20
	20	20

### (f) Leases at significantly below market value – concessionary / peppercorn leases

Council does not believe that any of the leases in place are individually material from a statement of financial position or performance perspective.

At inception of a contract, Council assesses whether a lease exists – i.e. does the contract convey the right to control the use of an identified asset for a period of time in exchange for consideration?

Council has elected not to separate non-lease components from lease components for any class of asset and has accounted for payments as a single component.

At the lease commencement, Council recognises a right-of-use asset and associated lease liability for the lease term. The lease term includes extension periods where Council believes it is reasonably certain that the option will be exercised.

The right-of-use asset is measured using the cost model where cost on initial recognition comprises: the lease liability, initial direct costs, prepaid lease payments, estimated cost of removal and restoration, less any lease incentives received. The right-of-use asset is depreciated over the lease term on a straight-line basis and assessed for impairment in accordance with the impairment of asset accounting policy.

The lease liability is initially recognised at the present value of the remaining lease payments at the commencement of the lease. The discount rate is the rate implicit in the lease, however where this cannot be readily determined then the Council's incremental borrowing rate for a similar term with similar security is used.

Subsequent to initial recognition, the lease liability is measured at amortised cost using the effective interest rate method. The lease liability is re-measured when there is a lease modification, or change in estimate of the lease term or index upon which the lease payments are based (e.g. CPI).

Where the lease liability is re-measured, the right-of-use asset is adjusted to reflect the re-measurement.

## C2-1 Council as a lessee (continued)

#### Exceptions to lease accounting

Council has applied the exceptions to lease accounting for both short-term leases (i.e. leases with a term of less than or equal to 12 months) and leases of low-value assets. Council recognises the payments associated with these leases as an expense on a straight-line basis over the lease term.

#### Leases at significantly below market value / Concessionary leases

Council has elected to measure the right of use asset arising from the concessionary leases at cost which is based on the associated lease liability at initial recognition.

### C2-2 Council as a lessor

### **Operating leases**

Council leases out a number of properties to community groups; these leases have been classified as operating leases for financial reporting purposes and the assets are included as IPP&E (refer Note C1-7) in the Statement of Financial Position.

The amounts recognised in the Income Statement relating to operating leases where Council is a lessor are shown below:

- Pipeline rental
- Coffee shop Visitor Information Centre
- Telecommunications towers
- Public halls & Sporting Facilities (Casual)
- Blayney Multi Services Outlet
- Blayney Men's Shed Carpark
- Blayney Golf Club

\$ '000	2023	2022
(ii) Assets held as property, plant and equipment		
Council provides operating leases on Council buildings and land for the purpose of tourism and economic affairs, the table below relates to operating leases on assets disclosed in C1-7.		
Lease income (excluding variable lease payments not dependent on an index or rate)	147	133
Total income relating to operating leases for Council assets	147	133
(ii) Maturity analysis of contractual lease income		
Maturity analysis of future lease income receivable showing the undiscounted lease payments to be received after reporting date for operating leases:		
< 1 year	142	135
1–2 years	143	147
2–3 years	134	130
3–4 years	131	124
4–5 years	117	128
> 5 years	1,641	1,715
Total undiscounted lease payments to be received	2,308	2,379

### **Accounting policy**

When Council is a lessor, the lease is classified as either an operating or finance lease at inception date, based on whether substantially all of the risks and rewards incidental to ownership of the asset have been transferred to the lessee. If the risks and rewards have been transferred then the lease is classified as a finance lease, otherwise it is an operating lease.

When Council has a sub-lease over an asset and is the intermediate lessor then the head lease and sub-lease are accounted for separately. The classification of the sub-lease is based on the right-of-use asset which arises from the head lease rather than the useful life of the underlying asset.

# C2-2 Council as a lessor (continued)

If the lease contains lease and non-lease components, the non-lease components are accounted for in accordance with AASB 15 Revenue from Contracts with Customers.

The lease income is recognised on a straight-line basis over the lease term for an operating lease and as finance income using amortised cost basis for finance leases.

# C3 Liabilities of Council

## C3-1 Payables

	2023	2023	2022	2022
\$ '000	Current	Non-current	Current	Non-current
Goods and services – operating expenditure Accrued expenses:	1,053	-	644	-
– Borrowings	24	-	27	_
<ul> <li>Other expenditure accruals</li> </ul>	59	1	51	2
Security bonds, deposits and retentions	597	-	504	_
Prepaid rates	318	-	296	_
Total payables	2,051	1	1,522	2

### Current payables not anticipated to be settled within the next twelve months

\$ '000	2023	2022
The following liabilities, even though classified as current, are not expected to be settled in the next 12 months.		
Payables – security bonds, deposits and retentions	453	380
Total payables	453	380

### **Accounting policy**

Council measures all financial liabilities initially at fair value less transaction costs, subsequently financial liabilities are measured at amortised cost using the effective interest rate method.

#### **Payables**

Payables represent liabilities for goods and services provided to Council prior to the end of financial year that are unpaid. The amounts are unsecured and are usually paid within 30 days of recognition.

# C3-2 Contract Liabilities

		2023	2023	2022	2022
\$ '000	Notes	Current	Non-current	Current	Non-current
Unexpended capital grants (to construct Council controlled assets)	(i)	5,212	3,924	3,198	_
Total contract liabilities		5,212	3,924	3,198	_

#### Notes

(i) Council has received funding to construct assets including sporting facilities, roads, bridges and other infrastructure. The funds received are under an enforceable contract which require Council to construct an identified asset which will be under Council's control on completion. The revenue is recognised as Council constructs the asset and the contract liability reflects the funding received which cannot yet be recognised as revenue. Not all revenue is expected to be recognised in the next 12 months.

## C3-2 Contract Liabilities (continued)

#### Revenue recognised that was included in the contract liability balance at the beginning of the period

\$ '000	2023	2022
Grants and contributions received in advance: Capital grants (to construct Council controlled assets)	2,098	3,369
Other Total revenue recognised that was included in the contract liability balance at the beginning of the period	2,098	3,369

#### Significant changes in contract liabilities

Council received significant grant funding in advance to construct Council controlled assets from Resources for Regions Round 9, Stronger Country Communities Round 5 and Regional & Local Roads Repair program. Projects funded by these programs are not scheduled to substantially commence until 2023/24 and 2024/25.

#### **Accounting policy**

Contract liabilities are recorded when consideration is received from a customer / fund provider prior to Council transferring a good or service to the customer, Council presents the funds which exceed revenue recognised as a contract liability.

### C3-3 Borrowings

	2023	2023	2022	2022
\$ '000	Current	Non-current	Current	Non-current
Loans – secured 1	597	5,376	629	5,972
Total borrowings	597	5,376	629	5,972

(1) Loans are secured over the general rating income of Council. Disclosures on liability interest rate risk exposures, fair value disclosures and security can be found in Note E1-1.

### (a) Changes in liabilities arising from financing activities

	2022			Non-cash i	novements		2023
\$ '000	Opening Balance	Cash flows	Acquisition	Fair value changes	Acquisition due to change in accounting policy	Other non-cash movement	Closing balance
Loans – secured	6,601	(628)	_	-	-	-	5,973
Lease liability (Note C2-1b)	21	(19)	41	-	-	-	43
Total liabilities from financing activities	6,622	(647)	41	-	_	_	6,016

	2021		Non-cash movements				2022	
		_			Acquisition due to change in			
	Opening			Fair value	accounting	Other non-cash		
\$ '000	Balance	Cash flows	Acquisition	changes	policy	movement	Closing balance	
Loans – secured	7,203	(602)	-	-	-	-	6,601	
Lease liability (Note C2-1b)	41	(20)	-	_	_	_	21	
Total liabilities from financing								
activities	7,244	(622)	_	_	_	-	6,622	

### C3-3 Borrowings (continued)

#### (b) Financing arrangements

\$ '000	2023	2022
Total facilities		
Bank overdraft facilities <sup>1</sup>	50	50
Credit cards/purchase cards	40	40
Total financing arrangements	90	90
Drawn facilities		
<ul> <li>Credit cards/purchase cards</li> </ul>	5	9
Total drawn financing arrangements	5	9
Undrawn facilities		
<ul> <li>Bank overdraft facilities</li> </ul>	50	50
<ul> <li>Credit cards/purchase cards</li> </ul>	35	31
Total undrawn financing arrangements	85	81

#### Additional financing arrangements information

#### **Breaches and defaults**

During the current and prior year, there were no defaults or breaches on any of the loans.

<sup>(1)</sup> The bank overdraft facility may be drawn at any time and may be terminated by the bank without notice.

#### **Accounting policy**

Council measures all financial liabilities initially at fair value less transaction costs, subsequently financial liabilities are measured at amortised cost using the effective interest rate method.

Fees paid on the establishment of loan facilities are recognised as transaction costs of the loan to the extent that it is probable that some or all of the facility will be drawn down.

Borrowings are removed from the Statement of Financial Position when the obligation specified in the contract is discharged, cancelled or expired. The difference between the carrying amount of a financial liability that has been extinguished or transferred to another party and the consideration paid, including any non-cash assets transferred or liabilities assumed, is recognised in other income or borrowing costs.

# C3-4 Employee benefit provisions

	2023	2023	2022	2022
\$ '000	Current	Non-current	Current	Non-current
Annual leave	433	_	500	_
Long service leave	1,637	51	1,728	72
ELE on-costs	95	2	102	3
Total employee benefit provisions	2,165	53	2,330	75

#### Current employee benefit provisions not anticipated to be settled within the next twelve months

\$ '000	2023	2022
The following provisions, even though classified as current, are not expected to be settled in the next 12 months.		
Provisions – employees benefits	1,617	1,631
	1,617	1,631

### **Accounting policy**

#### Short-term obligations

Liabilities for wages and salaries (including non-monetary benefits, annual leave and accumulating sick leave expected to be wholly settled within 12 months after the end of the period in which the employees render the related service) are recognised in respect of employees' services up to the end of the reporting period and are measured at the amounts expected to be paid when the liabilities are settled. The liability for annual leave and accumulating sick leave is recognised in the provision for employee benefits. All other short-term employee benefit obligations are presented as payables.

#### Other long-term employee benefit obligations

The liability for long-service leave and annual leave that is not expected to be wholly settled within 12 months after the end of the period in which the employees render the related service is recognised in the provision for employee benefits and measured as the present value of expected future payments to be made in respect of services provided by employees up to the end of the reporting period using the projected unit credit method. Consideration is given to expected future wage and salary levels, experience of employee departures, and periods of service. Expected future payments are discounted using market yields at the end of the reporting period on national government bonds with terms to maturity and currency that match, as closely as possible, the estimated future cash outflows.

#### **On-costs**

The employee benefit provisions include the aggregate on-cost liabilities that will arise when payment of current employee benefits is made in future periods.

These amounts include superannuation and workers compensation expenses which will be payable upon the future payment of certain leave liabilities which employees are entitled to at the reporting period.

The obligations are presented as current liabilities in the Statement of Financial Position if the Council does not have an unconditional right to defer settlement for at least 12 months after the reporting date, regardless of when the actual settlement is expected to occur.

### C3-5 Provisions

	2023	2023	2022	2022
\$ '000	Current	Non-Current	Current	Non-Current
Other provisions				
Other	70	-	_	_
Sub-total – other provisions	70	-	_	_
Asset remediation/restoration:				
Asset remediation/restoration (future works)	_	1,335	_	1,338
Sub-total – asset remediation/restoration	-	1,335		1,338
Total provisions	70	1,335	_	1,338

### Description of and movements in provisions

	(	Other provisions					
	Asset						
\$ '000	remediation	Legal claims	Total				
2023							
At beginning of year	1,338	-	1,338				
Changes to provision:							
<ul> <li>Revised discount rate</li> </ul>	(6)	-	(6)				
Unwinding of discount	58	-	58				
Additional provisions	-	70	70				
Unused amounts reversed	(55)	-	(55)				
Total other provisions at end of year	1,335	70	1,405				
2022							
At beginning of year	952	_	952				
Changes to provision:							
<ul> <li>Revised discount rate</li> </ul>	(136)	_	(136)				
Unwinding of discount	35	_	35				
Additional provisions	504	_	504				
Amounts used (payments)	(1)	_	(1)				
Unused amounts reversed	(16)	_	(16)				
Total other provisions at end of year	1,338	-	1,338				

#### Nature and purpose of provisions

#### Asset remediation

Council has a legal/public obligation to make, restore, rehabilitate and reinstate Council's tips and quarries.

#### Legal claims

Council had an ongoing legal case which was determined on 27 June 2023 resulting in Council being liable for 50% of the applicant's costs as the second respondent to be shared with the first respondent. A settlement which determined the amount of compensation was not reached until 4 September 2023. Provision has also been made for Council's own legal fees less any fees paid to date.

#### **Accounting policy**

Provisions are recognised when Council has a present legal or constructive obligation as a result of past events, it is probable that an outflow of resources will be required to settle the obligation, and the amount has been reliably estimated.

Where there are a number of similar obligations, the likelihood that an outflow will be required in settlement is determined by considering the class of obligations as a whole. A provision is recognised even if the likelihood of an outflow with respect to any one item included in the same class of obligations may be small.

Provisions are measured at the present value of management's best estimate of the expenditure required to settle the present obligation at the reporting date. The discount rate used to determine the present value reflects current market assessments of the time value of money and the risks specific to the liability. The increase in the provision due to the passage of time is recognised as a borrowing cost.

### C3-5 Provisions (continued)

#### Asset remediation - tips and quarries and other remediation assets

Close-down and restoration costs include the dismantling and demolition of infrastructure, and the removal of residual materials and remediation of disturbed areas. Estimated close-down and restoration costs are provided for in the accounting period when the obligation arising from the related disturbance occurs, whether this occurs during the development or during the operation phase, based on the net present value of estimated future costs. Provisions for close-down and restoration costs do not include any additional obligations which are expected to arise from future disturbance. The cost estimates are calculated annually during the life of the operation to reflect known developments, e.g. updated cost estimates and revisions to the estimated lives of operations, and are subject to formal review at regular intervals.

The ultimate cost of environmental remediation is uncertain and cost estimates can vary in response to many factors, including changes to the relevant legal requirements, the emergence of new restoration techniques, or experience at other locations. The expected timing of expenditure can also change, for example in response to changes in quarry reserves or production rates. As a result, there could be significant adjustments to the provision for close down and restoration and environmental clean-up, which would affect future financial results.

Other movements in the provisions for close-down and restoration costs, including those resulting from new disturbance, updated cost estimates, changes to the estimated lives of operations, and revisions to discount rates, are capitalised within infrastructure, property, plant and equipment. These costs are then depreciated over the lives of the assets to which they relate.

# C4 Reserves

# C4-1 Nature and purpose of reserves

### **IPPE Revaluation reserve**

The infrastructure, property, plant and equipment (IPPE) revaluation reserve is used to record increments and decrements in the revaluation of infrastructure, property, plant and equipment.

#### **Other reserves**

The remediation reserve is used to record increments and decrements in the revaluation of the rehabilitation provision for restoration assets including Council's quarries and waste facility.

# D Council structure

# D1 Results by fund

General Fund refers to all Council activities other than water and sewer. All amounts disclosed in this note are gross i.e. inclusive of internal charges and recoveries made between the funds. Assets and liabilities shown in the sewer column is restricted for use for these activities.

# D1-1 Income Statement by fund

\$ '000	General 2023	Sewer 2023
Income from continuing operations		
Rates and annual charges	10,776	1,446
User charges and fees	1,848	201
Interest and investment revenue	482	248
Other revenues	316	_
Grants and contributions provided for operating purposes	6,443	14
Grants and contributions provided for capital purposes	10,071	372
Net gains from disposal of assets	15	(15)
Other income	544	_
Total income from continuing operations	30,495	2,266
Expenses from continuing operations		
Employee benefits and on-costs	6,730	240
Materials and services	4,534	795
Borrowing costs	242	31
Depreciation, amortisation and impairment of non-financial assets	6,812	702
Other expenses	842	5
Net losses from the disposal of assets	229	_
Total expenses from continuing operations	19,389	1,773
Operating result from continuing operations	11,106	493
Net operating result for the year	11,106	493
Net operating result attributable to each council fund	11,106	493
Net operating result for the year before grants and contributions provided for capital purposes	1,035	121

# D1-2 Statement of Financial Position by fund

\$ '000	General 2023	Sewer 2023
ASSETS		
Current assets		
Cash and cash equivalents	4,112	1,659
Investments	17,092	6,408
Receivables	1,000	26
Inventories	1,350	-
Contract assets and contract cost assets	3,755	-
Other	73	_
Total current assets	27,382	8,093
Non-current assets		
Infrastructure, property, plant and equipment	351,417	27,854
Investments accounted for using the equity method	35,050	-
Intangible assets	62	-
Right of use assets	42	
Total non-current assets	386,571	27,854
Total assets	413,953	35,947
LIABILITIES		
Current liabilities		
Payables	1,880	171
Contract liabilities	5,212	-
Lease liabilities	10	_
Borrowings	533	64
Employee benefit provision Provisions	2,165	-
Total current liabilities	<u>70</u> 9,870	235
	5,070	200
Non-current liabilities Payables	4	
Contract liabilities	1 3,924	-
Lease liabilities	3,924	_
Borrowings	5,084	292
Employee benefit provision	53	
Provisions	1,335	_
Total non-current liabilities	10,430	292
Total liabilities	20,300	527
Net assets	393,653	35,420
EQUITY		
Accumulated surplus	171 015	10 604
Revaluation reserves	174,045 219,553	10,621 24,799
Other reserves	219,555	24,799
Council equity interest	393,653	35,420
		00,720
Total equity	393,653	35,420

# D2 Interests in other entities

	Council's share of net assets		
\$ '000	2023	2022	
Council's share of net assets			
Net share of interests in joint ventures and associates using the equity method – assets			
Associates	35,050	30,108	
Total net share of interests in joint ventures and associates using the			
equity method – assets	35,050	30,108	
Total Council's share of net assets	35,050	30,108	

### Interests in associates

#### Net carrying amounts - Council's share

\$ '000	Place of business	Nature of relationship	2023	2022
Central Tablelands Water	Blayney	Associate	34,722	29,812
Upper Macquarie County Council	Bathurst	Associate	328	296
Total carrying amounts – material associates			35,050	30,108

#### **Central Tablelands Water**

Council is a member of Central Tablelands Water County Council, a water supply authority constituted under NSW Local Government Legislation. The county area embraces the Shires of Blayney, Cabonne and Weddin.

#### **Upper Macquarie County Council**

Council is a member of Upper Macquarie County Council which is a single purpose local government authority, established by the Governor under Section 387 of the Local Government Act 1993, as the control authority for biosecurity weed threats in the areas of Bathurst Regional Council, Blayney Shire Council, Lithgow City Council and Oberon Council.

The following information is provided for associates that are individually material to the Council. Included are the amounts as per the individual associates' financial statements, adjusted for fair-value adjustments at acquisition date and differences in accounting policies, rather than the Council's share.

### **Details**

		Measurement
	Principal activity	method
Central Tablelands Water	Water supply	Equity
Upper Macquarie County Council	Weeds Council	Equity

#### **Relevant interests and fair values**

	Proportio voting po	
	2023	2022
Central Tablelands Water	33%	33%
Upper Macquarie County Council	25%	25%

# D2-1 Interests in associates (continued)

### Summarised financial information for associates

۵۵۵ <sup>,</sup> ¢	Central Tablelan 2023		Upper Macquarie Co 2023	-
\$ '000	2023	2022	2023	2022
Statement of financial position				
Current assets				
Cash and cash equivalents	933	1,292	1,393	1,450
Other current assets	8,802	7,212	93	171
Non-current assets	95,882	82,927	220	44
Current liabilities				
Current financial liabilities (excluding trade and				
other payables and provisions)	478	512	-	-
Other current liabilities	953	1,450	386	467
Non-current liabilities				
Non-current financial liabilities (excluding trade			_	
and other payables and provisions)	11	23	7	14
Net assets	104,175	89,446	1,313	1,184
Statement of comprehensive income				
Income	7,785	7,445	1,666	1,653
Interest income	67	59	50	3
Depreciation and amortisation	(2,340)	(2,622)	(38)	(38)
Interest expense	(11)	(49)	(00)	(00)
Other expenses	(4,406)	(4,659)	(1,549)	(1,600)
Profit/(loss) from continuing operations	1,095	174	129	18
Profit/(loss) for period	1,095	174	129	18
Other comprehensive income	13,634	631	_	_
Total comprehensive income	14,729	805	129	18
	14,723	000	123	10
Share of income – Council (%)	33%	33%	25%	25%
Profit/(loss) – Council (\$)	365	58	32	5
Total comprehensive income – Council (\$)	4,909	268	32	5
Summarised Statement of cash flows				
Cash flows from operating activities	3,148	3,095	106	133
Cash flows from investing activities	(3,094)	(2,886)	(163)	(10)
Cash flows from financing activities	(413)	(532)		_
Net increase (decrease) in cash and cash				
equivalents	(359)	(323)	(57)	123
Reconciliation of the carrying amount				
Opening net assets (1 July)	89,446	88,641	1,184	1,166
Profit/(loss) for the period	1,095	174	129	18
Other adjustments to equity	13,634	631		_
Closing net assets	104,175	89,446	1,313	1,184
Council's share of net assets (%)	33%	33%	25%	25%
Council's share of net assets (\$)	34,722	29,812	328	296

# D2-1 Interests in associates (continued)

In addition to the joint ventures and associates disclosed individually above, Council has interests in a number of individually immaterial joint ventures and associates that have still been accounted for using the equity method.

#### **Accounting policy**

Interests in associates are accounted for using the equity method where the investment is initially recognised at cost and the carrying amount is increased or decreased to recognise the Council's share of the profit or loss and other comprehensive income of the investee after the date of acquisition.

If Council's share of losses of an associate equals or exceeds its interest in the associate, Council discontinues recognising its share of further losses.

Council's share in the associates gains or losses arising from transactions between itself and its associate are eliminated.

Adjustments are made to the associates accounting policies where they are different from those of the Council for the purposes of the consolidated financial statements.

# E Risks and accounting uncertainties

## E1-1 Risks relating to financial instruments held

Council's activities expose it to a variety of financial risks including (1) price risk, (2) credit risk, (3) liquidity risk and (4) interest rate risk.

The Council's overall risk management program focuses on the unpredictability of financial markets and seeks to minimise potential adverse effects on the financial performance of the Council.

Council does not engage in transactions expressed in foreign currencies and is therefore not subject to foreign currency risk.

Financial risk management is carried out by Council's finance section under policies approved by the Council.

A comparison by category of the carrying amounts and fair values of Council's financial assets and financial liabilities recognised in the financial statements is presented below.

	Carrying value	Carrying value	Fair value	Fair value
\$ '000	2023	2022	2023	2022
Financial assets				
Measured at amortised cost				
Cash and cash equivalents	5,771	2,298	5,771	2,298
Receivables	1,026	1,287	1,026	1,287
Investments				
<ul> <li>Debt securities at amortised cost</li> </ul>	23,500	18,000	23,500	18,000
Total financial assets	30,297	21,585	30,297	21,585
Financial liabilities				
Payables	2,052	1,524	2,033	1,515
Loans/advances	5,973	6,601	5,581	5,040
Total financial liabilities	8,025	8,125	7,614	6,555

Fair value is determined as follows:

- Cash and cash equivalents, receivables, payables are estimated to be the carrying value that approximates market value.
- Borrowings and measure at amortised cost investments are based upon estimated future cash flows discounted by the current market interest rates applicable to assets and liabilities with similar risk profiles, unless quoted market prices are available.
- Financial assets classified (i) at fair value through profit and loss or (ii) at fair value through other comprehensive income – are based upon quoted market prices (in active markets for identical investments) at the reporting date or independent valuation.

Council's objective is to maximise its return on cash and investments whilst maintaining an adequate level of liquidity and preserving capital.

Council's finance team manages the cash and investments portfolio with the assistance of independent advisors.

Council has an investment policy which complies with the Local Government Act 1993 and the Ministerial Investment Order. This policy is regularly reviewed by Council and its staff and an investment report is tabled before Council on a monthly basis setting out the portfolio breakup and its performance as required by Local Government regulations.

The risks associated with the instruments held are:

- Price risk the risk that the capital value of Investments may fluctuate due to changes in market prices, whether
  their changes are caused by factors specific to individual financial instruments or their issuers or are caused by factors
  affecting similar instruments traded in a market.
- Interest rate risk the risk that movements in interest rates could affect returns and income.
- Liquidity risk the risk that Council will not be able to pay its debts as and when they fall due.

# E1-1 Risks relating to financial instruments held (continued)

• **Credit risk** – the risk that the investment counterparty will not complete their obligations particular to a financial instrument, resulting in a financial loss to Council – be it of a capital or income nature.

Council manages these risks (amongst other measures) by diversifying its portfolio and only purchasing investments with high credit ratings or capital guarantees.

Council also seeks advice from independent advisers before placing any funds in cash equivalents and investments.

### (a) Market risk – interest rate and price risk

\$ '000	2023	2022
The impact on result for the year and equity of a reasonably possible movement in the price of investments held and interest rates is shown below. The reasonably possible movements were determined based on historical movements and economic conditions in place at the reporting date.		
Impact of a 1% movement in interest rates		
– Equity / Income Statement	58	23
Impact of a 10% movement in price of investments		
– Equity / Income Statement	577	230

### (b) Credit risk

Council's major receivables comprise (i) rates and annual charges and (ii) user charges and fees.

Council manages the credit risk associated with these receivables by monitoring outstanding debt and employing stringent debt recovery procedures.

The credit risk for liquid funds and other short-term financial assets is considered negligible, since the counterparties are reputable banks with high quality external credit ratings.

There are no significant concentrations of credit risk, whether through exposure to individual customers, specific industry sectors and/or regions.

The level of outstanding receivables is reported to Council quarterly and benchmarks are set and monitored for acceptable collection performance.

Council makes suitable provision for doubtful receivables as required and carries out credit checks on most non-rate debtors.

There are no material receivables that have been subjected to a re-negotiation of repayment terms.

## E1-1 Risks relating to financial instruments held (continued)

#### **Credit risk profile**

#### Receivables - rates and annual charges

Credit risk on rates and annual charges is minimised by the ability of Council to recover these debts as a secured charge over the land; that is, the land can be sold to recover the debt. Council is also able to charge interest on overdue rates and annual charges at higher than market rates which further encourages payment.

\$ '000	Not yet overdue rates and annual charges						
	overdue	< 5 years	≥ 5 years	Total			
2023							
Gross carrying amount	-	131	-	131			
2022							
Gross carrying amount	-	160	_	160			

#### Receivables - non-rates and annual charges and contract assets

Council applies the simplified approach for non-rates and annual charges debtors and contract assets to provide for expected credit losses, which permits the use of the lifetime expected loss provision at inception. To measure the expected credit losses, non-rates and annual charges debtors and contract assets have been grouped based on shared credit risk characteristics and the days past due.

The loss allowance provision is determined as follows. The expected credit losses incorporate forward-looking information.

<u>\$ '000</u>	Not yet	Overdue debts				
	overdue	0 - 30 days	31 - 60 days	61 - 90 days	> 91 days	Total
2023						
Gross carrying amount	3,377	140	46	13	1,074	4,650
2022						
Gross carrying amount	2,618	343	203	244	64	3,472

# E1-1 Risks relating to financial instruments held (continued)

### (c) Liquidity risk

Payables, lease liabilities and borrowings are both subject to liquidity risk; that is, the risk that insufficient funds may be on hand to meet payment obligations as and when they fall due.

Council manages this risk by monitoring its cash flow requirements and liquidity levels, and by maintaining an adequate cash buffer. Payment terms can be extended, and overdraft facilities drawn upon in extenuating circumstances.

Borrowings are also subject to interest rate risk: the risk that movements in interest rates could adversely affect funding costs. Council manages this risk through diversification of borrowing types, maturities and interest rate structures.

The finance team regularly reviews interest rate movements to determine if it would be advantageous to refinance or renegotiate part or all of the loan portfolio.

The timing of cash flows presented in the table below to settle financial liabilities reflects the earliest contractual settlement dates. The timing of expected outflows is not expected to be materially different from contracted cashflows.

The amounts disclosed in the table are the undiscounted contracted cash flows for non-lease liabilities (refer to Note C2-1(b) for lease liabilities) and therefore the balances in the table may not equal the balances in the Statement of Financial Position due to the effect of discounting.

	Weighted average	Subject	,	payable in:			Actual
<u>\$ '000</u>	interest rate	to no maturity	≤ 1 Year	1 - 5 Years	> 5 Years	Total cash outflows	carrying values
2023							
Payables	0.00%	597	-	-	-	597	2,052
Borrowings	4.18%		785	2,454	4,120	7,359	5,973
Total financial liabilities		597	785	2,454	4,120	7,956	8,025
2022							
Payables	0.00%	504	_	_	_	504	1,524
Borrowings	3.78%	_	851	2,649	4,710	8,210	6,601
Total financial liabilities		504	851	2,649	4,710	8,714	8,125

#### Loan agreement breaches

There have been no breaches to loan agreements throughout the financial year.

## E2-1 Fair value measurement

The Council measures the following asset and liability classes at fair value on a recurring basis:

- Infrastructure, property, plant and equipment

The fair value of assets and liabilities must be estimated in accordance with various accounting standards for either recognition and measurement requirements or for disclosure purposes.

AASB 13 Fair Value Measurement requires all assets and liabilities measured at fair value to be assigned to a 'level' in the fair value hierarchy as follows:

Level 1: Unadjusted quoted prices in active markets for identical assets or liabilities that the entity can access at the measurement date.

Level 2: Inputs other than quoted prices included within level 1 that are observable for the asset or liability, either directly or indirectly.

Level 3: Inputs for the asset or liability that are not based on observable market data (unobservable inputs).

		Fair value measurement hierarchy								
			Significant ble inputs		8 Significant vable inputs	Tota	I			
		2023	2022	2023	2022	2023	2022			
\$ '000	Notes				Restated		Restated			
Infrastructure, property, plant and equipment	C1-7									
Plant and equipment		-	_	6,032	6,339	6,032	6,339			
Office equipment		-	_	233	302	233	302			
Furniture and fittings		-	_	143	163	143	163			
Operational land		-	_	1,797	1,226	1,797	1,226			
Community land		-	_	10,931	8,230	10,931	8,230			
Land under roads (post 30/06/08)		_	_	47	31	47	31			
Land improvements - non depreciable		_	_	3,693	3,403	3,693	3,403			
Land improvements - depreciable		_	_	4,955	4,484	4,955	4,484			
Buildings – non-specialised		_	_	2,504	1,609	2,504	1,609			
Buildings – specialised		217	383	27,128	18,656	27,345	19,039			
Roads		-	_	209,279	188,253	209,279	188,253			
Bridges		-	_	26,915	23,034	26,915	23,034			
Footpaths		-	_	8,013	7,421	8,013	7,421			
Major earthworks		-	_	15,163	13,974	15,163	13,974			
Stormwater		-	_	16,725	15,211	16,725	15,211			
Sewerage network		-	_	26,283	24,917	26,283	24,917			
Swimming Pools		-	_	3,173	4,111	3,173	4,111			
Open space/recreation										
assets		-	_	5,196	4,595	5,196	4,595			
Tip assets		-	_	57	71	57	71			
Quarry assets		-	_	537	623	537	623			
Other remediation assets		-		73	76	73	76			
Total infrastructure, property, plant and										
equipment	_	217	383	368,877	326,729	369,094	327,112			

### Valuation techniques

Where Council is unable to derive fair valuations using quoted market prices of identical assets (ie. level 1 inputs) Council instead utilises a spread of both observable inputs (level 2 inputs) and unobservable inputs (level 3 inputs).

The fair valuation techniques Council has employed while utilising level 2 and level 3 inputs are as follows:

# E2-1 Fair value measurement (continued)

#### Infrastructure, property, plant and equipment (IPPE)

Plant and Equipment – Major plant (graders, loaders trucks etc.), fleet vehicles (cars, utes etc.) and minor plant (chainsaws, mowers etc.)

Valuation Techniques: 'Cost approach'

Inputs Used (Level 3): Purchase price, useful lives (current replacement cost)

Plant and Equipment are valued at cost but are disclosed at fair value.

Office Equipment – Computers, servers

Valuation Techniques: 'Cost approach'

Inputs Used (Level 3): Purchase price, useful lives (current replacement cost)

Office Equipment is valued at cost but is disclosed at fair value.

Furniture and Fittings - Desks, chairs, air conditioners, cupboards

Valuation Techniques: 'Cost approach'

Inputs Used (Level 3): Purchase price, useful lives (current replacement cost)

Furniture and Fittings are valued at cost but are disclosed at fair value.

Operational Land - Industrial land, quarries and rural fire service land

Valuation Techniques: 'Market approach'

Inputs Used (Level 3): Land area, rate per square metre, zoning restrictions, geographical location - sales of comparable land

Council's Operational Land has been valued at market value, having regard to the "highest and best use", after identifying all elements that would be taken into account by buyers and sellers in settling the price, including but not limited to:

- · The land's description and/or dimensions,
- Planning and other constraints on development, and
- The potential for alternative use.

Community Land - Parkland, sporting grounds, reserves, land under public buildings (halls & community centres)

Valuation Techniques: 'Market approach adjusted for restrictions'

Inputs Used (Level 3): The NSW Valuer General's valuations (as at 30 June 2023)

Council's community land is land intended for public access and use, or where other restrictions applying to the land create some obligation to maintain public access (such as a trust deed, or dedication under section 94 of the Environmental Planning and Assessment Act 1979). This gives rise to the restrictions in the Act, intended to preserve the qualities of the land.

Community Land:

- Cannot be sold
- Cannot be leased, licensed, or any other estate granted over the land for more than 21 years
- Must have a plan of management

In relation to the valuing of Community Land the Office of Local Government has authorised the use of the NSW Valuer General's valuations as a sufficient basis to represent fair value for the revaluation of community land under clause 31 of AASB 116.

Depreciable Land Improvements - Gardens/softfall areas, cricket pitches, other depreciable assets.

Valuation Techniques: 'Cost approach'

Inputs Used (Level 3): Dimensions and specifications, unit rates, useful lives and asset condition.

Depreciable Land Improvements were valued as at 30 June 2021.

Valuations are based on dimensions, specifications and unit rates derived from indexed historical costs and from industry rates such as the 'Rawlinson's Australian Construction handbook'. A spatial information system and 7.5cm aerial imagery were used to accurately calculate asset dimensions.

Council officers undertook onsite inspections to verify asset location, type and to establish condition ratings for each asset to calculate the remaining life/fair value of each asset.

Council has indexed Depreciable Land Improvements by the annual ABS Producer Price

Index of 8.71% during the 2023 financial year to account for material increases in costs due to the high inflation experienced in 2022/23 financial year.

Non Depreciable Land Improvements - Bores, wetlands and earthworks.

Valuation Techniques: 'Cost approach'

Inputs Used (Level 3): Dimensions units rates and useful lives.

Non Depreciable Land Improvements were valued as at 30 June 2021.

Valuations are based on dimensions and unit rates derived from indexed historical costs and from industry rates such as the 'Rawlinson's Australian Construction handbook'. A spatial information system and 7.5cm aerial imagery were used to accurately calculate asset dimensions.

Council has indexed Non Depreciable Land Improvements by the annual ABS Producer Price Index of 8.71% during the 2023 financial year to account for material increases in costs due to the high inflation experienced in 2022/23 financial year.

Buildings (Specialised/Non Specialised) – Community halls, toilet blocks, council offices, library, multipurpose centre, works depot

Valuation Techniques: 'Cost approach & Market approach'

Inputs Used (Level 2 and Level 3): Market approach, Unit rates, useful life, asset condition

Council's buildings were valued at fair value on 30th June 2023 in accordance with Australian Accounting Standards (Fair Value Methodology) and international valuation standards. 'Fair value' is the best estimate of the price reasonably obtainable in the market at the date of valuation.

Council's Specialised Buildings were valued by Assetval a businee of Marsh Pty Ltd (Assetval) as at 30 June 2023. The methodology adopted by Australis Assetval is on an individually assessed (asset-by-asset) basis to determine which method is most appropriate.

Open Space/Recreational Assets - Fencing, shadesails, other recreational furniture

Valuation Techniques: 'Cost approach'

Inputs Used (Level 3): Dimensions, specifications, unit rates, useful life and asset condition.

Open space/recreational assets were valued as at 30 June 2021.

Valuations are based on dimensions, specifications and unit rates derived from indexed historical costs and from industry rates such as the 'Rawlinson's Australian Construction handbook'. A spatial information system and 7.5cm aerial imagery were used to accurately calculate asset dimensions.

Council officers undertook onsite inspections to verify asset location, type and to establish condition ratings for each asset to calculate the remaining life/fair value of each asset.

Council has indexed Open Space / Recreational Assets by the annual ABS Producer Price Index of 8.71% during the 2023 financial year to account for material increases in costs due to the high inflation experienced in 2022/23 financial year.

Roads - Road surface, pavement, formation, major earthworks

Valuation Techniques: 'Cost approach'

Inputs Used (Level 3): Unit rates, useful life, asset condition

Council's road infrastructure assets were last valued in-house on 30 June 2020. As per Paragraph 43 of AASB116, Council's roads infrastructure assets were segmented and componentised into the following categories (each representing a significant part of the overall asset):

- Road Surface
- Pavement Base Layer
- · Pavement Sub Base Layer
- Formation including Minor Culverts
- · Roadside Furniture (crash barriers & signs)

GPS logged to establish the length and extent of the network. Road terminuses (extent of Council maintenance activities) were taken as the measure of asset length. Recent works have been included from Works as Executed plans.

Seal widths (sealed roads) and running surface width (unsealed roads) were verified using aerial imagery and random field testing. Pavement widths are assumed to be equal to the seal width / running surface width, which was confirmed by random sampling of a range of road classifications across the Shire.

Formation widths for sealed and unsealed roads were established by random sampling in the field and from aerial imagery analysis of a range of road classifications and were demonstrated to be double the width of the pavement for sealed roads and 1.4 times the width of the surface for unsealed roads. Formation depth varies according to the Class of road, with urban areas assumed to be a greater depth, as urban roads tend to be on flood plains. Formation costs allow for the installation of drainage blankets over 20% of the road length and for 1.2 minor culverts per kilometre (based on the average number per kilometre across the Shire).

Unit rates for formation, pavement and sealing were based on recent Council works and validated against Rawlinson's Australian Construction handbook. Unit rates are assumed to be for an undulating topography, as this represents the majority of road corridors in the Shire. The slightly steeper grades are assumed to be countered by the substantially longer corridors of flat to slightly undulating topography.

Condition Assessment data was obtained from laser survey undertaken by the Australian Road Research Board (ARRB) in 2019/20 (sealed roads) and assessment by Council officers utilising the UnsealedRoads.com assessment methodology (unsealed roads). Condition data was used as a substitute for date of construction data to establish remaining lives. This was due to Council not having complete road construction / rehabilitation / initial sealing data.

Roadside furniture including crash barriers and signs were collated from the ARRB survey for sealed roads and by Council staff for unsealed roads. An average unit rate by length categories was applied to crash barriers (including guard rail and wire rope) to account for variations in the value of the various 'end treatments' used on guard rail. Condition ratings are per item, collated by Council staff using a standard Condition Rating Guide. Unit rates for signs are based on an assumed Type B size sign with one post, to provide an average cost, to account for multiple posts and multiple sign faces on a single post. The unit rate reflects the cost of recent council works. Condition ratings were supplied by ARRB for sealed road signs and by Council staff for unsealed roads.

Council has indexed all Road asset sub classes by the annual ABS Producer Price Index of 8.51% during the 2023 financial year to account for material increases in costs due to the high inflation experienced in 2022/23 financial year.

Bridges – Concrete bridges, Timber Bridges, Bridge sized culverts

Valuation Techniques: 'Cost approach'

Inputs Used (Level 3): Unit rates, useful life, asset condition, dimension and specifications (concrete/timber).

Council defines a bridge as a structure with a road centreline length of 6m or more and has inspected all Bridges and Major Culverts utilising a standardised Bridge Measurement Guide to determine the split between Bridges and Major Culverts, resulting in transfers into and out of the Bridge Asset Class.

Condition assessment for bridges was undertaken by professional bridge engineering companies for Timber bridges (Level 3 inspections) and by an experienced bridge 'ganger' for concrete bridges and other Council staff using Culvert Condition Assessment Guide for Culvert style bridges (Level 1 inspections, based on observed defects), but does not include core sampling or tensile testing of any components. Bridges constructed in the last 5 years have been assumed to be in Condition 1.

Bridge values were determined on the basis of a square metre (of deck) rate, based on a number of bridges Council has had built in the last five years.

Council has indexed Bridges by the annual ABS Producer Price Index of 8.51% during the 2023 financial year to account for material increases in costs due to the high inflation experienced in 2022/23 financial year.

Footpaths - Footways including cycleways

Valuation Techniques: 'Cost approach'

Inputs Used (Level 3): Unit rates, useful life, asset condition, dimensions and specifications (concrete/bitumen/pavers).

Footpaths assets lengths, widths and extents were verified using 7.5cm aerial imagery and field inspection. Condition Assessments were undertaken of the entire network by Council staff utilising a standardised Condition Assessment Guide. These inspections are undertaken 6 monthly in the Blayney and Millthorpe CBDs and annual across the full network.

Unit Rates for footpaths are derived from recent Council works, as Council has constructed significant lengths of footpath in recent years.

Council has indexed Footpaths by the annual ABS Producer Price Index of 8.51% during the 2023 financial year to account for material increases in costs due to the high inflation experienced in 2022/23 financial year.

Stormwater Drainage - includes pits and pipes

Valuation Techniques: 'Cost approach'

Inputs Used (Level 3): Unit rates, useful life, asset condition, dimensions and specifications

Council's register was developed using a combination of field observation and aerial imagery. The level of capture is estimated to be around 85% to 95%, as by its nature Urban Stormwater drainage is difficult to locate and Council does not have complete records of drainage installed. Pipe sizes have been estimated in some instances, as it is not possible to access all pipes.

Condition assessment was undertaken by Council staff using a standardised Condition Assessment Guide, with the condition of most pipes assumed from the condition of associated pits, due to a lack of accessibility.

Unit Rates for stormwater pits, pipes were derived from the Office of Water; NSW reference Rates Manual; Valuation of Water Supply, Sewerage and Stormwater Assets, Reinforced Concrete Box Culverts from recent council works and concrete lined drains from Rawlinsons Australian Construction Handbook. As with Kerb and Gutter, these rates do not take into account any allowance for the removal of existing (failed) stormwater assets.

Council has indexed Stormwater Drainage by the annual NSW Water and Sewer Reference Rate of 7.71% during the 2023 financial year to account for material increases in costs due to the high inflation experienced in 2022/23 financial year.

Major Earthworks - (transport asset class only)

Valuation Techniques: 'Cost approach'

Inputs Used (Level 3): Unit rates, dimensions and specifications

Major Earthworks have been captured through field surveys and Works as Executed plans for more recent works. Bulk earthworks do not include earthworks for buildings and within Parks and Gardens, as these are accounted for within those asset classes, where applicable.

Council has verified the extent of some of its major earthworks through the use of Drone Survey, resulting in changes in some existing estimates. The condition of major earthworks is assumed to be 1, as these are a very long life assets, which are not depreciated.

The Unit Rates for Major Earthworks are derived from recent Council works and have been compared with rates from the Rawlinsons Australian Construction Handbook.

Council has indexed Major Earthworks by the annual ABS Producer Price Index of 8.51% during the 2023 financial year to account for material increases in costs due to the high inflation experienced in 2022/23 financial year.

Major Culverts – Pipe Culverts, Reinforced Concrete Box Culverts

Valuation Techniques: 'Cost approach'

Inputs Used (Level 3): Unit rates, useful life, asset dimensions, asset condition

The location and condition of all Major Culverts has been verified by an extensive review by Council Officers, utilising standardised Condition Inspection Guides. Culverts of 450mm or less have not been valued separately due to their cost (purchase price and installation cost) and have been allowed for in the cubic metre rate for road formation.

Major Culverts have been normalised to align with Modern Engineering Equivalent Replacement Asset (MEERA) to standardise culvert sizes and interpolation was used to account for nonstandard sizes. They are valued as single, double, triple or quad

pipes / box culverts. Major Culverts do not include Bridge size (6m+ along road centre line) culverts, as these were valued in the Bridge Register.

Unit rates for culverts are derived from recent Council works and include materials (contract rates), excavation and nonlinear variation for multi cell culverts.

Council has indexed Major Culverts by the annual ABS Producer Price Index of 8.51% during the 2023 financial year to account for material increases in costs due to the high inflation experienced in 2022/23 financial year.

Kerb and Gutter - highback concrete, rollback concrete, median and 'splitter islands', bluestone and riverstone

Valuation Techniques: 'Cost approach'

Inputs Used (Level 3): Unit rates, useful life, asset dimensions, asset condition

The Kerb and Gutter asset register was developed using 7.5cm Aerial imagery for Blayney and the Villages. This data was verified with an inspection program to determine the accuracy and materials used. The bulk of Council's kerb and gutter network is concrete ('high back' or 'roll back'), however some kerb and gutter is constructed from bluestone or river stone. Median and 'splitter islands' are included in this asset sub class.

Condition assessment for Kerb and Gutter was collated by Council staff using a standardised Condition Assessment Guide.

Unit Rates were established on 'First Principles' and verified against a tender that Council had recently submitted for kerb and gutter works. Unit rates for the bluestone and river stone kerbs and gutters was also established on 'First Principles' and verified against recent 'reconstruction' works in Carcoar.

Unit rates for kerb and gutter are all based on 'Greenfields' costs and do not include any allowance of the removal of existing failed sections.

Council has indexed Kerb and Gutter assets by the annual ABS Producer Price Index of 8.51% during the 2023 financial year to account for material increases in costs due to the high inflation experienced in 2022/23 financial year.

Sewerage Network - Sewer pipes, pump stations, treatment plant, telemetry system, manholes

Valuation Techniques: 'Cost approach'

Inputs Used (Level 3): Unit rates, useful life, asset condition, dimensions and specifications

Council's Sewer Assets were valued by AUSTRALIS Asset Advisory Group as at 30 June 2022, based on current unit rates. T

Australis conducted a physical inspection of the ground-level facility assets in the system such as treatment plants, pumping stations and effluent reuse reservoir. Condition assessments of the Gravity Main Network were supplied by Council to Australis, being a combination of in-house and contractor inspections from 2017 to 2022, utilising the WSAA Conduit Inspection and Reporting Code for the differing age groupings of the pipe network.

The asset register was built using Council GIS data with modifications made to achieve the correct level of componentisation and to collect additional details regarding material and capacities of the assets. Council has further componentised the Sewer pipe network into a pipe and a conduit component to account for the contemporary practice of relining of pipes. It is anticipated that pipes can be relined at least twice generating an extension of the useful life of the conduit component.

Council has indexed Sewer assets by the annual NSW Water and Sewer Reference Rate of 7.71% during the 2023 financial year to account for material increases in costs due to the high inflation experienced in 2022/23 financial year.

#### **Swimming Pools**

Valuation Techniques: 'Cost approach'

Inputs Used (Level 3): Unit rates, useful life, asset condition, dimensions and specifications

Council's swimming pools were valued at fair value on 30th June 2023 in accordance with Australian Accounting Standards (Fair Value Methodology) and international valuation standards. 'Fair value' is the best estimate of the price reasonably obtainable in the market at the date of valuation.

Council's swimming pools were valued by Assetval a business of Marsh Pty Ltd (Assetval) The methodology adopted by Assetval is on an individually assessed (asset-by-asset) basis to determine which method is most appropriate.

Tip, Quarry & other remediation Assets - Reinstatement, rehabilitation and restoration

Valuation Techniques: 'Cost approach'

Inputs Used (Level 3): Unit rates, useful life, dimensions and specifications

It has been recognised that there will be significant costs associated with the closure and post closure management of the landfill, quarry and other remediation sites. Closure of the landfill and quarry sites will involve a wide range of activities including final capping of the landfill waste and site re-vegetation, monitoring of landfill gas, revision of the surface water management system and leachate management infrastructure to suit post-closure operation.

Valuations are based on actual timing of costs and future environmental management requirements.

#### Fair value measurements using significant unobservable inputs (level 3)

#### Significant unobservable valuation inputs used (for level 3 asset classes) and their relationship to fair value.

The following table summarises the quantitative information relating to the significant unobservable inputs used in deriving the various level 3 asset class fair values.

	Fair value (30/6/23)		
\$ '000	2023	Valuation technique/s	Unobservable inputs
Infrastructure, property	, plant and e	equipment	
Plant & Equipment	6,032	Cost Approach	<ul> <li>Gross Replacement Cost</li> <li>Remaining Useful Life</li> </ul>
Office Equipment	233	Cost Approach	<ul> <li>Gross Replacement Cost</li> <li>Remaining Useful Life</li> </ul>
Furniture & Fittings	143	Cost Approach	<ul> <li>Gross Replacement Cost</li> <li>Remaining Useful Life</li> </ul>
Operational Land	1,797	Market Approach	<ul> <li>Price per square metre</li> </ul>
Community Land	10,931	Market Approach - adjusted for restrictions	<ul> <li>NSW Valuer Generals Valuation (Unimproved Capital Value)</li> </ul>
Land under roads - (post 30/06/2008)	47	Market Approach	Price per square metre
Land Improvements - non depreciable	3,693	Cost Approach	• Unit Rates
Depreciable Land Improvements	4,955	Cost Approach	<ul> <li>Unit Rates</li> <li>Asset Condition</li> <li>Useful life</li> </ul>
Buildings – Specialised	27,128	Cost Approach & Market Approach	• Unit Rates • Asset Condition • Useful life
Buildings – Non Specialised	2,504	Cost Approach & Market Approach	• Unit Rates • Asset Condition • Useful life
Open Space/Recreation Assets	5,196	Cost Approach	<ul> <li>Unit Rates</li> <li>Asset Condition</li> <li>Useful life</li> </ul>
Roads	209,279	Cost Approach	Unit Rates     Asset Conditions     Useful Life
Bridges	26,915	Cost Approach	• Unit Rates • Asset Conditions • Useful Life
Footpaths	8,013	Cost Approach	• Unit Rates • Asset Conditions • Useful Life
Major Earthworks	15,163	Cost Approach	• Unit Rates
Stormwater Drainage	16,725	Cost Approach	<ul> <li>Unit Rates</li> <li>Asset Conditions</li> <li>Useful Life</li> </ul>

A 1996	Fair value (30/6/23)	Voluction to chaigue /o	
\$ '000	2023	Valuation technique/s	Unobservable inputs
Sewerage Network	26,283	Cost Approach	• Unit Rates • Useful Life • Asset Conditions
Swimming Pools	3,173	Cost Approach	<ul> <li>Unit Rates</li> <li>Asset Conditions</li> <li>Useful Life</li> </ul>
Waste facility, quarries & other remediation assets	667	Cost Approach	Discounted Future Cash Flow

A reconciliation of the movements in recurring fair value measurements allocated to Level 3 of the hierarchy is provided below:

	Operationa	al Land	Land Community Land			Depreciable land improvements		Building specialised	
\$ '000	2023	2022	2023	2022	2023	2022	2023	2022	
Opening balance	1,226	1,051	8,230	6,919	4,484	4,044	18,656	17,572	
Total gains or losses for the period									
Recognised in other comprehensive income – revaluation surplus	571	207	2,701	1,311	369	422	7,456	1,252	
Other movements							,		
Transfers from/(to) another									
asset class	-	_	-	_	-	20	12	_	
Purchases (GBV)	-	_	-	_	253	138	1,757	538	
Other adjustments and									
transfers	-	30	-	_	_	_	-	_	
Disposals (WDV)	-	(62)	_	_	_	(7)	(161)	(161)	
Depreciation and impairment	-	_	-	_	(151)	(133)	(592)	(545)	
Closing balance	1,797	1,226	10,931	8,230	4,955	4,484	27,128	18,656	

	Buildin		Open space/r asset		Roads		Pridaoo	
	non-speci						Bridges	
\$ '000	2023	2022	2023	2022	2023	2022	2023	2022
Opening balance	1,609	1,451	4,595	4,129	188,253	169,529	23,034	21,100
Total gains or losses for the period								
Recognised in other comprehensive income – revaluation surplus	906	205	385	386	15,719	17,471	1,813	2,247
Other movements					,		ŗ	
Transfers from/(to) another								
asset class	(8)	_	(4)	(20)	_	_	-	_
Purchases (GBV)	44	2	403	251	8,865	4,403	2,547	_
Other adjustments and					,	*	,	
transfers	-	_	-	_	-	_	-	_
Disposals (WDV)	-	_	(15)	(4)	(27)	(37)	(125)	_
Depreciation and impairment	(47)	(49)	(168)	(147)	(3,531)	(3,113)	(354)	(313)
Closing balance	2,504	1,609	5,196	4,595	209,279	188,253	26,915	23,034

	Footpaths		Major earthworks		Stormwater		Sewerage network	
\$ '000	2023	2022	2023	2022	2023	2022	2023	2022
Opening balance	7,421	6,060	13,974	12,610	15,211	13,417	24,917	19,355
Total gains or losses for the period								
Recognised in other								
comprehensive income – revaluation surplus	620	614	1,189	1,364	1,157	1,430	1,868	5,747
Other movements								
Purchases (GBV)	116	870	_	_	559	538	182	327
Other adjustments and								
transfers	-	_	-	_	-	_	-	-
Disposals (WDV)	-	(2)	-	_	(2)	_	(15)	(1)
Depreciation and impairment	(144)	(121)	-	_	(200)	(174)	(669)	(511)
Closing balance	8,013	7,421	15,163	13,974	16,725	15,211	26,283	24,917

	Plant and equipment		Office equi	pment	Furniture and fittings		Swimming pools	
	2023	2022	2023	2022	2023	2022	2023	2022
\$ '000		Restated						
Opening balance	6,339	7,476	302	341	163	128	4,111	4,202
Total gains or losses for the period								
Recognised in other comprehensive income – revaluation surplus	_	_	-	_	_	_	(855)	3
Other movements							, , ,	
Purchases (GBV) Other adjustments and	1,316	699	47	101	-	51	12	_
transfers	_	_	-	_	-	_	-	_
Disposals (WDV)	(351)	(539)	_	(37)	-	_	-	_
Depreciation and impairment	(1,272)	(1,297)	(116)	(103)	(20)	(16)	(95)	(94)
Closing balance	6,032	6,339	233	302	143	163	3,173	4,111

	Land improvements - non depreciable		Land under roads - (post 30/06/2008)		Remediation, rehabilitation & restoration		Total	
\$ '000	2023	2022	2023	2022	2023	2022	2023	2022
Opening balance	3,403	2,500	31	26	770	339	326,729	292,249
Recognised in other comprehensive income – revaluation surplus	290	523	_	5	_	_	34,189	33,187
Purchases (GBV)	-	380	16	_	-	505	16,117	8,803
Other adjustments and transfers	_	_	_	_	_	(17)	_	13
Disposals (WDV)	_	_	-	_	-	_	(696)	(850)
Depreciation and impairment		_		-	(103)	(57)	(7,462)	(6,673)
Closing balance	3,693	3,403	47	31	667	770	368,877	326,729

**Information relating to the transfers into and out of the level 3 fair valuation hierarchy includes:** For each FV hierarchy transfer into or out of level 3, please reference and list the details and reasons for the change here.

### Highest and best use

All of Council's non-financial assets are considered as being utilised for their highest and best use.

# E3-1 Contingencies

The following assets and liabilities do not qualify for recognition in the Statement of Financial Position, but their knowledge and disclosure is considered relevant to the users of Council's financial report.

#### LIABILITIES NOT RECOGNISED

#### 1. Guarantees

#### (i) Defined benefit superannuation contribution plans

Council is party to an Industry Defined Benefit Plan under the Local Government Superannuation Scheme, named The Local Government Superannuation Scheme – Pool B (the Scheme) which is a defined benefit plan that has been deemed to be a 'multi-employer fund' for purposes of AASB119 Employee Benefits for the following reasons:

- Assets are not segregated within the sub-group according to the employees of each sponsoring employer.

- The contribution rates have been the same for all sponsoring employers. That is, contribution rates have not varied for each sponsoring employer according to the experience relating to the employees of that sponsoring employer.

- Benefits for employees of all sponsoring employers are determined according to the same formulae and without regard to the sponsoring employer.

- The same actuarial assumptions are currently used in respect of the employees of each sponsoring employer.

Given the factors above, each sponsoring employer is exposed to the actuarial risks associated with current and former employees of other sponsoring employers, and hence shares in the associated gains and losses (to the extent that they are not borne by members).

#### Description of the funding arrangements.

Pooled Employers are required to pay future service employer contributions and past service employer contributions to the Fund.

The future service employer contributions were determined using the new entrant rate method under which a contribution rate sufficient to fund the total benefits over the working life-time of a typical new entrant is calculated. The current future service employer contribution rates are::

Division B	1.9 times member contributions for non-180 Point Members; Nil for 180 Point Members*
Division C	2.5% salaries
Division D	1.64 times member contributions

\* For 180 Point Members, Employers are required to contribute 8% of salaries for the year ending 30 June 2023 (increasing to 8.5% in line with the increase in the Superannuation Guarantee) to these members' accumulation accounts, which are paid in addition to members' defined benefits.

The past service contribution for each Pooled Employer is a share of the total past service contributions of \$20 million for 1 July 2022 to 31 December 2024, apportioned according to each employer's share of the accrued liabilities as at 30 June 2022. These past service contributions are used to maintain the adequacy of the funding position for the accrued liabilities.

The adequacy of contributions is assessed at each triennial actuarial investigation and monitored annually between triennials.

Description of the extent to which Council can be liable to the plan for other Council's obligations under the terms and conditions of the multi-employer plan

As stated above, each sponsoring employer (Council) is exposed to the actuarial risks associated with current and former employees of other sponsoring employers and hence shares in the associated gains and losses.

However, there is no relief under the Fund's trust deed for employers to walk away from their defined benefit obligations. Under limited circumstances, an employer may withdraw from the plan when there are no active members, on full payment of outstanding additional contributions. There is no provision for allocation of any surplus which may be present at the date of withdrawal of the Council.

There are no specific provisions under the Fund's trust deed dealing with deficits or surplus on wind-up.

There is no provision for allocation of any surplus which may be present at the date of withdrawal of an employer.

# E3-1 Contingencies (continued)

The amount of Council employer contributions to the defined benefit section of the Local Government Superannuation Scheme and recognised as an expense for the year ending 30 June 2023 was \$ 80,081.81. The last valuation of the Scheme was performed by fund actuary, Richard Boyfield, FIAA as at 30 June 2022.

The amount of additional contributions included in the total employer contribution advised above is \$32,975.04. Council's expected contribution to the plan for the next annual reporting period is \$81,597.00.

The estimated employer reserves financial position for the Pooled Employers at 30 June 2023 is:

Employer reserves only *	\$millions	Asset Coverage
Assets	2,290.9	
Past Service Liabilities	2,236.1	102.4%
Vested Benefits	2,253.6	101.7%

\* excluding member accounts and reserves in both assets and liabilities.

The share of any funding surplus or deficit that can be attributed to Council is 0.18%

Council's share of that deficiency cannot be accurately calculated as the Scheme is a mutual arrangement where assets and liabilities are pooled together for all member councils. For this reason, no liability for the deficiency has been recognised in Council's accounts. Council has a possible obligation that may arise should the Scheme require immediate payment to correct the deficiency.

The key economic long term assumptions used to calculate the present value of accrued benefits are:

Investment return	6.00% per annum
Salary inflation *	3.5% per annum
Increase in CPI	6.0% for FY22/23
	2.5% per annum thereafter

\* Plus promotional increases

The contribution requirements may vary from the current rates if the overall sub-group experience is not in line with the actuarial assumptions in determining the funding program; however, any adjustment to the funding program would be the same for all sponsoring employers in the Pooled Employers group.

Please note that the estimated employer reserves financial position above is a prelimnary calculation, and once all the relevant information has been received by the Funds Actuary, the final end of year review, which will be a triennial actuarial investigation will be completed by December 2023

#### (ii) Statewide Limited

Council is a member of Statewide Mutual, a mutual pool scheme providing liability insurance to local government.

Membership includes the potential to share in either the net assets or liabilities of the fund depending on its past performance. Council's share of the net assets or liabilities reflects Council's contributions to the pool and the result of insurance claims within each of the fund years.

The future realisation and finalisation of claims incurred but not reported to 30 June this year may result in future liabilities or benefits as a result of past events that Council will be required to fund or share in respectively.

#### (iii) StateCover Limited

Council is a member of StateCover Mutual Limited and holds a partly paid share in the entity.

StateCover is a company providing workers compensation insurance cover to the NSW local government industry and specifically Council.

Council has a contingent liability to contribute further equity in the event of the erosion of the company's capital base as a result of the company's past performance and/or claims experience or as a result of any increased prudential requirements from APRA.

These future equity contributions would be required to maintain the company's minimum level of net assets in accordance with its licence requirements.

# E3-1 Contingencies (continued)

#### (iv) Other guarantees

Council has provided no other guarantees other than those listed above.

#### 2. Other liabilities

#### (i) Third party claims

The Council is involved from time to time in various claims incidental to the ordinary course of business including claims for damages relating to its services.

Council believes that it is appropriately covered for all claims through its insurance coverage and does not expect any material liabilities to eventuate.

#### (ii) Potential land acquisitions due to planning restrictions imposed by Council

Council has classified a number of privately owned land parcels as local open space or bushland.

As a result, where notified in writing by the various owners, Council will be required to purchase these land parcels.

At reporting date, reliable estimates as to the value of any potential liability (and subsequent land asset) from such potential acquisitions has not been possible.

#### ASSETS NOT RECOGNISED

#### (i) Land under roads

As permitted under AASB 1051, Council has elected not to bring to account land under roads that it owned or controlled up to and including 30/6/08.

#### (ii) Infringement notices/fines

Fines and penalty income, the result of Council issuing infringement notices is followed up and collected by the Infringement Processing Bureau.

Council's revenue recognition policy for such income is to account for it as revenue on receipt.

Accordingly, at year end, there is a potential asset due to Council representing issued but unpaid infringement notices.

Due to the limited information available on the status, value and duration of outstanding notices, Council is unable to determine the value of outstanding income.

# F People and relationships

F1 Related party disclosures

# F1-1 Key management personnel (KMP)

Key management personnel (KMP) of the council are those persons having the authority and responsibility for planning, directing and controlling the activities of the council, directly or indirectly.

The aggregate amount of KMP compensation included in the Income Statement is:

\$ '000	2023	2022
Compensation:		
Short-term benefits	1,013	953
Post-employment benefits	81	78
Other long-term benefits	117	67
Total	1,211	1,098

### Other transactions with KMP and their related parties

Council has determined that transactions at arm's length between KMP and Council as part of Council delivering a public service objective (e.g. access to library or Council swimming pool by KMP) will not be disclosed.

Nature of the transaction \$ '000	Ref	Transactions during the year	Outstanding balances including commitments	Terms and conditions	Impairment provision on outstanding balances	Impairment expense
2023						
Catering	1	6	-	Paid on invoice	_	_
Donations & Financial Assistance Grants	2	4	-	Paid on completion of works	-	-
Supply of water	3	165	-	Payable by instalment date	-	-
Supply of materials and consumables	4	8	-	Paid on invoice	-	-
2022						
Catering	1	6	_	Paid on invoice	_	_
Donations & Financial Assistance Grants	2	7	_	Paid on completion of works	_	_
Supply of water	3	104	_	Payable by instalment date	_	_
Supply of materials and consumables	4	25	_	Paid on invoice	_	_

# F1-1 Key management personnel (KMP) (continued)

- 1 Catering for training and meetings of Council were supplied by related parties of a number of KMP's
- 2 Council have donated funds to local not for profit organisations for community projects where a number of KMP's are members
- 3 A KMP is the Chair of a joint organisation (County Council) who supplies water to Council Facilities
- 4 Council has procured materials and consumables from a supplier who is a related party of a KMP of Council.

# F1-2 Councillor and Mayoral fees and associated expenses

\$ '000	2023	2022
The aggregate amount of Councillor and Mayoral fees and associated expenses included in materials and services expenses in the Income Statement are:		
Mayoral fee	28	26
Councillors' fees	88	83
Other Councillors' expenses (including Mayor)	35	19
Superannuation	12	_
Total	163	128

# F2 Other relationships

# F2-1 Audit fees

\$ '000	2023	2022
During the year, the following fees were incurred for services provided by the auditor of Council, related practices and non-related audit firms		

### Auditors of the Council - NSW Auditor-General:

(i) Audit and other assurance services Audit and review of financial statements	50	40
Remuneration for audit and other assurance services	50	46
Remuneration for audit and other assurance services	50	46
(ii) Non-assurance services		
Remuneration advice	<u> </u>	3
Remuneration for non-assurance services	-	3
Total Auditor-General remuneration	50	49
Non NSW Auditor-General audit firms		
(ii) Non-assurance services		
Internal Audit	39	34
Remuneration for non-assurance services	39	34
Total remuneration of non NSW Auditor-General audit firms	39	34
Total audit fees	89	83

# G Other matters

# G1-1 Statement of Cash Flows information

# Reconciliation of net operating result to cash provided from operating activities

\$ '000	2023	2022 Restated
Net operating result from Income Statement	11,599	9,637
Add / (less) non-cash items:	,	,
Depreciation and amortisation	7,514	6,738
(Gain) / loss on disposal of assets	229	(54)
Non-cash capital grants and contributions	(373)	(865)
Unwinding of discount rates on reinstatement provisions	52	(101)
Share of net (profits)/losses of associates/joint ventures using the equity method	(397)	(63)
Movements in operating assets and liabilities and other cash items:		
(Increase) / decrease of receivables	241	(544)
Increase / (decrease) in provision for impairment of receivables	-	(116)
(Increase) / decrease of inventories	(18)	121
(Increase) / decrease of other current assets	55	(65)
(Increase) / decrease of contract asset	(1,410)	(1,795)
Increase / (decrease) in payables	409	23
Increase / (decrease) in accrued interest payable	(3)	(3)
Increase / (decrease) in other accrued expenses payable	7	_
Increase / (decrease) in other liabilities	115	(31)
Increase / (decrease) in contract liabilities	5,938	(171)
Increase / (decrease) in employee benefit provision	(187)	(27)
Increase / (decrease) in other provisions	15	487
Net cash flows from operating activities	23,786	13,171

# G2-1 Commitments

### Capital commitments (exclusive of GST)

\$ '000	2023	2022

Capital expenditure committed for at the reporting date but not recognised in the financial statements as liabilities:

Property, plant and equipment		
Road infrastructure	1,342	1,341
Total commitments	1,342	1,341
These expenditures are payable as follows:		
Within the next year	1,342	1,341
Total payable	1,342	1,341
Sources for funding of capital commitments:		
Future grants and contributions	202	1,132
Unexpended grants	1,140	128
Internally restricted reserves		81
Total sources of funding	1,342	1,341

#### **Details of capital commitments**

Council entered into a contract for the design and construction of the Belubula Way Bridge over Icely Creek in November 2022 scheduled for completion in 2023/24. A contract was also entered into for design and construction of 3 x carparks at King George Oval also now scheduled for completion in 2023/24.

# G3 Changes from prior year statements

### G3-1 Correction of errors

#### Infrastructure, property, plant and equipment (IPPE)

Consistent with Council's policy 05G Recognition of Rural Fire Service Assets Policy, Council did not previously recognise any RFS Red Fleet assets.

Council rescinded the above Policy on 15 August 2023 and subsequently determined to recognise RFS Red Fleet Assets resulting in a correction to the 2021/22 financial statements. These errors have been restated as at 1 July 2021 against the balances of IPPE and accumulated surplus.

	30 June 2022 \$'000	
Net carrying amount	974	
Depreciation expense	216	216

### Changes to the opening Statement of Financial Position at 1 July 2021

### **Statement of Financial Position**

\$ '000	Original Balance 1 July 2021	Impact Increase/ (decrease)	Restated Balance 1 July 2021	
Infrastructure, property, plant and equipment	296,774	1,190	297,964	
Total non-current assets	327,232	1,190	328,422	
Total assets	350,125	1,190	351,315	
Net assets	334,593	1,190	335,783	
Accumulated surplus	157,485	1,190	158,675	
Total equity	334,593	1,190	335,783	

#### Adjustments to the comparative figures for the year ended 30 June 2022

### **Statement of Financial Position**

\$ '000	Original Balance 30 June 2022	Impact Increase/ (decrease)	Restated Balance 30 June 2022	
Infrastructure, property, plant and equipment	337,346	974	338,320	
Total non-current assets	368,049	974	369,023	
Total assets	392,964	974	393,938	
Net assets	377,877	974	378,851	
Accumulated surplus	167,548	974	168,522	
Total equity	377,877	974	378,851	

# G3-1 Correction of errors (continued)

### **Income Statement**

\$ '000	Original Balance 30 June 2022	Impact Increase/ (decrease)	Restated Balance 30 June 2022
Depreciation	6,522	216	6,738
Total expenses from continuing operations	19,656	216	19,872
Net operating result for the year	9,853	(216)	9,637

### Statement of Comprehensive Income

\$ '000	Original Balance 30 June 2022	Impact Increase/ (decrease)	Restated Balance 30 June 2022	
Net operating result for the year	9,853	(216)	9,637	
Total comprehensive income for the year	43,284	(216)	43,068	

# G4 Statement of developer contributions as at 30 June 2023

# G4-1 Summary of developer contributions

Opening		Contributions received during the year		Interest and	Interest and		Held as	Cumulative s balance of internal	
\$ '000	balance at 1 July 2022	Cash	Non-cash Land	Non-cash Other	investment income earned	Amounts expended	Internal borrowings	restricted asset at 30 June 2023	borrowings (to)/from
Local infrastructure fund	1,032	521	-	-	52	(73)	-	1,532	-
S7.11 contributions – under a plan	1,032	521	-	-	52	(73)	-	1,532	-
Future Sewerage Infrastructure									
Contributions	200	106	-	-	13	-	-	319	-
S64 contributions	997	266	-	-	46	-	-	1,309	-
Total contributions	2,229	893	-	_	111	(73)	_	3,160	-

Under the *Environmental Planning and Assessment Act 1979*, Council has significant obligations to provide Section 7.11 (contributions towards provision or improvement of amenities or services) infrastructure in new release areas. It is possible that the funds contributed may be less than the cost of this infrastructure, requiring Council to borrow or use general revenue to fund the difference.

# G4-2 Developer contributions by plan

	Opening	Contributio	ns received during the year		Interest and			Held as	Cumulative balance of internal
\$ '000	balance at 1 July 2022	Cash	Non-cash Land	Non-cash Other	investment income earned	Amounts expended	Internal borrowings	restricted asset at 30 June 2023	borrowings (to)/from
CONTRIBUTION PLAN NUMBER	<ul> <li>Local infrastructure fund</li> </ul>								
Local infrastructure fund	1,032	521	-	-	52	(73)		1,532	
Total	1,032	521	_	-	52	(73)		1,532	

# G4-3 Contributions not under plans

Future Infrastructure Subsidy									
Sewerage services	200	106	-	-	13	-	-	319	-
Total	200	106	-	-	13	-		319	_

# G4-4 S64 contributions

S64 contributions									
Sewerage services	997	266	-	-	46	-	-	1,309	-
Total	997	266	-	-	46	_	_	1,309	_

# G5 Statement of performance measures

# G5-1 Statement of performance measures – consolidated results

	Amounts	Indicator	Indic	ators	Benchmark
			Restated		
\$ '000	2023	2023	2022	2021	
1. Operating performance ratio					
Total continuing operating revenue excluding					
capital grants and contributions less operating					
expenses <sup>1, 2</sup>	988	4.51%	(1.96)%	(3.74)%	> 0.00%
Total continuing operating revenue excluding capital grants and contributions <sup>1</sup>	21,921				
2. Own source operating revenue ratio					
Total continuing operating revenue excluding all					
grants and contributions <sup>1</sup>	15,464	47.78%	47.90%	57.54%	> 60.00%
Total continuing operating revenue <sup>1</sup>	32,364				
3. Unrestricted current ratio					
Current assets less all external restrictions	14,687	5.00	4.07	0.00	. 4 50
Current liabilities less specific purpose liabilities	2,588	5.68x	4.67x	3.86x	> 1.50x
4. Debt service cover ratio					
Operating result before capital excluding interest					
and depreciation/impairment/amortisation 1	8,775	9.55x	8.44x	7.26x	> 2.00x
Principal repayments (Statement of Cash Flows)	919	9.55X	0.44X	7.20X	2.00X
plus borrowing costs (Income Statement)					
5. Rates and annual charges outstanding					
percentage					
Rates and annual charges outstanding	154	1.24%	1.58%	1.46%	< 10.00%
Rates and annual charges collectable	12,420	1.2470	1.0070	1.4070	\$ 10.0070
6. Cash expense cover ratio					
Current year's cash and cash equivalents plus all					
term deposits	29,271	22.65	15.97	17.23	> 3.00
Monthly payments from cash flow of operating and financing activities	1,293	months	months	months	months

(1) Excludes fair value increments on investment properties, reversal of revaluation decrements, reversal of impairment losses on receivables, net gain on sale of assets and net share of interests in joint ventures and associates using the equity method and includes pensioner rate subsidies

(2) Excludes impairment/revaluation decrements of IPPE, fair value decrements on investment properties, net loss on disposal of assets and net loss on share of interests in joint ventures and associates using the equity method

# G5-2 Statement of performance measures by fund

	General Ir	dicators <sup>3</sup>	Sewer Indicators		Benchmark
		Restated			
\$ '000	2023	2022	2023	2022	
1. Operating performance ratio					
Total continuing operating revenue excluding capital grants and contributions less operating expenses <sup>1,2</sup>					
Total continuing operating revenue excluding capital grants and contributions <sup>1</sup>	- 4.33%	(2.11)%	6.39%	(0.30)%	> 0.00%
2. Own source operating revenue ratio					
Total continuing operating revenue excluding capital grants and contributions <sup>1</sup>					
Total continuing operating revenue 1	- 45.13%	45.54%	82.97%	78.64%	> 60.00%
3. Unrestricted current ratio					
Current assets less all external restrictions					
Current liabilities less specific purpose liabilities	— 5.68x	4.67x	34.44x	99.07x	> 1.50x
4. Debt service cover ratio					
Operating result before capital excluding interest and depreciation/impairment/amortisation <sup>1</sup>					
Principal repayments (Statement of Cash Flows) plus borrowing costs (Income Statement)	— 9.54x	8.04x	9.66x	16.64x	> 2.00x
5. Rates and annual charges outstanding percentage					
Rates and annual charges outstanding	— 1.08%	1.44%	2.49%	2.66%	< 10.00%
Rates and annual charges collectable	1.00 /0	1.4470	2.4070	2.0070	10.0070
6. Cash expense cover ratio					
Current year's cash and cash equivalents plus all term deposits	17.69	11.05	85.74	103.80	> 3.00
Monthly payments from cash flow of operating and financing activities	months	months	months	months	months

(1) - (2) Refer to Notes at Note G6-1 above.

(3) General fund refers to all of Council's activities except for its sewer activities which are listed separately.

# H Additional Council disclosures (unaudited)

# H1-1 Council information and contact details

Principal place of business: 91 Adelaide Street Blayney NSW 2799

#### **Contact details**

Mailing Address: PO Box 62 Blayney NSW 2799

Internet:www.blayney.nsw.gov.auEmail:council@blayney.nsw.gov.au

Officers

General Manager M.Dicker

Responsible Accounting Officer T.Irlam

Public Officer A. Franze

#### Auditors

Auditor General New South Wales Level 19 Tower 2 Darling Park 201 Sussex Street SYDNEY NSW 2000 **Opening hours:** 9:30am to 4:00pm Monday to Friday

Elected members Mayor Cr. S.J. Ferguson

**Deputy Mayor** Cr. D Somervaille

Councillors Cr. A Ewin Cr. C Gosewisch Cr. J Newstead Cr. M Pryse Jones Cr. B Reynolds



# **INDEPENDENT AUDITOR'S REPORT**

### Report on the general purpose financial statements

### **Blayney Shire Council**

To the Councillors of Blayney Shire Council

# Opinion

I have audited the accompanying financial statements of Blayney Shire Council (the Council), which comprise the Statement by Councillors and Management, the Income Statement and Statement of Comprehensive Income for the year ended 30 June 2023, the Statement of Financial Position as at 30 June 2023, the Statement of Changes in Equity and Statement of Cash Flows for the year then ended and notes comprising a summary of significant accounting policies and other explanatory information.

In my opinion:

- the Council's accounting records have been kept in accordance with the requirements of the *Local Government Act 1993*, Chapter 13, Part 3, Division 2 (the Division)
- the financial statements:
  - have been prepared, in all material respects, in accordance with the requirements of this Division
  - are consistent with the Council's accounting records
  - present fairly, in all material respects, the financial position of the Council as at 30 June 2023, and of its financial performance and its cash flows for the year then ended in accordance with Australian Accounting Standards
- all information relevant to the conduct of the audit has been obtained
- no material deficiencies in the accounting records or financial statements have come to light during the audit.

My opinion should be read in conjunction with the rest of this report.

# **Basis for Opinion**

I conducted my audit in accordance with Australian Auditing Standards. My responsibilities under the standards are described in the 'Auditor's Responsibilities for the Audit of the Financial Statements' section of my report.

I am independent of the Council in accordance with the requirements of the:

- Australian Auditing Standards
- Accounting Professional and Ethical Standards Board's APES 110 'Code of Ethics for Professional Accountants (including Independence Standards)' (APES 110).

Parliament promotes independence by ensuring the Auditor-General and the Audit Office of New South Wales are not compromised in their roles by:

- providing that only Parliament, and not the executive government, can remove an Auditor-General
- mandating the Auditor-General as auditor of councils
- precluding the Auditor-General from providing non-audit services.

I have fulfilled my other ethical responsibilities in accordance with APES 110.

I believe the audit evidence I have obtained is sufficient and appropriate to provide a basis for my audit opinion.

### **Other Information**

The Council's annual report for the year ended 30 June 2023 includes other information in addition to the financial statements and my Independent Auditor's Report thereon. The Councillors are responsible for the other information. At the date of this Independent Auditor's Report, the other information I have received comprise the special purpose financial statements and Special Schedules (the Schedules).

My opinion on the financial statements does not cover the other information. Accordingly, I do not express any form of assurance conclusion on the other information. However, as required by the *Local Government Act 1993*, I have separately expressed an opinion on the special purpose financial statements and Special Schedule - Permissible income for general rates.

In connection with my audit of the financial statements, my responsibility is to read the other information and, in doing so, consider whether the other information is materially inconsistent with the financial statements or my knowledge obtained in the audit, or otherwise appears to be materially misstated.

If, based on the work I have performed, I conclude there is a material misstatement of the other information, I must report that fact.

I have nothing to report in this regard.

### The Councillors' Responsibilities for the Financial Statements

The Councillors are responsible for the preparation and fair presentation of the financial statements in accordance with Australian Accounting Standards and the *Local Government Act 1993*, and for such internal control as the Councillors determine is necessary to enable the preparation and fair presentation of the financial statements that are free from material misstatement, whether due to fraud or error.

In preparing the financial statements, the Councillors are responsible for assessing the Council's ability to continue as a going concern, disclosing, as applicable, matters related to going concern and using the going concern basis of accounting.

### Auditor's Responsibilities for the Audit of the Financial Statements

My objectives are to:

- obtain reasonable assurance about whether the financial statements as a whole are free from material misstatement, whether due to fraud or error
- issue an Independent Auditor's Report including my opinion.

Reasonable assurance is a high level of assurance, but does not guarantee an audit conducted in accordance with Australian Auditing Standards will always detect material misstatements. Misstatements can arise from fraud or error. Misstatements are considered material if, individually or in aggregate, they could reasonably be expected to influence the economic decisions users take based on the financial statements.

A description of my responsibilities for the audit of the financial statements is located at the Auditing and Assurance Standards Board website at: <a href="http://www.auasb.gov.au/auditors\_responsibilities/ar4.pdf">www.auasb.gov.au/auditors\_responsibilities/ar4.pdf</a>. The description forms part of my auditor's report.

The scope of my audit does not include, nor provide assurance:

- that the Council carried out its activities effectively, efficiently and economically
- on the Original Budget information included in the Income Statement, Statement of Cash Flows, and Note B5-1 'Material budget variations
- on the Special Schedules. A separate opinion has been provided on Special Schedule Permissible income for general rates
- about the security and controls over the electronic publication of the audited financial statements on any website where they may be presented
- about any other information which may have been hyperlinked to/from the financial statements.

Farisha Ali Delegate of the Auditor-General for New South Wales

31 October 2023 SYDNEY



Cr Scott Ferguson Mayor Blayney Shire Council PO Box 62 Blayney NSW 2799

 Contact:
 Farisha Ali

 Phone no:
 02 9275 7373

 Our ref:
 R008-16585809-46262

31 October 2023

Dear Mayor

# Report on the Conduct of the Audit

### for the year ended 30 June 2023

# **Blayney Shire Council**

I have audited the general purpose financial statements (GPFS) of the Blayney Shire Council (the Council) for the year ended 30 June 2023 as required by section 415 of the *Local Government Act 1993* (the Act).

I expressed an unmodified opinion on the Council's GPFS.

This Report on the Conduct of the Audit (the Report) for the Council for the year ended 30 June 2023 is issued in accordance with section 417 of the Act. This Report should be read in conjunction with my audit opinion on the GPFS issued under section 417(2) of the Act.

# **INCOME STATEMENT**

# **Operating result**

	2023	2022*	Variance
	\$m	\$m	%
Rates and annual charges revenue	12.2	11.8	3.4
Grants and contributions revenue	16.9	15.3	10.4
Operating result from continuing operations	11.6	9.6	20.8
Net operating result before capital grants and contributions	1.2	(0.2)	700.0

\* The 2022 comparatives have been restated to correct a prior period error. Note G3-1 of the financial statements provides details of the prior period error

Rates and annual charges revenue (\$12.2 million) increased by \$0.4 million (3.4 percent) in 2022–23 due to the approved rate peg increase of 2.5 percent. Additionally, council received an increase in sewerage charges, and waste management services revenue as well as a small uplift to the council's special mining rate.

Grants and contributions revenue (\$16.9 million) increased by \$1.6 million (10.4 percent) in 2022–23 due to:

- increase of \$0.5 million of developer contributions recognised during the year
- increase of \$1.1 million of grants recognised received for bushfire and emergency services, transport other roads and bridges funding, stronger country communities, and tourism
- receiving 95 percent of the financial assistance grants for 2023-24 in advance (75 percent in 2021-22)

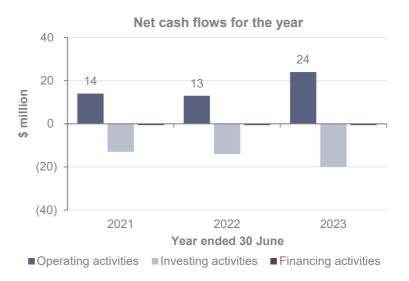
The Council's operating result from continuing operations (\$11.6 million including depreciation, amortisation, and impairment expense of \$7.5 million) was \$2.0 million higher than the 2021–22 result.

The net operating result before capital grants and contributions (\$1.2 million) was \$1.4 million higher than the 2021–22 result. This was primarily the result of an increase in interest earnt from investments, rates and annual charges as well as User fees and charges. There was also a small decrease in Employee benefits and oncosts.

# STATEMENT OF CASH FLOWS

Cash balances increased due to the following factors:

- receiving 95 percent of the 2023-24 financial assistance grant in advance
- a significant increase in Grants and Contributions predominantly for roads and bridges
- a slight reduction in payments to employees compared to the prior year
- a small increase in developer contributions
- a small increase in the distribution from Upper Macquarie County Council and Central Tablelands Water



# **FINANCIAL POSITION**

### **Cash and investments**

Cash and investments	2023	2022	Commentary
	\$m	\$m	
Total cash, cash equivalents and investments	29.3	20.3	Externally restricted balances comprise mainly of unexpended grants, developer contributions and sewer funds.
Restricted and allocated cash, cash equivalents, and investments:			Internal allocations are determined by council policies or decisions for forward plans, which are subject to change.
External restrictions	20.3	13.1	-
Internal allocations	8.8	7.1	

### Debt

At 30 June 2023, Council had:

- \$5.9 million in secured loans (\$6.6 million in 2021-22), secured against Council's general rating income
- access to a \$50,000 approved overdraft facility, unused as at 30 June 2023, and
- a \$40,000 credit card facility, with (\$5,000 drawn down and \$35,000 unused as at 30 June 2023).

# PERFORMANCE

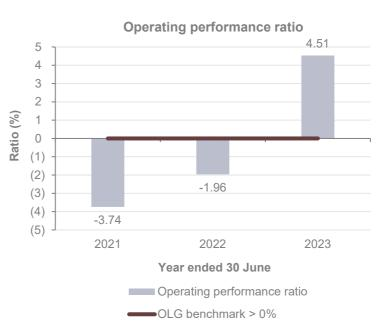
### **Performance measures**

The following section provides an overview of the Council's performance against the performance measures and performance benchmarks set by the Office of Local Government (OLG) within the Department of Planning and Environment.

### **Operating performance ratio**

The Council exceeded the benchmark for the current reporting period.

The 'operating performance ratio' measures how well council contained operating expenditure within operating revenue (excluding capital grants and contributions, fair value adjustments, and reversal of revaluation decrements). The benchmark set by OLG is greater than zero per cent.



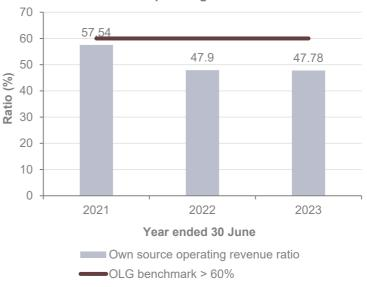
### Own source operating revenue ratio

The Council did not meet the benchmark for the current reporting period.

The high level of grants and contributions received by Council during the year has seen this ratio continue to remain below the benchmark set by the OLG. Council's own source operating revenue has remained consistent in terms of dollar value.

The 'own source operating revenue ratio' measures the council's fiscal flexibility and the degree to which it relies on external funding sources such as operating grants and contributions. The benchmark set by OLG is greater than 60 per cent.

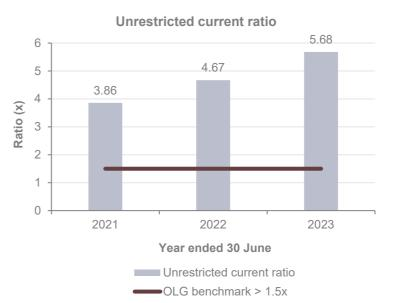
### Own source operating revenue ratio



### **Unrestricted current ratio**

The Council continues to exceed the benchmark for the current reporting period.

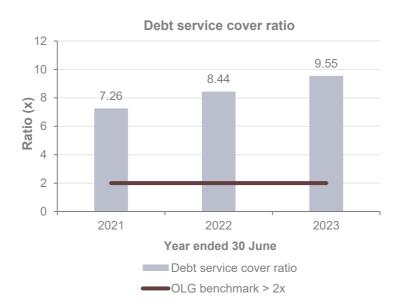
The 'unrestricted current ratio' is specific to local government and represents council's ability to meet its short-term obligations as they fall due. The benchmark set by OLG is greater than 1.5 times.



#### Debt service cover ratio

The Council continues to exceed the benchmark for the current reporting period.

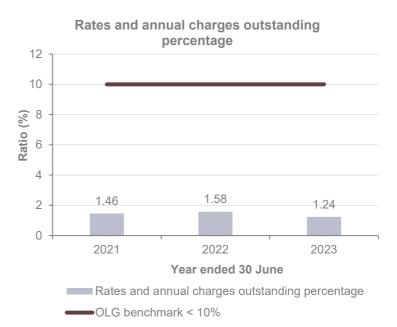
The 'debt service cover ratio' measures the operating cash to service debt including interest, principal, and lease payments. The benchmark set by OLG is greater than two times.



### Rates and annual charges outstanding percentage

The Council continues to effectively manage its recovery, maintaining a ratio that (has exceeded the OLG benchmark for the current reporting period) and is well below the benchmark for rural councils.

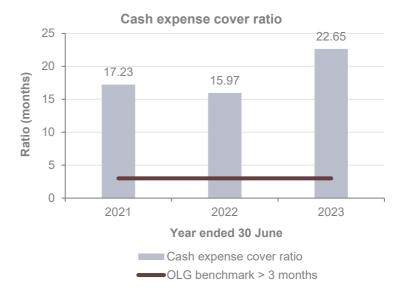
The 'rates and annual charges outstanding percentage' assesses the impact of uncollected rates and annual charges on council's liquidity and the adequacy of debt recovery efforts. The benchmark set by OLG is less than 10 per cent for regional and rural councils.



### Cash expense cover ratio

The Council continues to exceed the benchmark for the current reporting period.

This liquidity ratio indicates the number of months the council can continue paying for its immediate expenses without additional cash inflow. The benchmark set by OLG is greater than three months.



### Infrastructure, property, plant and equipment renewals

Council renewed \$5.8 million of infrastructure, property, plant, and equipment during the 2022-23 financial year. This was mainly spent on roads, and bridges during the financial year. A further \$2.5 million was spent on new assets including roads, open or recreational spaces and specialised buildings.

# **OTHER MATTERS**

# Legislative compliance

My audit procedures did not identify any instances of non-compliance with legislative requirements or a material deficiency in the Council's accounting records or financial statements. The Council's:

- accounting records were maintained in a manner and form to allow the GPFS to be prepared and effectively audited, and
- staff provided all accounting records and information relevant to the audit.

Farisha Ali Audit Leader, Financial Audit

Delegate of the Auditor-General for New South Wales

# **Blayney Shire Council**

SPECIAL PURPOSE FINANCIAL STATEMENTS for the year ended 30 June 2023



# **Blayney Shire Council**

### **Special Purpose Financial Statements**

for the year ended 30 June 2023

Contents	Page
Statement by Councillors and Management	3
Special Purpose Financial Statements:	
Income Statement of sewerage business activity	4
Statement of Financial Position of water supply business activity Statement of Financial Position of sewerage business activity	n/a 5
Note – Significant Accounting Policies	6
Auditor's Report on Special Purpose Financial Statements	9

### Background

- i. These Special Purpose Financial Statements have been prepared for the use by both Council and the Office of Local Government in fulfilling their requirements under National Competition Policy.
- ii. The principle of competitive neutrality is based on the concept of a 'level playing field' between persons/entities competing in a market place, particularly between private and public sector competitors.

Essentially, the principle is that government businesses, whether Commonwealth, state or local, should operate without net competitive advantages over other businesses as a result of their public ownership.

iii. For Council, the principle of competitive neutrality and public reporting applies only to declared business activities.

These include (a) those activities classified by the Australian Bureau of Statistics as business activities being water supply, sewerage services, abattoirs, gas production and reticulation, and (b) those activities with a turnover of more than \$2 million that Council has formally declared as a business activity (defined as Category 1 activities).

iv. In preparing these financial statements for Council's self-classified Category 1 businesses and ABS-defined activities, councils must (a) adopt a corporatisation model and (b) apply full cost attribution including tax-equivalent regime payments and debt guarantee fees (where the business benefits from Council's borrowing position by comparison with commercial rates).

### Blayney Shire Council

Special Purpose Financial Statements for the year ended 30 June 2023

Statement by Councillors and Management

# Statement by Councillors and Management made pursuant to the Local Government Code of Accounting Practice and Financial Reporting

The attached special purpose financial statements have been prepared in accordance with:

- NSW Government Policy Statement, Application of National Competition Policy to Local Government
- Division of Local Government Guidelines, Pricing and Costing for Council Businesses: A Guide to Competitive Neutrality
- The Local Government Code of Accounting Practice and Financial Reporting
- Sections 3 and 4 of the NSW Department of Planning and Environment, Water's Regulatory and assurance framework for local water utilities.

To the best of our knowledge and belief, these statements:

- · present fairly the operating result and financial position for each of Council's declared business activities for the year,
- · accord with Council's accounting and other records; and
- present overhead reallocation charges to the water and sewerage businesses as fair and reasonable.

We are not aware of any matter that would render these statements false or misleading in any way.

Signed in accordance with a resolution of Council made on 29 August 2023.

Cr. S.J. Ferguson Mayor 29 August 2023

M.Dicker General Manager 29 August 2023

Cr. D. Somervaille Deputy Mayor 29 August 2023

T.Irlam Responsible Accounting Officer 29 August 2023

### Income Statement of sewerage business activity

for the year ended 30 June 2023

\$ '000	2023	2022
Income from continuing operations		
Access charges	1,446	1,354
User charges	149	145
Liquid trade waste charges	52	78
Interest and investment income	248	34
Grants and contributions provided for operating purposes	14	14
Net gain from the disposal of assets	(15)	16
Other income		19
Total income from continuing operations	1,894	1,660
Expenses from continuing operations		
Employee benefits and on-costs	240	258
Borrowing costs	31	36
Materials and services	795	801
Depreciation, amortisation and impairment	702	568
Other expenses	5	2
Total expenses from continuing operations	1,773	1,665
Surplus (deficit) from continuing operations before capital amounts	121	(5)
Grants and contributions provided for capital purposes	372	433
Surplus (deficit) from continuing operations after capital amounts	493	428
Surplus (deficit) from all operations before tax	493	428
Less: corporate taxation equivalent (25%) [based on result before capital]	(30)	
Surplus (deficit) after tax	463	428
Plus accumulated surplus	10,128	9,699
<ul> <li>Corporate taxation equivalent</li> </ul>	30	
Closing accumulated surplus	10,621	10,127
Return on capital %	0.5%	0.1%
Subsidy from Council	968	938
Calculation of dividend payable:		
Surplus (deficit) after tax	463	428
Less: capital grants and contributions (excluding developer contributions)	(372)	(433)
Surplus for dividend calculation purposes	91	_
Potential dividend calculated from surplus	45	_

### Statement of Financial Position of sewerage business activity

as at 30 June 2023

\$ '000	2023	2022
ASSETS		
Current assets		
Cash and cash equivalents	1,659	649
Investments	6,408	6,349
Receivables	26	36
Total current assets	8,093	7,034
Non-current assets		
Infrastructure, property, plant and equipment	27,854	26,468
Total non-current assets	27,854	26,468
Total assets	35,947	33,502
LIABILITIES		
Current liabilities		
Payables	171	12
Borrowings	64	59
Total current liabilities	235	71
Non-current liabilities		
Borrowings	292	356
Total non-current liabilities	292	356
Total liabilities	527	427
Net assets	35,420	33,075
EQUITY		
Accumulated surplus	10,621	10,127
Revaluation reserves	24,799	22,948
Total equity	35,420	33,075

### Note - Significant Accounting Policies

A statement summarising the supplemental accounting policies adopted in the preparation of the special purpose financial statements (SPFS) for National Competition Policy (NCP) reporting purposes follows.

These financial statements are SPFS prepared for use by Council and the Office of Local Government. For the purposes of these statements, the Council is a non-reporting not-for-profit entity.

The figures presented in these special purpose financial statements have been prepared in accordance with the recognition and measurement criteria of relevant Australian Accounting Standards, other authoritative pronouncements of the Australian Accounting Standards Board (AASB) and Australian Accounting Interpretations.

The disclosures in these special purpose financial statements have been prepared in accordance with the *Local Government Act 1993* (Act), the *Local Government (General) Regulation 2021* (Regulation) and the Local Government Code of Accounting Practice and Financial Reporting.

The statements are prepared on an accruals basis. They are based on historic costs and do not take into account changing money values or, except where specifically stated, fair value of non-current assets. Certain taxes and other costs, appropriately described, have been imputed for the purposes of the National Competition Policy.

The Statement of Financial Position includes notional assets/liabilities receivable from/payable to Council's general fund. These balances reflect a notional intra-entity funding arrangement with the declared business activities.

#### **National Competition Policy**

Council has adopted the principle of 'competitive neutrality' in its business activities as part of the National Competition Policy which is being applied throughout Australia at all levels of government. The framework for its application is set out in the June 1996 NSW Government Policy statement titled 'Application of National Competition Policy to Local Government'. *The Pricing and Costing for Council Businesses – A Guide to Competitive Neutrality* issued by the Office of Local Government in July 1997 has also been adopted.

The pricing and costing guidelines outline the process for identifying and allocating costs to activities and provide a standard for disclosure requirements. These disclosures are reflected in Council's pricing and/or financial reporting systems and include taxation equivalents, Council subsidies, and returns on investments (rate of return and dividends paid).

#### **Declared business activities**

In accordance with *Pricing and Costing for Council Businesses – A Guide to Competitive Neutrality,* Council has declared that the following are to be considered as business activities:

#### **Category 1**

(where gross operating turnover is over \$2 million)

Nil

#### Category 2

(where gross operating turnover is less than \$2 million)

#### a. Blayney Sewerage Service

Sewerage reticulation and treatment system servicing the town of Blayney, which has been established as a Special Rate Fund

#### b. Millthorpe Sewerage Service

Sewerage reticulation and treatment system servicing the town of Millthorpe, which has been established as a Special Rate Fund

#### **Taxation equivalent charges**

Council is liable to pay various taxes and financial duties. Where this is the case, they are disclosed as a cost of operations just like all other costs. However, where Council does not pay some taxes, which are generally paid by private sector businesses, such as income tax, these equivalent tax payments have been applied to all Council-nominated business activities and are reflected in special purpose finanncial statements. For the purposes of disclosing comparative information relevant to the private sector equivalent, the following taxation equivalents have been applied to all Council-nominated business activities (this does not include Council's non-business activities):

#### Notional rate applied (%)

### Note – Significant Accounting Policies (continued)

Corporate income tax rate – 25% (21/22 25%)

<u>Land tax</u> – the first 969,000 of combined land values attracts **0%**. For the combined land values in excess of 969,000 up to 5,925,000 the rate is 100 + 1.6%. For the remaining combined land value that exceeds 5,925,000 a premium marginal rate of **2.0%** applies.

Payroll tax – 5.45% on the value of taxable salaries and wages in excess of \$1,200,000.

In accordance with section 4 of Department of Planning and Environment (DPE) – Water's regulatory and assurance framework, a payment for the amount calculated as the annual tax equivalent charges (excluding income tax) must be paid from water supply and sewerage business activities.

The payment of taxation equivalent charges, referred to in the regulatory and assurance framework as a 'dividend for taxation equivalent', may be applied for any purpose allowed under the Act.

Achievement of substantial compliance to sections 3 and 4 of DPE – Water's regulatory and assurance framework is not a prerequisite for the payment of the tax equivalent charges; however the payment must not exceed \$3 per assessment.

#### **Income tax**

An income tax equivalent has been applied on the profits of the business activities. Whilst income tax is not a specific cost for the purpose of pricing a good or service, it needs to be taken into account in terms of assessing the rate of return required on capital invested. Accordingly, the return on capital invested is set at a pre-tax level – gain/(loss) from ordinary activities before capital amounts, as would be applied by a private sector competitor. That is, it should include a provision equivalent to the relevant corporate income tax rate, currently 25% (21/22 25%).

Income tax is only applied where a gain from ordinary activities before capital amounts has been achieved. Since the taxation equivalent is notional – that is, it is payable to the 'Council' as the owner of business operations – it represents an internal payment and has no effect on the operations of the Council.

Accordingly, there is no need for disclosure of internal charges in the SPFS. The rate applied of 25% is the equivalent company tax rate prevalent at reporting date. No adjustments have been made for variations that have occurred during the year.

#### Local government rates and charges

A calculation of the equivalent rates and charges for all Category 1 businesses has been applied to all assets owned, or exclusively used by the business activity.

#### Loan and debt guarantee fees

The debt guarantee fee is designed to ensure that Council business activities face 'true' commercial borrowing costs in line with private sector competitors. In order to calculate a debt guarantee fee, Council has determined what the differential borrowing rate would have been between the commercial rate and Council's borrowing rate for its business activities.

#### (i) Subsidies

Government policy requires that subsidies provided to customers, and the funding of those subsidies, must be explicitly disclosed. Subsidies occur where Council provides services on a less than cost recovery basis. This option is exercised on a range of services in order for Council to meet its community service obligations. The overall effect of subsidies is contained within the Income Statements of business activities.

#### (ii) Return on investments (rate of return)

The NCP policy statement requires that councils with Category 1 businesses 'would be expected to generate a return on capital funds employed that is comparable to rates of return for private businesses operating in a similar field'.

Funds are subsequently available for meeting commitments or financing future investment strategies. The rate of return is disclosed for each of Council's business activities on the Income Statement.

The rate of return is calculated as follows:

#### Operating result before capital income + interest expense

Written down value of I,PP&E as at 30 June

### Note – Significant Accounting Policies (continued)

As a minimum, business activities should generate a return equal to the Commonwealth 10 year bond rate which is 4.02% at 30/6/23.

#### (iii) Dividends

Council is not required to pay dividends to either itself as owner of a range of businesses, or to any external entities.

A local government water supply and sewerage business is permitted to pay annual dividends from their water supply or sewerage business surpluses. Each dividend must be calculated and approved in accordance with section 4 of DPE – Water's regulatory and assurance framework and must not exceed 50% of the relevant surplus in any one year, or the number of water supply or sewerage assessments at 30 June 2023 multiplied by \$30 (less the payment for tax equivalent charges, not exceeding \$3 per assessment).

In accordance with section 4 of DPE – Water's regulatory and assurance framework, statement of compliance and statement of dividend payment, dividend payment form and unqualified independent financial audit report are submitted to DPE – Water.



### **INDEPENDENT AUDITOR'S REPORT**

### Report on the special purpose financial statements

### **Blayney Shire Council**

To the Councillors of Blayney Shire Council

### Opinion

I have audited the accompanying special purpose financial statements (the financial statements) of Blayney Shire Council's (the Council) Declared Business Activity, sewerage, which comprise the Statement by Councillors and Management, the Income Statement of the Declared Business Activity for the year ended 30 June 2023, the Statement of Financial Position of the Declared Business Activity as at 30 June 2023 and the Significant accounting policies note.

In my opinion, the financial statements present fairly, in all material respects, the financial position of the Council's declared Business Activity as at 30 June 2023, and its financial performance for the year then ended, in accordance with the Australian Accounting Standards described in the Significant accounting policies note and the Local Government Code of Accounting Practice and Financial Reporting 2022–23 (LG Code).

My opinion should be read in conjunction with the rest of this report.

### **Basis for Opinion**

I conducted my audit in accordance with Australian Auditing Standards. My responsibilities under the standards are described in the 'Auditor's Responsibilities for the Audit of the Financial Statements' section of my report.

I am independent of the Council in accordance with the requirements of the:

- Australian Auditing Standards
- Accounting Professional and Ethical Standards Board's APES 110 'Code of Ethics for Professional Accountants (including Independence Standards)' (APES 110).

Parliament promotes independence by ensuring the Auditor-General and the Audit Office of New South Wales are not compromised in their roles by:

- providing that only Parliament, and not the executive government, can remove an Auditor-General
- mandating the Auditor-General as the auditor of councils
- precluding the Auditor-General from providing non-audit services.

I have fulfilled my other ethical responsibilities in accordance with APES 110.

I believe the audit evidence I have obtained is sufficient and appropriate to provide a basis for my audit opinion.

### **Emphasis of Matter - Basis of Accounting**

Without modifying my opinion, I draw attention to the Significant accounting policies note to the financial statements which describes the basis of accounting. The financial statements have been prepared for the purpose of fulfilling the Council's financial reporting responsibilities under the LG Code. As a result, the financial statements may not be suitable for another purpose.

### **Other Information**

The Council's annual report for the year ended 30 June 2023 includes other information in addition to the financial statements and my Independent Auditor's Report thereon. The Councillors are responsible for the other information. At the date of this Independent Auditor's Report, the other information I have received comprise the general purpose financial statements and Special Schedules (the Schedules).

My opinion on the financial statements does not cover the other information. Accordingly, I do not express any form of assurance conclusion on the other information. However, as required by the *Local Government Act 1993*, I have separately expressed an opinion on the general purpose financial statements and Special Schedule 'Permissible income for general rates'.

In connection with my audit of the financial statements, my responsibility is to read the other information and, in doing so, consider whether the other information is materially inconsistent with the financial statements or my knowledge obtained in the audit, or otherwise appears to be materially misstated.

If, based on the work I have performed, I conclude there is a material misstatement of the other information, I must report that fact.

I have nothing to report in this regard.

### The Councillors' Responsibilities for the Financial Statements

The Councillors are responsible for the preparation and fair presentation of the financial statements and for determining that the accounting policies, described in the Significant accounting policies note to the financial statements, are appropriate to meet the requirements in the LG Code. The Councillors' responsibility also includes such internal control as the Councillors determine is necessary to enable the preparation and fair presentation of the financial statements that are free from material misstatement, whether due to fraud or error.

In preparing the financial statements, the Councillors are responsible for assessing the Council's ability to continue as a going concern, disclosing, as applicable, matters related to going concern and using the going concern basis of accounting.

### Auditor's Responsibilities for the Audit of the Financial Statements

My objectives are to:

- obtain reasonable assurance about whether the financial statements as a whole are free from material misstatement, whether due to fraud or error
- issue an Independent Auditor's Report including my opinion.

Reasonable assurance is a high level of assurance, but does not guarantee an audit conducted in accordance with Australian Auditing Standards will always detect material misstatements. Misstatements can arise from fraud or error. Misstatements are considered material if, individually or in aggregate, they could reasonably be expected to influence the economic decisions users take based on the financial statements.

A description of my responsibilities for the audit of the financial statements is located at the Auditing and Assurance Standards Board website at: <a href="http://www.auasb.gov.au/auditors">www.auasb.gov.au/auditors</a> responsibilities/ar4.pdf. The description forms part of my auditor's report.

The scope of my audit does not include, nor provide assurance:

- that the Council carried out its activities effectively, efficiently and economically
- about the security and controls over the electronic publication of the audited financial statements on any website where they may be presented
- about any other information which may have been hyperlinked to/from the financial statements.

Farisha Ali Delegate of the Auditor-General for New South Wales

31 October 2023 SYDNEY

SPECIAL SCHEDULES for the year ended 30 June 2023



### Special Schedules

for the year ended 30 June 2023

Contents	Page
Special Schedules:	
Permissible income for general rates	3
Report on infrastructure assets as at 30 June 2023	6

### Permissible income for general rates

\$ '000	Notes	Calculation 2022/23	Calculation 2023/24
<u>4 000</u>	10105	2022/20	2023/24
Notional general income calculation <sup>1</sup>			
Last year notional general income yield	а	9,302	9,566
Plus or minus adjustments <sup>2</sup>	b	37	77
Notional general income	c = a + b	9,339	9,643
Permissible income calculation			
Or rate peg percentage	е	2.50%	3.70%
Or plus rate peg amount	i = e x (c + g)	233	357
Sub-total	k = (c + g + h + i + j)	9,572	10,000
Plus (or minus) last year's carry forward total	I	(5)	-
Less valuation objections claimed in the previous year	m	(1)	(1)
Sub-total	n = (l + m)	(6)	(1)
Total permissible income	o = k + n	9,566	9,999
Less notional general income yield	р	9,566	10,028
Catch-up or (excess) result	q = o - p	1	(29)
Plus income lost due to valuation objections claimed <sup>4</sup>	r	1	-
Less unused catch-up <sup>5</sup>	S	(1)	-
Carry forward to next year <sup>6</sup>	t = q + r + s	1	(29)

#### Notes

- (1) The notional general income will not reconcile with rate income in the financial statements in the corresponding year. The statements are reported on an accrual accounting basis which include amounts that relate to prior years' rates income.
- (2) Adjustments account for changes in the number of assessments and any increase or decrease in land value occurring during the year. The adjustments are called 'supplementary valuations' as defined in the *Valuation of Land Act 1916 (NSW)*.
- (4) Valuation objections are unexpected changes in land values as a result of land owners successfully objecting to the land value issued by the Valuer General. Councils can claim the value of the income lost due to valuation objections in any single year.
- (5) Unused catch-up amounts or the rate peg balance amounts will be deducted if they are not caught up within ten years. Usually councils will have a nominal carry forward figure. These amounts can be adjusted for when setting the rates in a future year.
- (6) Carry-forward amounts which are in excess (an amount that exceeds the permissible income) require Ministerial approval by order published in the NSW Government Gazette in accordance with section 512 of the Act. The OLG will extract these amounts from Council's Permissible income for general rates Statement in the financial data return (FDR) to administer this process.



### **INDEPENDENT AUDITOR'S REPORT**

#### Special Schedule – Permissible income for general rates

#### **Blayney Shire Council**

To the Councillors of Blayney Shire Council

### Opinion

I have audited the accompanying Special Schedule – Permissible income for general rates (the Schedule) of Blayney Shire Council (the Council) for the year ending 30 June 2024.

In my opinion, the Schedule is prepared, in all material respects in accordance with the requirements of the Local Government Code of Accounting Practice and Financial Reporting 2022–23 (LG Code) and is in accordance with the books and records of the Council.

My opinion should be read in conjunction with the rest of this report.

### **Basis for Opinion**

I conducted my audit in accordance with Australian Auditing Standards. My responsibilities under the standards are described in the 'Auditor's Responsibilities for the Audit of the Schedule' section of my report.

I am independent of the Council in accordance with the requirements of the:

- Australian Auditing Standards
- Accounting Professional and Ethical Standards Board's APES 110 'Code of Ethics for Professional Accountants (including Independence Standards)' (APES 110).

Parliament promotes independence by ensuring the Auditor-General and the Audit Office of New South Wales are not compromised in their roles by:

- providing that only Parliament, and not the executive government, can remove an Auditor-General
- mandating the Auditor-General as auditor of councils
- precluding the Auditor-General from providing non-audit services.

I have fulfilled my other ethical responsibilities in accordance with APES 110.

I believe that the audit evidence I have obtained is sufficient and appropriate to provide a basis for my audit opinion.

### **Emphasis of Matter - Basis of Accounting**

Without modifying my opinion, I draw attention to the special purpose framework used to prepare the Schedule. The Schedule has been prepared for the purpose of fulfilling the Council's reporting obligations under the LG Code. As a result, the Schedule may not be suitable for another purpose.

### **Other Information**

The Council's annual report for the year ended 30 June 2023 includes other information in addition to the Schedule and my Independent Auditor's Report thereon. The Councillors are responsible for the other information. At the date of this Independent Auditor's Report, the other information I have received comprise the general purpose financial statements, special purpose financial statements and Special Schedule 'Report on infrastructure assets as at 30 June 2023'.

My opinion on the Schedule does not cover the other information. Accordingly, I do not express any form of assurance conclusion on the other information. However, as required by the *Local Government Act 1993*, I have separately expressed an opinion on the general purpose financial statements and the special purpose financial statements.

In connection with my audit of the Schedule, my responsibility is to read the other information and, in doing so, consider whether the other information is materially inconsistent with the Schedule or my knowledge obtained in the audit, or otherwise appears to be materially misstated.

If, based on the work I have performed, I conclude there is a material misstatement of the other information, I must report that fact.

I have nothing to report in this regard.

### The Councillors' Responsibilities for the Schedule

The Councillors are responsible for the preparation of the Schedule in accordance with the LG Code. The Councillors' responsibility also includes such internal control as the Councillors determine is necessary to enable the preparation of the Schedule that is free from material misstatement, whether due to fraud or error.

In preparing the Schedule, the Councillors are responsible for assessing the Council's ability to continue as a going concern, disclosing, as applicable, matters related to going concern and using the going concern basis of accounting.

### Auditor's Responsibilities for the Audit of the Schedule

My objectives are to:

- obtain reasonable assurance whether the Schedule as a whole is free from material misstatement, whether due to fraud or error
- issue an Independent Auditor's Report including my opinion.

Reasonable assurance is a high level of assurance, but does not guarantee an audit conducted in accordance with Australian Auditing Standards will always detect material misstatements. Misstatements can arise from fraud or error. Misstatements are considered material if, individually or in aggregate, they could reasonably be expected to influence the economic decisions users take based on the Schedule.

A description of my responsibilities for the audit of the Schedule is located at the Auditing and Assurance Standards Board website at: <u>www.auasb.gov.au/auditors\_responsibilities/ar8.pdf</u>. The description forms part of my auditor's report.

The scope of my audit does not include, nor provide assurance:

- that the Council carried out its activities effectively, efficiently and economically
- about the security and controls over the electronic publication of the audited Schedule on any website where it may be presented
- about any other information which may have been hyperlinked to/from the Schedule.

Farisha Ali Delegate of the Auditor-General for New South Wales

31 October 2023 SYDNEY

### Report on infrastructure assets as at 30 June 2023

Asset Class	Asset Category	Estimated cost to bring assets	agreed level of service set by Council	2022/23 Required maintenance <sup>a</sup> \$ '000	2022/23 Actual maintenance \$ '000	Net carrying amount \$ '000	Gross replacement cost (GRC) \$ '000	Assets 1		ition as a eplaceme 3		
Buildings	Other	6,800	2,056	508	585	29,849	44,507	14.0%	54.0%	18.0%	10.0%	4.0%
Buildings	Sub-total	6,800		<b>508</b>	<b>585</b>	29,849	44,507	14.0%	54.0%	18.0%	10.0%	<b>4.0%</b>
Roads	Sealed roads	1,300	322	1,737	504	150,168	184,738	79.6%	17.3%	2.4%	0.6%	0.1%
	Unsealed roads	5,991	1,545	394	1,724	34,057	41,897	54.3%	14.5%	16.9%	11.3%	3.0%
	Bridges	2,123		113	, _	26,914	37,624	50.6%	31.7%	12.0%	5.4%	0.2%
	Footpaths	799		129	1	8,013	11,496	37.9%	28.6%	26.6%	6.7%	0.2%
	Major earthworks (non depreciable)			_	_	15,163	15,163	100.0%	0.0%	0.0%	0.0%	0.0%
	Other	_	_	_	_			0.0%	0.0%	0.0%	0.0%	0.0%
	Kerb & Gutter	931	239	169	_	14.602	17,963	30.1%	46.5%	18.2%	4.1%	1.1%
	Roadside Furniture	319		31	_	2,704	3,326	44.9%	42.8%	2.7%	0.8%	8.8%
	Culverts	475	127	90	_	7,749	9,533	70.8%	17.1%	7.2%	3.8%	1.2%
	Sub-total	11,938	2,964	2,663	2,229	259,370	321,740	69.0%	20.1%	7.2%	3.0%	0.7%
Sewerage	Other	_	_	_	_	_	_	0.0%	0.0%	0.0%	0.0%	0.0%
network	Gravity Reticulations	57	18	195	11	12,903	17,418	99.0%	0.5%	0.2%	0.2%	0.1%
	Rising mains	-	_	70	402	4,630	6,250	100.0%	0.0%	0.0%	0.0%	0.0%
	Sewerage Treatment Plant	45	8	89	347	5,896	7,959	55.0%	28.0%	16.5%	0.6%	0.0%
	Pump Stations	193	34	43	104	2,854	3,852	19.0%	38.2%	37.8%	5.0%	0.0%
	Sub-total	295	60	397	864	26,283	35,479	80.6%	10.7%	7.9%	0.8%	0.0%
Stormwater	Stormwater drainage	281	104	109	16	16,725	21,763	65.5%	28.7%	4.6%	0.7%	0.6%
drainage	Other	_	_	-	_	· _	_	0.0%	0.0%	0.0%	0.0%	0.0%
-	Sub-total	281	104	109	16	16,725	21,763	65.5%	28.7%	4.6%	0.7%	0.5%
Open space /	Swimming pools	_	_	88	169	3,173	3,361	100.0%	0.0%	0.0%	0.0%	0.0%
recreational	Other	33	7	355	458	5,196	7,330	51.9%	23.2%	24.4%	0.4%	0.1%
assets	Sub-total	33		443	627	8,369	10,691	67.0%	15.9%	16.7%	0.3%	0.1%

<sup>(a)</sup> Required maintenance is the amount identified in Council's asset management plans.

#### Infrastructure asset condition assessment 'key'

- 1 Excellent/very good
- No work required (normal maintenance)

continued on next page ...

Report on infrastructure assets as at 30 June 2023 (continued)

- Only minor maintenance work required Good 2 3
- Satisfactory Maintenance work required 4
  - Renewal required Poor
- 5 Very poor Urgent renewal/upgrading required

### Report on infrastructure assets as at 30 June 2023

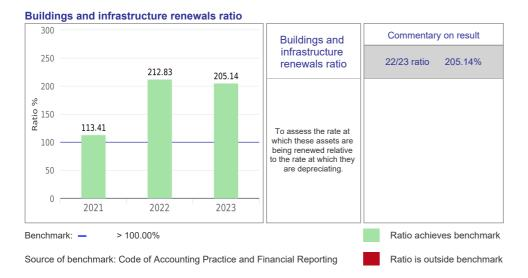
### Infrastructure asset performance indicators (consolidated) \*

	Amounts	Indicator	Indic	ators	Benchmark
			Restated		
\$ '000	2023	2023	2022	2021	
Buildings and infrastructure renewals ratio					
Asset renewals 1	11,898	205.14%	212.83%	113.41%	> 100.00%
Depreciation, amortisation and impairment	5,800	205.14%	212.03%	113.41%	> 100.00%
Infrastructure backlog ratio					
Estimated cost to bring assets to a satisfactory standard	19,347	5.52%	3.28%	4.02%	< 2.00%
Net carrying amount of infrastructure assets	350,773				
Asset maintenance ratio					
Actual asset maintenance	4,321	404.00%	440.000/	110.000/	> 400 00%
Required asset maintenance	4,120	104.88%	116.96%	113.82%	> 100.00%
Cost to bring assets to agreed service level					
Estimated cost to bring assets to					
an agreed service level set by Council	5,191	1.20%	0.75%	0.84%	
Gross replacement cost	434,180				

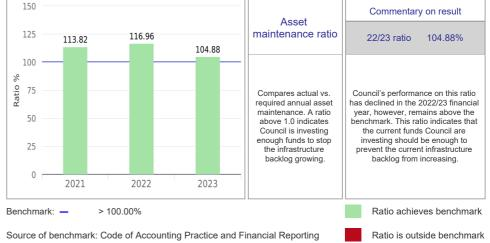
(\*) All asset performance indicators are calculated using classes identified in the previous table.

(1) Asset renewals represent the replacement and/or refurbishment of existing assets to an equivalent capacity/performance as opposed to the acquisition of new assets (or the refurbishment of old assets) that increases capacity/performance.

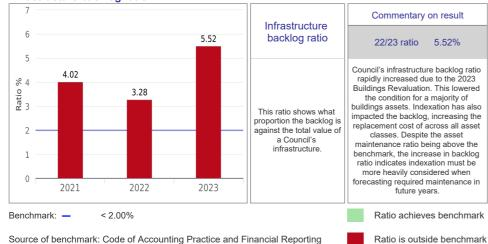
### Report on infrastructure assets as at 30 June 2023



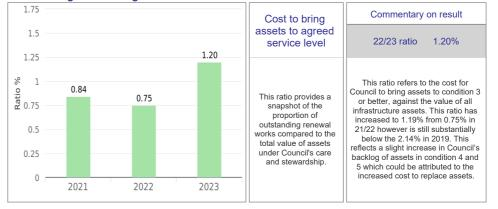
#### Asset maintenance ratio



#### Infrastructure backlog ratio



#### Cost to bring assets to agreed service level



# PAYMENT OF EXPENSES & PROVISION OF FACILITIES TO THE MAYOR AND COUNCILLORS POLICY

**A**3



## Payment of Expenses and the provision of Facilities to the Mayor and Councillors Policy

Policy	1A
Officer Responsible	Director Corporate Services
Last Review Date	15/08/2022

**Strategic Policy** 

### 1. OBJECTIVE OF POLICY

Section 252 (1) of the Local Government Act 1993 requires Council to adopt a policy concerning the payment of expenses incurred or to be incurred by, and the provision of facilities to, the mayor, the deputy mayor and other councillors (including Administrators) in relation to discharging the functions of civic office.

The purpose of this policy is to ensure that councillors receive adequate and reasonable expenses and facilities to enable them to carry out their civic duties and that there is accountability and transparency in the payment of expenses incurred, or to be incurred by Councillors (including Administrators). The overriding principle to be addressed in the development of this policy is that the provisions of the policy meet the expectations of the local community.

This policy does not deal with matters associated with the setting and payment of annual fees to the Mayor and Councillors, which are determined by the Local Government Remuneration Tribunal.

Any reference hereon in this policy to Councillors will encompass Administrators.

### 2. STATUS OF THE POLICY

This policy has been prepared in accordance with the "Guidelines for the Payment of Expenses and the Provision of Facilities for Mayors and Councillors in NSW" as issued by the Office of Local Government, Department of Premier and Cabinet dated 7 October 2009 (Circular 09-36).

### 3. PAYMENT OF EXPENSES

### 3.1. CONFERENCES AND SEMINARS

Requests for attending conferences shall be in writing outlining the benefits for Council. A written report shall be furnished to Council from the Councillor or staff accompanying the Councillor on the aspects of the conference relevant to council business and / or the community. No written report shall be required for the Local Government NSW Annual Conference.

Council will meet the following expenses for Councillors attending conferences and seminars which have been authorised by Council resolution or by the Mayor under delegated authority.

### 3.1.1. Registration Fees

- i) Payment of registration fees for attendance at conference / seminar sessions.
- ii) Payment of official conference / seminar lunches and dinners, and associated tours where they are relevant to the business and interests of Council, if not covered by the registration cost.

### 3.1.2. Accommodation

Payment of accommodation costs on the following basis:

- i) Accommodation selected by the Council or General Manager on the basis of cost and convenience of location to the conference. A Councillor may choose accommodation at a different location but which is the same cost or less.
- ii) The number of accommodation days provided under this policy shall be limited to:
  - a. Registration day;
  - b. Each day on which official sessions of the conference / seminar are held, as well as the night preceding the conference / seminar where travelling schedules reasonably require such accommodation; and
  - c. Each day on which a Councillor is required to be accommodated en route to and from the conference / seminar.
- iii) Any additional accommodation costs incurred as a result of the attendance of partners and/or children shall be borne by the Councillor.

### 3.1.3. Car Parking Fees

Council shall meet the cost of the following car parking fees.

- i) Hotel / Motel parking additional car parking fees not included in accommodation costs.
- Airport parking costs incurred in the parking of a Councillor's private vehicle at an airport for the duration of a conference / seminar, subject to the vehicle being parked in the most economical airport car park.

Reimbursement for parking expenses shall be made upon the production of appropriate receipts and tax invoices, and the completion of the required claim form. Claim for such expenses shall be made within two (2) months of the date of return from the conference / seminar.

The driver is personally liable for all traffic infringements and parking fines incurred while travelling in private or Council vehicles. Claims for reimbursement or payment of expenses shall be refused.

### TRAINING AND PROFESSIONAL DEVELOPMENT

Council shall meet the expenses for Councillors attending training and professional development which have been authorised by Council resolution or by the Mayor under delegated authority, where the training or educational course is directly related to Councillors civic functions and responsibilities.

The specific expense items met by Council are the same as those applicable to "Conferences and Seminars", as listed at clause 3.1.

### 3.2. REIMBURSEMENT AND RECONCILIATION OF EXPENSES

Councillors seeking reimbursement of costs and expenses, incurred in accordance with the requirements of this Policy, shall only be approved upon the production of appropriate receipts and tax invoices, and the completion of the required claim form.

Claims for reimbursement of costs and expenses shall be made within two (2) months of the costs and/or expenses being incurred, unless otherwise specified within this policy.

### 3.3. CLAIM FORM

Provided as an attachment (Attachment A) to this Policy, is the prescribed Claim Form which shall be completed by any Councillor seeking reimbursement of their costs and expenses.

It is the responsibility of the Councillor to ensure that the Claim Form is submitted accurately and complete, and within the prescribed timeframe as required by this Policy.

Incomplete claim forms may result in costs and expenses not being reimbursed.

### 3.4. PAYMENTS IN ADVANCE

Councillors may request payment in advance in anticipation of expenses to be incurred in attending conferences, seminars and training away from home. Councillors may also request an advance payment for the cost of any other service or facility covered by this Policy. However, Councillors shall fully reconcile all expenses against the cost of the advance within fourteen (14) days of their return.

Note: No general allowance type payment shall be made under any circumstances.

## 3.5. PAYMENT OF EXPENSES FOR SPOUSES, PARTNERS AND ACCOMPANYING PERSONS

Where the business of Council includes an invitation to a Councillor's spouse, partner or accompanying person, Council shall meet all reasonable costs associated with the spouse, partner or accompanying person attending that function.

In circumstances where an invitation is not extended to a Councillor's spouse, partner or accompanying person, that spouse, partner or accompanying person may accompany the Councillor on the business of Council, at the expense of the Councillor.

Attendance at the Local Government NSW Annual Conference shall be regarded as business of the Council and, as permitted by the Office of Local Government Guidelines, registration and official conference dinner costs be met by Council.

An accompanying person is a person who has a close personal relationship with the councillor and/or provides carer support to the councillor.

### 3.6. INCIDENTAL EXPENSES

Claims for reimbursement of reasonable out-of-pocket or incidental expenses incurred by a Councillor whilst attending conferences, seminars or training courses shall only be approved upon presentation of receipts and the completion of the prescribed claim form. Payments of general expense allowances shall not be permitted under this policy.

Incidental expenses will be paid in accordance with the annual Taxation Determination issued by the Australian Taxation Office titled: *Income tax: what are the reasonable travel and overtime meal allowance expense amounts for the xxxx-xx income year?* Amounts claimed shall not exceed amounts specified in the Taxation Determination.

### 3.7. INSURANCE

Council shall effect an appropriate level of insurance for Councillors in the following areas:

- Public Liability for matters arising out of a Councillor's performance of their civic duties and/or exercise of their Council functions.
- ii) Professional Indemnity for matters arising out of a Councillor's performance of their civic duties and/or exercise of their Council functions.
- iii) Personal Accident coverage of Councillor and/or spouse while on Council business.
- iv) Defamation excluding Councillor to Councillor, Councillor to Staff and Staff to Councillor.
- v) Travel for approved travel on Council business.

Council shall meet any excess applicable under a policy for:

- Councillor and Officers in relation to a Councillor performing their civic duties or Council functions;
- Other Insurances in specific instances when considered necessary by the General Manager (e.g. travel insurance).

### 3.8. LEGAL EXPENSES

Council may indemnify or reimburse the reasonable legal expenses of:-

- A Councillor defending an action arising from the performance in good faith of a function under the Local Government Act 1993 (refer Section 731), provided that the outcome of the legal proceedings is favourable to the Councillor.
- ii) A Councillor defending an action in defamation, provided that the outcome of the legal proceedings is favourable to the Councillor.
- iii) A Councillor involved in the event of:
  - An inquiry, investigation or hearing into a Councillor's conduct by any of the following:
    - Independent Commission Against Corruption
    - Office of the NSW Ombudsman
    - Office of Local Government, Department of Premier and Cabinet
    - NSW Police Force
    - Director of Public Prosecutions
    - Local Government Pecuniary Interest Tribunal
    - Council's Conduct Review Committee / Reviewer

This is provided that the subject of the inquiry, investigation or hearing arises from the performance in good faith of a councillor's functions under the Local Government Act 1993 and the matter before the investigative or review body has proceeded past any initial assessment phase to a formal investigation or review. In the case of a conduct complaint made against a councillor, legal costs shall only be made available where a matter has been referred by the General Manager to the conduct reviewer/conduct review committee to make formal enquiries into that matter in accordance with the procedures in the Code of Conduct. In the case of a pecuniary interest or misbehaviour matter legal costs shall only be made available where a formal investigation has been commenced by the Office of Local Government.

In addition, legal costs shall only be provided where the investigative or review body makes a finding that is not substantially unfavourable to the councillor. This may include circumstances in which a matter does not proceed to a finding. In relation to a councillor's conduct, a finding by an investigative or review body that an inadvertent minor technical breach had occurred may not necessarily be considered a substantially unfavourable outcome.

Council shall not meet the legal costs of legal proceedings initiated by a Councillor under any circumstance.

Council shall not meet the legal costs of a councillor seeking advice in respect of possible defamation, or in seeking a non-litigious remedy for possible defamation.

Legal costs shall not be met for legal proceedings that do not involve a councillor performing their role as a councillor.

Council may lawfully obtain insurance cover against the risk of having to meet the reasonable legal costs of a councillor, or to reimburse those costs, provided that the costs or reimbursements are ones that it is authorised to meet.

Council may reimburse such Councillor, after the conclusion of the inquiry, investigation, hearing or proceeding, for all legal expenses properly and reasonable incurred, given the nature of the inquiry, investigation, hearing or proceeding, on a solicitor / client basis. Such determination shall be by resolution of Council.

### 3.9. CARER'S PROVISIONS

### 3.9.1. Carer's Expenses

Councillors who are the principal carer of a child or other elderly, disabled and/or sick immediate family member shall be entitled to reimbursement of carer's expenses up to a maximum of \$1,000 per annum for attendance at Council and Committee meetings and other official civic functions noted below, plus reasonable travel from their principal place of residence. Child care expenses may be claimed for children up to and including the age of 16 years. Reimbursement of carer's expenses shall be made after submission of receipts and tax invoices and completion of the prescribed claim form. Claims for such expenses shall be made within one (1) month of the expense being incurred. Official civic functions may include:

- Attendance at Ordinary and Extraordinary meetings of Council.
- Attendance at Council Committee meetings of which the Councillor is a member.
- Attendance at Ordinary, Committee and Sub-Committee meetings of an organisation where the Councillor has, by Council resolution, been duly elected as a Council delegate.
- Attendance at inspections, within or outside the area as authorised by Council resolution or by the Mayor under delegated authority.
- Attendance at official Council functions as authorised as Council business by a resolution of Council.
- Attendance at conferences or seminars approved by Council resolution or by the Mayor under delegated authority.
- Attendance at training or professional development approved by Council resolution or by the Mayor under delegated authority.
- Attendance at functions to which the Mayor has been invited, which are attended at the request of the Mayor.

Councillors shall provide suitable evidence to the General Manager that reimbursement is applicable, such as advice from a medical practitioner in the event of caring for an adult person.

### 3.9.2. Expenses and Facilities for Councillors with Disabilities

In addition to the provisions of 3.10.1, for any councillor with a disability, Council may resolve to provide reasonable additional facilities and expenses, in order to allow that Councillor to perform their civic duties.

## 4. CONSIDERATION OF SPECIFIC EXPENSES FOR MAYORS AND COUNCILLORS

### 4.1. GENERAL TRAVEL ARRANGEMENTS

All travel by Councillors shall be undertaken by utilising the most direct route and the most practicable and economical mode of transport subject to any personal medical considerations.

Note: The driver is personally responsible for all traffic infringements and parking fines incurred while travelling in private or council vehicles on Council business.

### 4.2. LOCAL TRAVEL ARRANGEMENTS AND EXPENSES

For the purposes of this Policy, Local Travel will include travel conducted within the following Local Government Areas:-

- Blayney
- Cowra
- Bathurst
- Orange
- Cabonne
- Dubbo

For the purposes of this Policy, where Council Delegates attend meetings of the Lachlan Regional Transport Committee Inc, Local Travel will include travel conducted within, and transiting to, the Local Government Areas of the members to this Committee.

Travelling expenses within these Local Government Areas shall be paid to Councillors upon submission of the completed claim form for:

- Attendance at Council or Committee meetings;
- Undertaking approved business of the Council.

Councillors are encouraged to pool vehicles where practicable.

## 4.3. NON-LOCAL AND OTHER TRAVEL ARRANGEMENTS AND EXPENSES

Payment of travelling expenses for all other travel outside of the "local area" as defined above shall be submitted to Council for consideration, and shall only be paid if approved.

All non-local and other travel should be advised to the General Manager in advance for coordination of accommodation and travel arrangements (if required). Such advice shall be on a travel authority and submitted in time for approval by Council as attached to this policy. For risk minimisation Councillors are to pool vehicles where practicable. All travel by vehicle shall be by the following priority:

- a. Council vehicle (if available)
- b. Councillor vehicle
- c. Hire vehicle

Claims for expenses incurred shall be submitted on the approved claim form as attached to this Policy, and each claim shall clearly state the purpose of the travel.

### 4.4. TRAVELLING EXPENSES PER KILOMETRE RATE

Approved claims for payment of travelling expenses shall be fixed at the rate per kilometre for vehicles per the cents per kilometre method as determined by the Australian Taxation Office.

### 4.5. OTHER EXPENSES

Councillor claims for payment of "Other Expenses" not specifically covered by this Policy shall be presented in a report to Council for consideration and shall only be paid if approved.

### 5. PROVISION OF FACILITIES

### 5.1. GENERAL PRINCIPLES

The provision of facilities, equipment and services to the Mayor and Councillors shall be used by the Mayor and Councillors only for the purposes of fulfilling their civic duties and functions. However, Council acknowledges that infrequent and incidental private use of the facilities and equipment may occur.

Council facilities, equipment and services shall not be used to produce and disseminate election material, personalised pamphlets or newsletters (and the like) or material for any other political purpose.

### 5.2. TECHNOLOGY EQUIPMENT

### 5.2.1. Mobile Devices

At the expense of Council, each Councillor shall be provided with Technology equipment, the provision of a mobile device (i.e tablet or laptop). Such equipment will be provided with required applications for Councillors to undertake their duties. Any additional applications at Council expense must be made in writing with substantiation of need.

Councillors shall be provided a \$50 itunes card on commencement of each Council term for purchase, update or replacement of applications. Any amounts beyond this will be subject to claim.

Council will not be responsible for purchase, update or replacement of applications not purchased through Council in the event of equipment failure.

### 5.2.2. Data Allowance

Tablet devices shall include a data plan allowance of 1 gigabyte per month. Councillors shall be eligible to claim a data allowance of up to 50% reimbursement of data charges associated with home internet and telephone up to a maximum value determined by Council annually.

### 5.3. APPAREL

At the expense of Council, each Councillor shall be provided with the following apparel each term:

- Two (2) ties or scarves;
- Two corporate polo shirts or dress shirts or a combination thereof;
- Corporate blazer and
- Protective clothing as deemed required by the General Manager.

Any apparel purchased under this section shall carry the Council logo.

### 5.4. OTHER FACILITIES

Councillors are to receive the benefit of:

- Provision and use of business cards and name badges;
- Postage of official correspondence all mail is to be directed through the Council's own mailing systems;
- Meals/refreshments at Council, Committee, Sub-Committee Meetings and Working Parties, or at any other time deemed appropriate by the Mayor or General Manager whilst on Council business;

### 5.5. RETURN OF FACILITIES

Councillors shall return any equipment or other facilities to Council after the completion of their term of office, extended leave of absence or at the cessation of their civic duties.

Where a separate sim card / telephone had been established, this line shall be disconnected at Council's expense. However, should the Councillor wish to retain the use of this line, then at Council's expense, the line shall be transferred into the name of the Councillor.

Councillors will also have the option of purchasing the equipment previously allocated at an agreed fair market price or written down price value.

### 6. PROVISION OF ADDITIONAL EQUIPMENT AND FACILITIES FOR MAYORS

### 6.1. SECRETARIAL SUPPORT

Secretarial support facilities are available to the mayor during normal office hours, through the General Manager.

### 6.2. CREDIT CARD

- i) The Mayor will be provided with a Corporate Credit Card to facilitate payment of incidental expenses such as attendance at functions, accommodation, parking and entertainment in conjunction with discharging the functions of the Mayoral Office.
- ii) The credit card will have a limit of \$2,000 personally issued to the Mayor. The application form is to be signed by the Mayor.
- iii) The credit card is to be used for Council-related business expenditure only.
- iv) The credit card must not be used for obtaining cash advances.
- v) Upon completion of the Mayoral term, the credit card is to be returned to the General Manager on or prior to the date the term ceases.
- vi) Ongoing use of the credit card by the Mayor will be in accordance with and subject to any other policy relating to the use of such credit facilities adopted by Council from time to time.

### ATTACHMENT A – CLAIM FORM

### BLAYNEY SHIRE COUNCIL COUNCILLOR'S EXPENSES CLAIM FORM

Council has adopted a Policy for payment of expenses and provision of facilities to the Mayor, Deputy Mayor and Councillors in relation to discharging the functions of civic office.

### Name of Councillor:\_\_\_\_\_

### TRAVEL

IRAVEL					
Date	Cou	Incil Meeting/C	committee/Othe	er	Kilometres
	1				
	+				
ACCOMMODA	L TION/ SUST	ENANCE/ OUT	OF POCKET E	EXPENSE	S
Please provide details a					\$
SIGNATURE: _			DA1	ſE:	
Office Use Only			PAYMENT		
TRAVEL (Kilometi	res)	@ \$		-	
OTHER				-	
	TOTAL			\$	
					===========

### ATTACHMENT B – TRAVEL AUTHORITY

### BLAYNEY SHIRE COUNCIL COUNCILLOR TRAVEL AUTHORITY FOR NON-LOCAL AND OTHER TRAVEL

Pursuant to the Payment of Expenses and the Provision of Facilities to the Mayor and Councillors Policy the following application is submitted:
Name of Councillor:
Purpose of Travel:
Date(s): Time from / to:
Location:
Venue:
Mode of Transport: (please circle)AirCouncil VehicleCouncil VehicleCouncillor Vehicle
Accommodation (if required): Single Room: Other:
Motel preference:
Please provide other relevant details (e.g. special requirements):
SIGNATURE: DATE:
(Authority should be lodged with sufficient time for Council report for approval to be submitted.)
Office Use Only
Council meeting date: Minute No.:
Transport: Order No.:
Motel: Order No.:

### BLAYNEY SHIRE COUNCIL COUNCILLOR DATA ALLOWANCE CLAIM FORM

Council has adopted a Policy for payment of expenses and provision of facilities to the Mayor, Deputy Mayor and Councillors in relation to reimbursement of internet (data) charges associated with home internet and telephone.

A new data allowance claim is required to be lodged each Council term or where an internet (data) plan or provider is changed.

Name of C	ouncillor:		
		Internet Plan	Claim per
Date	Data provider	value per month	month
		\$	\$
Maximum c	claimable is amount determined and	approved by Council	annually.
Please atta	ch copy of invoice to substantiate pl	an value.	
Please note	e: A new claim must be submitted w	here the plan value ch	nanges.
SIGNATUR	RE:	DATE:	
Office Use Only			
TOTAL CLAI	Μ		
	TOTAL	\$	

	Date	Minute No.
First Adopted:	20/9/1999	592
Last Reviewed:	13/08/2001	388
	12/02/2007	7
	14/05/2007	07/094
	12/05/2008	08/105
	29/09/2008	08/231
	08/02/2010	1002/010
	09/05/2011	1105/007
	12/09/2011	1109/022
	10/12/2012	1212/005
	09/09/2013	1309/009
	16/09/2014	1409/010
	14/09/2015	1509/006
	19/09/2016	1609/009
	16/04/2018	1804/009
	15/08/2022	2208/009
Next Review:	18/02/2025	

# SECTION 356 ALLOCATIONS -COMMUNITY FINANCIAL ASSISTANCE PROGRAM

**A4** 

### COMMUNITY FINANCIAL ASSISTANCE PROGRAM 2022/23

<u>Recipient</u>	\$
INSURANCE CONTRIBUTIONS	
Lyndhurst Soldiers Memorial Hall	1,045.18
Newbridge Progress Association	789.76
Millthorpe School of Arts	553.38
Blayney Shire Arts & Craft Inc.	650.00
Hobbys Yards Community Association	1,006.30
Blayney Shire Community Mens Shed (50% contribution)	377.00
Millthorpe & District Historical Society	443.00
Barry Progress Association	632.47
Orange Community Broadcasters	591.00
Carcoar Community Association	655.79
	\$6,743.88
RATES AND CHARGES CONTRIBUTIONS	¥0,1-10100
Carcoar Dam Sailing Club Incorporated	529.06
Carcoar Historical Society	841.43
Hobbys Yards Hall	670.72
Mandurama CWA	602.38
Stringybark Craft Cottage/ Gladstone Hall	671.55
Tallwood Hall	720.35
Orange RSL (Blayney RSL Hall)	1,901.67
Millthorpe CWA	1,857.75
Carcoar School of Arts	688.00
Lyndhurst Soldiers Hall	677.83
Millthorpe & District Historical Society	4,846.19
Millthorpe School of Arts	2,216.59
Anglican Church Blayney	365.10
Anglican Church Millthorpe	440.50
Catholic Church Blayney	365.10
Catholic Church Blayney (Old Church)	164.00
Presbyterian Church Blayney	425.10
Uniting Church Blayney	425.10
Neville Hall Trust	164.00
Mandurama Public Hall Reserve	164.00
St Pauls Carcoar Community Facility	164.00
Carcoar P& H Society	44.00
Carcoar Historic Reserve Trust (Carcoar Courthouse)	934.26
	\$19,878.68
SCHOOL AWARDS & SPORTING RELATED ASSISTANCE	
Millthorpe Primary School	100.00
St Josephs Primary School Blayney	100.00

<u>Recipient</u>	\$
Blayney Public School	100.00
Blayney High School	100.00
Carcoar Public School	100.00
Neville Public School	100.00
Lyndhurst Public School	100.00
E.Ferri	1,000.00
H.Zwiers	300.00
	\$2,000.00
COMMUNITY EVENTS / CULTURAL ACTIVITIES	
Lifeline Central West	500.00
CWA - Central West Group - Schools Public Speaking Competition	300.00
Blayney Shire Community Mens Shed (Licence rental)	525.00
Lyndhurst RSL - Anzac Day (Band)	650.00
Platform Arts Hub - Acquisitive Prize	1,000.00
Blayney Community Baptist Church (Carols at Carrington)	1,000.00
Carcoar P&H Association (Mowing & Waste Services - Show)	1,866.00
Blayney A&P Association (Waste Services)	438.00
Newbridge Winter Solstice (Waiver of Council services)	1,792.00
Millthorpe Markets (2 events - Waiver of Council fees)	2,000.00
Millthorpe Fire Festival (Waiver of Council fees)	820.84
Orange RSL / Lyndhurst RSL (Traffic Management)	4,590.00
Bathurst Old Boys Rugby Union (Carcoar Sportsground)	475.50
Can Assist Annual Fundraiser (Community Centre hire)	291.00
Can Assist (Meeting venue hire)	561.00
Blayney Shire Arts & Craft Inc. (Meeting venue hire)	561.00
Probus Club of Blayney (Meeting venue hire)	561.00
Blayney Woolcraft and Hobby Group (Meeting venue hire)	1,020.00
Blayney Red Cross (Meeting venue hire)	561.00
Blayney Local and Family History Group (Meeting venue hire)	561.00
Blayney A&P Association (Meeting venue hire)	561.00
Inner Wheel Club of Blayney Inc.	561.00
	\$21,195.34
FUNDING ROUND ALLOCATIONS	
Country Education Foundation	\$3,000.00
Can Assist - Annual Fundraiser	\$291.00
Road Safety Education Ltd	\$1,000.00
Hobbys Yard Community Association	\$5,135.00
Neville Equine Performance Inc.	\$3,000.00
Lyndhurst RSL	\$500.00
Blayney Little Athletics	\$1,397.00
Central West Charity Tractor Trek	\$400.00
Country Women's Association - Millthorpe Branch	\$7,496.00
Millthorpe Creative Arts Community	\$600.00

<u>Recipient</u>	\$
Blayney Floral Art & Garden Club	\$153.00
Abundant Life Community Care	\$2,869.90
Blayney Junior Rugby League	\$659.00
Orange & District Kennel & Obedience Club	\$845.50
Central West Dressage Group	\$4,500.00
National All Breeds Junior Heifer Show Association Inc.	\$3,000.00
Blayney Golf Club	\$5,000.00
Blayney District Netball Association	\$538.00
Country Women's Association - Millthorpe Branch	\$3,535.00
Lyndhurst Team Penning	\$2,260.00
Neville Equine Performance Inc.	\$1,500.00
Newbridge Art Space	\$1,000.00
Tallwood Public Hall Trust	\$14,565.00
Bucking Bulls Australia	\$3,000.00
Newbridge Progress Association	\$3,800.00
	\$70,044.40
TOTAL DISTRIBUTION FOR 2022/23	\$119,862.30

## GOVERNMENT INFORMATION (PUBLIC ACCESS) ACT ANNUAL REPORT



## 2022/23 ANNUAL REPORT



### GOVERNMENT INFORMATION (PUBLIC ACCESS) ACT

IPC Lodgement date: 30 October 2023

Clause 8A: Details of the review carried out by the agency under section 7 (3) of the Act during the reporting year and the details of any information made publicly available by the agency as a result of the review

Reviews carried out by the agency	Information made publicly available by the agency
Yes	Yes

Council's program for the proactive release of information involves maintaining and promoting to staff a practice of openness and accountability of corporate information and decision making. During the year Council reviewed its Agency Information Guide. There was no new information made publicly available from the review. Council ensures information on all key decisions, projects, events and issues is communicated through a mixture of online and traditional tools. The focus of access to information held by Blayney Shire Council is to promote proactive release of where possible via its website: www.blayney.nsw.gov.au and social media. Council staff have been engaged and encouraged to make available information on the website to improve the level of understanding by users and ease interpretation by staff thus allowing for easier and more efficient access to information. Council's Agency Information Guide details the documents that are made publicly available. Council prefers written requests for access to information that is not proactively released from its website or not otherwise publicly accessible in order to create an audit trail, clearly identify the information sought and assist in its review of information for proactive release.

Clause 8B: The total number of access applications received by the agency during the reporting year (including withdrawn applications but not including invalid applications)

Total number of applications received				
3				

Clause 8C: The total number of access applications received by the agency during the reporting year that the agency refused either wholly or partly, because the application was for the disclosure of information refered to in Schedule 1 to the Act (information for which there is conclusive presumption of overriding public interest against disclosure)

Number of Applications Refused	Wholly	Partly	Total
	0	0	0
% of Total	0%	0%	

Schedule 2 Statistical information about access applications to be included in annual report

	Access Granted in Full	Access Granted in Part	Access Refused in Full		Already		Refuse to Confirm/Deny whether information is held	Application Withdrawn	Total	% of Total
Media	0	0	0	0	0	0	0	0	0	0%
Members of Parliament	0	0	0	0	0	0	0	0	0	0%
Private sector business	0	0	0	0	0	0	0	0	0	0%
Not for profit organisations or community groups	0	0	0	0	0	0	0	0	0	0%
Members of the public (by legal representative)	3	0	0	0	0	0	0	0	3	100%
Members of the public (other)	0	0	0	0	0	0	0	0	0	0%
Total	3	0	0	0	0	0	0	0	3	
% of Total	100%	0%	0%	0%	0%	0%	0%	0%		

Table A: Number of applications by type of applicant and outcome\*

\* More than one decision can be made in respect of a particular access application. If so, a recording must be made in relation to each such decision. This also applies to Table B.

	Access Granted in Full	Access Granted in Part	Access Refused in Full	Information not Held	Information Already Available	Deal with	Refuse to Confirm/Deny whether information is held	Application Withdrawn	Total	% of Total
Personal information applications*	0	0	0	0	0	0	0	0	0	0%
Access applications (other than personal information applications)	3	0	0	0	0	0	0	0	3	100%
Access applications that are partly personal information applications and partly other	0	0	0	0	0	0	0	0	0	0%
Total	3	0	0	0	0	0	0	0	3	
% of Total	100%	0%	0%	0%	0%	0%	0%	0%		

Table B: Number of applications by type of application and outcome\*

\* A personal information application is an access application for personal information (as defined in clause 4 of Schedule 4 to the Act) about the applicant (the applicant being an individual).

Table C: Invalid applications

Reason for invalidity	No of applications	% of Total
Application does not comply with formal requirements (section 41 of the Act)	0	0%
Application is for excluded information of the agency (section 43 of the Act)	0	0%
Application contravenes restraint order (section 110 of the Act)	0	0%
Total number of invalid applications received	0	0%
Invalid applications that subsequently became valid applications	0	0%

Table D: Conclusive presumption of overriding public interest against disclosure: matters listed in Schedule 1 of Act

	Number of times consideration used*	% of Total
Overriding secrecy laws	0	0%
Cabinet information	0	0%
Executive Council information	0	0%
Contempt	0	0%
Legal professional privilege	0	0%
Excluded information	0	0%
Documents affecting law enforcement and public safety	0	0%
Transport safety	0	0%
Adoption	0	0%
Care and protection of children	0	0%
Ministerial code of conduct	0	0%
Aboriginal and environmental heritage	0	0%
Privilege generally - Sch 1(5A)	0	0%
Information provided to High Risk Offenders Assessment Committee	0	0%
Total	0	

\*More than one public interest consideration may apply in relation to a particular access application and if so, each such consideration is to be recorded (but only once per application). This also applies in relation to Table E

	Number of times consideration used*	% of Total
Responsible and effective government	0	0%
Law enforcement and security	0	0%
Individual rights, judicial processes and natural justice	0	0%
Business interests of agencies and other persons	0	0%
Environment, culture, economy and general matters	0	0%
Secrecy provisions	0	0%
Exempt documents under interstate Freedom of Information legislation	0	0%
Total	0	

#### Table E: Other public interest considerations against disclosure: matters listed in table to section 14 of Act

### Table F: Timeliness

	Number of applications*	% of Total
Decided within the statutory timeframe (20 days plus any extensions)	3	100%
Decided after 35 days (by agreement with applicant)	0	0%
Not decided within time (deemed refusal)	0	0%
Total	3	

	Decision varied	Decision upheld	Total	% of Total
Internal review	0	0	0	0%
Review by Information Commissioner*	0	0	0	0%
Internal review following recommendation under section 93 of Act	0	0	0	0%
Review by NCAT	0	0	0	0%
Total	0	0	0	
% of Total	0%	0%		

### Table G: Number of applications reviewed under Part 5 of the Act (by type of review and outcome)

\*The Information Commissioner does not have the authority to vary decisions, but can make recommendations to the original decision-maker. The data in this case indicates that a recommendation to vary or uphold the original decision has been made by the Information Commissioner.

Table H: Applications for review under Part 5 of the Act (by type of applicant)

	Number of applications for review	% of Total
Applications by access applicants	0	0%
Applications by persons to whom information the subject of access application relates (see section 54 of the Act)	0	0%
Total	0	

#### Table I: Applications transferred to other agencies.

	Number of applications transferred	% of Total
Agency-Initiated Transfers	0	0%
Applicant - Initiated Transfers	0	0%
Total	0	

# PUBLIC INTEREST DISCLOSURES ANNUAL REPORT

**A6** 

## 2022/23 ANNUAL REPORT



### PUBLIC INTEREST DISCLOSURES ANNUAL REPORT

Date lodged with NSW Ombudsman: 21/07/2023

#### Public Interest Disclosures

Council is required under the Public Interest Disclosures Act to collect and report on information about public interest disclosures (PIDs).

No PIDs were made for the period 1 July 2022 to 30 June 2023:

The number of public officials who have made a public interest disclosure to the public authority	Nil
The number of public interest disclosures received by the public authority in total and the number of public interest disclosures received by the public authority relating to each of the following:	
Corrupt conduct	Nil
Maladministration	Nil
<ul> <li>Serious and substantial waste of public money or</li> </ul>	
local government money (as appropriate)	Nil
Corrupt conduct	Nil
Government information contraventions	Nil
Local government pecuniary interest contraventions	Nil
The number of public interest disclosures finalised by the	
public authority	Nil

Council has a public interest disclosures policy in place.

Council has taken the following actions to ensure that staff are aware of their responsibilities under section 6E(1)(b) of the Act:

- Information on public interest disclosures included in Council's *Employee Manual*.
- Discussion of policy during induction and re-induction of all Council staff. With staff undertaking that they have read and understood Council's internal reporting policy.
- The Policy was available in Council's Policy Register on its Intranet and Website.
- Promotional posters displayed in work areas and lunchrooms.
- Promotional information on Intranet home page.
- Promotion in Management and Executive weekly update to all staff from General Manager.
- Discussion at staff and team meetings and toolbox talks.



A7

### 2022/23 ANNUAL REPORT



### DISABILITY INCLUSION ACTION PLAN 2022-2026

Date endorsed by Council: 19/09/2023 Resolution No.: 2309/012

Disability Council NSW Lodgement date: 31/10/2023

#### DISABILITY INCLUSION ACTION PLAN 2022 - 2026: ANNUAL REPORT AS AT 30/06/2023

Community Attitudes and behaviours						
Strategy	Actions	Responsibility	CSP Ref.	Outcome	Timeframe	Status
	Promote access awareness and deliver community education around disability inclusion.	ES	4.1	A minimum of two promotional items are to be circulated annually.	Annually	
	Include features in Council's communications to the community about accessibility in and around the Shire.	ES	4.1	Include accessibility in at least one community newsletter/Council notices page annually.	Annually	To be scheduled.
	Funds are allocated for Council's Access Incentive Scheme to improve access to local businesses and community organisation premises.	PES	3.4	Annual funds made available in Council's annual Operational Plan.	Annually	Funds allocated in 2022/23 Operational Plan and 2023/24 Operational Plan.
Improve community attitudes and awareness of access issues and disability inclusion.	Promotion and administration of Council's Access Incentive Scheme to improve access to local businesses and community organisation premises with Main Street hospitality outlets prioritised.	PES	3.4	Minimum of 2 external advertisements / promotion of program. Minimum of 2 businesses and / or community facilities upgraded each year subject to receipt of applications that satisfy guidelines.	Annually Annually	Promotion of program on Council website is ongoing. Promotion through GM Conversation has occurred. No applications received in reporting period.
	Raise the profile of the DIWG across the Blayney Shire to provide community another avenue to report back	ES	4.1	A minimum of 2 articles promoting disability inclusion per annum in GM Conversation and Council Newsletter.	Annually	To be scheduled.
	Review, update and promote the Missed Business Brochure to local businesses.	CS	4.1	Missed Business Brochure updated and promoted to businesses in the Blayney Shire.	Annually	Review of Missed Business Brochure commenced
Ensure consultation, support and assistance to local	Work with the Disability Inclusion Working Group to advocate for improved access and inclusion for people living with a disability or lived experience of disability.	CS	4.1	The Disability Inclusion Working Group meet at least 2 times per annum. Minutes of Working Group reported to Council meeting.	Ongoing	Meeting held 16/11/2022 and special meeting 08/03/2023. Minutes of Disability Inclusion Working Group meeting tabled at December 2022 Council meeting.
groups and organisations that support and / or advocate on behalf people with a disability.	Review of DIAP where legislation around disability inclusion changes	CS	4.1	Document is updated to reflect any legislative change.	Annually	No changes to legislation. No action taken.
	Council supports engagement of service providers and advocates through the Blayney Interagency.	CS	4.1	Council provides access to a meeting facility and a Council officer in attendance.	Annually	Community Centre facility made available however no success with fostering interest from service providers and NSW Health for forum.

Building Liveable Communities						
Strategy	Actions	Responsibility	CSP Ref.	Outcome	Timeframe	Status
Plan for connected and accessible pedestrian networks in each township.	Implementation of Active Movement Strategy that leads to the provision of suitable pathways.	IS	4.1	Active Movement Strategy reviewed and implementation commenced.	Annually	Council endorsed updated AMS for public exhibition. Exhibition period has closed and submissions currently under review before final recommendations are made to July 2023 Council meeting.
Increase number of continuous accessible paths of travel in town and village centres and to key destinations per Active Movement Strategy.	Implement projects, that include footpaths, road crossings and kerb ramps, identified in the Active Movement Strategy and apply for Grant funding for any other priority accessibility projects.	IS	4.1	Delivery of scheduled priorities identified in the Active Movement Strategy.	Annually	Delivery of AMS projects underway as per Capital Expenditure program.
Plan and deliver amenities to enable access for all.	Implement a program to improve our accessible public toilets.	IS	4.1	Public toilets meet Access to Premises Standards.	Ongoing	Funding to renew existing toilet facilities in Blayney (Heritage & Carrington). Currently in planning stages with accessible factors considered as priority.
	Encourage universal design in planning of new housing, infrastructure and buildings.	PES	3.4	Facilities and infrastructure meet Access to Premises Standards.	Ongoing	This occurs on an ongoing basis. Staff reminded of importance to consider access in design and construction of assets.
Plan for infrastructure that is accessible for all.	Undertake improvement of		1.1	2018 Blayney Shire audit of accessible car parking updated and improvement plan developed.	2023	2018 Audit to be reviewed in 2024.
	Undertake improvement of accessible parking within Blayney Shire.	IS		Accessible options investigated including costings for car parks created in or near Gold Street Park Mandurama and within Carcoar.	2025	Not yet commenced - scheduled with Design team.
	A range of online and hard copy resources are provided at the Blayney Library to meet the diversity of needs in community.	CS (CWL)	4.4	Inclusive resources including large print books and audio books available for issue.	Ongoing	Resources available through CWL include large print books, audio books and online resources.
Increase access and inclusion to Council services and facilities.	Community Centre is available for accessible activities and events.	ES	4.4	Concessional access provided subject to compliant application with Community Financial Assistance policy.	Ongoing	Community Financial Assistance Program promoted to users seeking concessional access.
	Centrepoint provides access for all.	PES (YMCA)	4.1	Concessional entry NSW Companion Card holders.	Ongoing	Operational Plan adopted with Concessional entry to NSW Companion Card holders in CentrePoint fee structure.
	Consider the particular needs of children living with disability in the design, layout and security of parks and playgrounds.	IS	4.2	Playgrounds are safe and inclusive.	Annually	Principles embraced with improvements to KGO. No planning associated with parks and playgrounds in the reporting period.
Increase participation of people living with a disabilities in events,	Promote inclusion for events held in the Blayney Shire.	CS	4.2	Include and review information about making events accessible in responses to Event Management Applications.	Annually	Promotion of accessibility to event organisers undertaken with responses to Event Management Applications.
festivals and activities.	Investigate potential solutions for feedback and review of events to assist event organisers to make events more accessible.	CS	4.2	Solution for feedback and review of events identified and subject to cost, implemented.	Annually	Not yet commenced.

Creating Meaningful Employment Opportunities						
Strategy	Actions	Responsibility	CSP Ref.	Outcome	Timeframe	Status
Improve Council employment conditions and opportunities for	Establish flexible work practices to encourage an inclusive working environment.	ES	2.1	Flexible work practices implemented.	Ongoing	Flexible work practices established and promotion of Council as a flexible workplace undertaken.
people living with a disability.	Provide disability awareness training to staff and Councillors.	ES	2.4	Staff and Councillors and have completed training.	Each Council term	Training of staff and councillors undertaken in current Council Term (2 - 4 May 2022).
Ensure Council recruitment process is	Review and update the recruitment process to ensure it is accessible for people living with a disability.	ES	2.1	Review undertaken and improvements made to promote inclusion.	Annually	Review not undertaken. Programmed for late 2023.
accessible for people living with a disability.	Promotion of Council as an Equal Employment Opportunity employer with all vacancies.	ES	2.1	Council positions vacant promote Council as an Equal Employment Opportunity employer.	Ongoing	Council promotion of job vacancies accompanied with statement that Council is an Equal Employment Opportunity employer.
Identify opportunities to procure goods and services from businesses in the region who employ people living with a disability.	Review procurement procedure to identify options to procure goods and services from identified businesses.	CS	2.1	Procedure reviewed and list developed and used within Council.	2023	Procurement procedure under review.

	Enhancing Systems and Processes to Improve Access					
Strategy	Actions	Responsibility	CSP Ref.	Outcome	Timeframe	Status
	Apply access and inclusion principles to Council's communication channels.	ES	2.1	Council communication is accessible.	Ongoing	This occurs on an ongoing basis.
	Information is provided in an easy to read and accessible format.	ES	2.1	Promotional material presented in an accessible format.	Ongoing	This occurs on an ongoing basis.
Ensure Council communication and customer service is accessible to all.	Promote Council's implementation of access and inclusion principles and recognise the rights and contribution of people living with a disability in the community.	ES	4.1	Promotion of Disability Inclusion Action Plan is undertaken.	Ongoing	This occurs on an ongoing basis.
	Ensure website conforms to Web Content Accessibility Guidelines conformance level AA.	CS	4.1	Website to conform to Web Content Accessibility Guidelines.	2023	Readspeaker implemented.
	Council meetings are livestreamed to provide an alternative for attendance at meetings in person.	CS	2.4	Council meetings are livestreamed.	Ongoing	Council meetings streamed monthly and accessible from Council's website.
Ensure a coordinated approach to disability and inclusion is adopted and maintained across all departments of Council.	Staff to be familiar with the Disability Inclusion Action Plan ensuring a coordinated approach to disability inclusion is maintained across the organisation.	CS	2.1	Disability Inclusion Action Plan is promoted on Council Intranet. Disability Inclusion Action Plan is circularised for reinforcement and status updates / outcomes.	Semi-annual	DIAP discussed and promoted amongst meetings of Directors and Managers and separately amongst all staff meeting. Review of Council Intranet currently in progress that will encompass promotion of Council DIAP. Plan circulated amongst responsible officers to update status and outcomes.
Ensure recognition of the Disability Inclusion Plan in Council's IP&R documentation.	Council's Disability Inclusion Plan is acknowledged in Council's Delivery Program and Annual Operational Plan.	CS	2.1	Council's Delivery Program and Annual Operational Plan includes acknowledgement of Council's Disability Inclusion Action Plan.	Annually	Reference to DIAP included in 2022/23 Operational Plan and 2022/23 - 2025/26 Delivery Program.

# SCHEDULE OF CAPITAL EXPENDITURE

**A8** 

In 2022/23 Council outlaid an amount of \$14,821,283 in capital expenditure encompassing various asset renewal and upgrade projects, and renewal of equipment and plant. A summary of Council's capital expenditure program is shown below:

INFRASTRUCTURE Local Roads - Construction	<u>\$</u>
Forest Reefs Road Drainage (FRG)	196,943
Forest Reefs Road (R4R7)	1,147,097
Carbine Road (R4R7)	222,231
Forest Reefs Road/Tallwood Road Intersection (R4R8)	8,401
Initial Sealing - Coombing & Mendham Lane Barry (R4R8)	174,565
Initial Sealing - North & South Prescott Street Lyndhurst (R4R8)	91,480
Initial Seal - North Harrow Street (R4R8)	54,733
Richards Lane upgrade (R4R9)	25,511
Barry Road (R4R9)	9,312
Browns Creek Road (R4R9)	10,855
Errowanbang/Gap Road Storm Damage	901,046
Storm Damage works	346,685
Repair Works RLRRP	1,094,102
Neville Road Patching (FLR4)	11,683
Panuara Road Heavy Patching (FLR2)	37,139
Errowanbang Road Realignment	24,727
Errowanbang Road Gooleys Creek	120,002
Newbridge Road	18,063
Collins Street/Belubula Street Guard Rail Refurbishment	3,338
Forest Reefs Road Cowriga Creek - Guard Rail Replacement	6,655
Three Brothers Road - Cutting	6,415
Gravel Resheeting	783,847
Heavy Patching Program	955,069
Reseal Program	205,491
TOTAL	6,455,390
Deviewel Deede	
Regional Roads	42.054
Storm Damage works	43,051
Hobbys Yard Rd (R4R8 & R4R9)	721,076
TOTAL	764,127

Bridg	es
-------	----

212,243
54,513
440,424
534,980
73,058
19,800
514,325
587,104
15,513
433,146
62,147
2,947,253

Footpaths	
Spot Renewals	32,990
Belubula River Walk Stage 3 (BBRF5)	570,222
Belubula River Walk Stage 4 (SCCF4)	229,241
Mt McDonald Road (R4R8)	6,544

Carcear - Coombing St - Showground Entrance - Ledy St Coombing St - Showground - Newthridge Hotel / Toomey St (R4R8) Millihorpe (AMP AD1) Elliot St FP - Victoria - Pym St (R4R8) Millihorpe Glenorie Rd Stage 1 - Bake St to Overbridge (R4R8) Millihorpe Glenorie Rd Stage 2 - Overbridge to Dog Run (R4R8) Millihorpe Glenorie Rd Stage 2 - Overbridge to Dog Run (R4R8) TOTAL TOTAL TOTAL TOTAL TOTAL TOTAL TOTAL Stage 2 - Overbridge to Dog Run (R4R8) TOTAL TOTAL Stage 2 - Overbridge to Dog Run (R4R8) TOTAL TOTAL Stage 2 - Overbridge to Dog Run (R4R8) TOTAL TOTAL Stage 2 Rooling Works (R4R7) CentrePoint - Refurbishment - Garrington Park (R4R8) TOTAL LAND & BUILDINGS TOTAL 24,543 TOTAL 24,544 Millio Plant & Tools TOTAL 24,544 Millio Plant & Tools TOTAL 211,995 205,199 Relation GLB SCK-APC Elite TOTAL 231,900			
Trunkey Šr. Showground - Newbridge Hotel / Toomey St (R4R8) Millihorpe (AMP AD1) Elliot St Pr - Victoria - Pym St (R4R8) Millihorpe Glenorie Rd Stage 1 - Blake St to Overbridge to Dog Run (R4R8) Millihorpe Glenorie Rd Stage 2 - Overbridge to Dog Run (R4R8) TOTAL 23,415 TOTAL 1755,530 LAND & BUILDINGS RFS Shed Bisnyey Works Depot - Security Gate & Carpark Configuration Works Depot - Security Gate & Carpark (R4R8) Amenities Refurbishment - Heritage Park (R4R8) King George Oval Amenities (BRF4) Contractions (BRF4) Contractions (BRF4) Contractions (BRF4) Contractions (BRF4) Contractions (SCCF4) Refuence (SCCF4) King Orand Lighting Upgrades (SCCF4) Reformed Oval Cricket Nets (SCCF4) Reformed Oval Cricket Nets (SCCF4) Reformed Oval Cricket Nets (SCCF4) Reformed Oval Cricket Nets (SCCF4) Reformed Date (SCCF4) King George Oval Maenities (SCCF4) Reformed Date (SCCF5) Blayney Showground Safety Fencing & Water Improvements Pipe Renewal and Water Maters project - Industrial Land Carcoar Dam Boating Safety and Fishing Facilities Upgrade Village Enhancement Program TOTAL Stormwater Stormwater Drainage Renewals TOTAL Stormwater Drainage Renewals TOTAL Stormwater State Scott Sc	Carcoar - Coombing St - Showground Entrance - Icely St		80,184
Trunkey Šr. Showground - Newbridge Hotel / Toomey St (R4R8) Millihorpe (AMP AD1) Elliot St Pr - Victoria - Pym St (R4R8) Millihorpe Glenorie Rd Stage 1 - Blake St to Overbridge to Dog Run (R4R8) Millihorpe Glenorie Rd Stage 2 - Overbridge to Dog Run (R4R8) TOTAL 23,415 TOTAL 1755,530 LAND & BUILDINGS RFS Shed Bisnyey Works Depot - Security Gate & Carpark Configuration Works Depot - Security Gate & Carpark (R4R8) Amenities Refurbishment - Heritage Park (R4R8) King George Oval Amenities (BRF4) Contractions (BRF4) Contractions (BRF4) Contractions (BRF4) Contractions (BRF4) Contractions (SCCF4) Refuence (SCCF4) King Orand Lighting Upgrades (SCCF4) Reformed Oval Cricket Nets (SCCF4) Reformed Oval Cricket Nets (SCCF4) Reformed Oval Cricket Nets (SCCF4) Reformed Oval Cricket Nets (SCCF4) Reformed Date (SCCF4) King George Oval Maenities (SCCF4) Reformed Date (SCCF5) Blayney Showground Safety Fencing & Water Improvements Pipe Renewal and Water Maters project - Industrial Land Carcoar Dam Boating Safety and Fishing Facilities Upgrade Village Enhancement Program TOTAL Stormwater Stormwater Drainage Renewals TOTAL Stormwater Drainage Renewals TOTAL Stormwater State Scott Sc	Coombing St - FP Eulamore St - Showground Entrance (R4R8)		16,818
Millihorpe (AMP AD1) Elioi St FP - Victoria - Pym St (R4R8) Millihorpe Glenorie Rd Stage 1 - Blake St to Overbridge (R4R8) Millihorpe Glenorie Rd Stage 2 - Overbridge to Dog Run (R4R8) King George Oval Parking & Pedestrian Integration (R4R8) TOTAL 1755.530 LAND & BUILDINGS RFS Shed Blayney Works Depot - Security Gate & Carpark Configuration Works Depot - Security Gate & Carpark Configuration Works Depot - Security Gate & Carpark Configuration Works Depot - Refurbishment - Carrington Park (R4R8) Amenities Refurbishment - Horitage Park (R4R8) Amenities Refurbishment - Horitage Park (R4R8) ContrePoint - Stage 2 Roofing Works (R4R7) Contre Doit - Stage 2 Roofing Works (R4R7) TOTAL LAND & BUILDINGS 763,934 OTHER STRUCTURES Public Cemeteries - Infrastructure Works Sporting Ground Lighting Upgrades (SCCF4) Readmond Oval Cricket Nats (SCCF4) Readmond Oval Cricket Nats (SCCF4) Readmond Oval Cricket Nats (SCCF4) Readmond Oval and Fishing Facilities Upgrade Vilage Enhancement Program TOTAL Stormwater Stormwater Stormwater Drainage Renewals TOTAL Major Plant Minor Plant Minor Plant Minor Plant Major Plant Major Plant Backhoe JCB 30X-APC Elite 231,900	Trunkey St - Showaround - Newbridge Hotel / Toomey St (R4R8)		15 048
Millithorpe - Glenorie Rd Stage 1 - Blake St to Överbridge (R4R8) Millithorpe Glenorie Rd Stage 2 - Overbridge to Dog Run (R4R8) King George Oval Parking & Pedestrian Integration (R4R8) <b>LAND &amp; BUILDINGS</b> RFS Shed Blayney Works Depot - Security Gate & Carpark Configuration Works Depot - Refurbishment - Carrington Park (R4R8) Amenities Refurbishment - Carrington Park (R4R8) Amenities Refurbishment - Heritage Park (R4R8) Amenities Refurbishment - Heritage Park (R4R8) Amenities Refurbishment - Belate Park (R4R7) CentrePoint - Stage 2 Roofing Works (R4R7) CentrePoint - Stage 2 Roofing Works (R4R7) CentrePoint - Rejace Pool Bolier <b>TOTAL LAND &amp; BUILDINGS</b> <b>TOTAL LAND &amp; BUILDINGS</b> <b>OTHER STRUCTURES</b> Public Cerneteries - Infrastructure Works Sporting Ground Lighting Upgrades (SCCF4) Reenwable Energy Project Blayney Showground Safety Fencing & Water Improvements Blayney Showground Safety and Fishing Facilities Upgrade Vilage Enhancement Program <b>TOTAL 818,061</b> <b>Stormwater</b> Stormwater Stormwater Carting Renewals <b>CHER TRUCTURES</b> PLANT & COUPMENT Light Vehicle Light Vehicle Replacement <b>Minor Plant</b> <b>Small Plant</b> & Tools Tor Groundmaster Mowers x 3 <b>Major Plant</b> <b>Backhoe JCB 3CX-APC Elite</b> <b>231,000</b>			
Millihorge Glenorie Rd Stage 2 - Overbridge to Dog Run (R4R8)       253,415         King George Oval Parking & Pedestrian Integration (R4R8)       TOTAL       1.755,530         LAND & BUILDINGS       355,917       355,917         RFS Shed Blayney       355,917       32,505         Works Depot - Refurbishments       3,361       3,361         Amenities Refurbishment - Garrington Park (R4R8)       3,361       177,444         Amenities Refurbishment - Heritage Park (R4R8)       3,361       177,444         CentrePoint - Stage 2 Roofing Works (R4R7)       763,934       763,934         OTHER STRUCTURES       Public Cemeteries - Infrastructure Works       6,129         Sporting Ground Lighting Upgrades (SCCF4)       84,164       33,5164         Redmond Voul Cricket Nets (SCCF4)       84,164       32,667         Rearewable Energy Project       10,759       5,468       220,080         Village Enhancement Program       TOTAL       24,543         Other Transport & Communication       24,543       24,543         Other Transport & Communication       39,567       70TAL       38,567         Bus Shelters       TOTAL       24,543       24,543         Other Transport & Communication       25,513       25,513         Bus Shelters       TOT			
King George Oval Parking & Pedestrian Integration (R4R8)435.882 1.755.530LAND & BUILDINGS RFS Shed Blayney355.917 132.505Works Depot - Security Gate & Carpark Configuration Works Depot - Refurbishment - Garrington Park (R4R8) Amenities Refurbishment - Heritage Park (R4R8) Amenities Refurbishment - Heritage Park (R4R8) (R4R7) CentrePoint - Stage 2 Roofing Works (R4R7) CentrePoint - Replace Pool Bolier TOTAL LAND & BUILDINGS6.129 3.361 172.452 17.840OTHER STRUCTURES Public Carneteries - Infrastructure Works Sporting Group Outal Lighting Upgrades (SCCF4) Redmond Oval Cricket Nets (SCCF4) Redmond Oval Cricket Nets (SCCF4) Redmond Oval Cricket Nets (SCCF4) Redmond Oval Cricket Nets (SCCF4) Redmond Oval Gricket Nets (SCCF4) Redmond Oval Cricket Nets (SCCF4) Renewable Energy Project Blayney Showground Safety Fencing & Water Improvements Pipe Renewal and Water Meters project - Industrial Land Carcoar Dam Boating Safety and Fishing Facilities Upgrade Stormwater Stormwater Stormwater Drainage Renewals24.543 20.880 21.262Other Transport & Communication Bus Shelters24.543 33.667 TOTAL33.667 33.667 33.667 33.667 TOTALPLANT & EQUIPMENT Light Vehicle Light Vehicle Relay Plant Backhnee JCB SOX-APC Elite6.839 205.139 20.13976.839 205.139 20.1397Major Plant Backhnee JCB SOX-APC Elite231.900			
LAND & BUILDINGS     TOTAL     1,755,530       RFS Shed Blayney     355,917       Works Depot - Refurbishments     355,917       Amenities Refurbishment - Garington Park (R4R8)     3,044       Amenities Refurbishment - Heritage Park (R4R8)     3,361       King George Oval Amenities (BBRF4)     171,371       CentrePoint - Replace Pool Bolier     172,452       TOTAL LAND & BUILDINGS     763,934       OTHER STRUCTURES     6,129       Public Cemeteries - Infrastructure Works     6,129       Sporting Ground Lighting Upgrades (SCCF4)     343,214       Redmond Oval Cricket Nets (SCCF5)     144,060       Renewable Energy Project     144,060       Blayney Showground Safety Fencing & Water Improvements     10,759       Pipe Renewal and Water Meters project - Industrial Land     5,468       Carcoar Dam Boating Safety and Fishing Facilities Upgrade     24,543       Village Enhancement Program     014       Stormwater     38,567       TOTAL     38,567			
LAND & BUILDINGS         RFS Shed Blayney         Works Depot - Security Gate & Carpark Configuration         Works Depot - Refurbishments         Amenities Refurbishment - Carrington Park (R4R8)         Amenities Refurbishment - Heritage Park (R4R8)         King George Oval Amenities (BBRF4)         CentrePoint - Stage 2 Roofing Works (R4R7)         CentrePoint - Replace Pool Boiler         TOTAL LAND & BUILDINGS         OTHER STRUCTURES         Public Cerneteries - Infrastructure Works         Sporting Ground Lighting Upgrades (SCCF4)         Renewable Energy Project         Blayney Showground Safety Fencing & Water Improvements         Pipe Renewable Energy Project         Blayney Showground Safety Fencing & Water Improvements         Pipe Renewable Energy Project         Blayney Showground Safety and Fishing Facilities Upgrade         Village Enhancement Program         TOTAL         24.543         Other Transport & Communication         Bus Shelters         Dight Yehicle         Light Vehicle	King George Oval Parking & Pedestrian Integration (R4R8)		435,882
RFS Shed Blayney     365,917       Works Depot - Security Gate & Carpark Configuration     132,505       Works Depot - Refurbishments     7,444       Amenities Refurbishment - Carrington Park (R4R8)     3,044       Amenities Refurbishment - Heritage Park (R4R8)     3,361       King George Oval Amenities (BBRF4)     171,371       CentrePoint - Stage 2 Roofing Works (R4R7)     763,934       OTHER STRUCTURES     6,129       Public Cemeteries - Infrastructure Works     59orting Ground Lighting Upgrades (SCCF4)       Redmond Oval Cricket Nets (SCCF4)     63,129       Renewable Energy Project     31,125       Blayney Showground Safety Fencing & Water Improvements     10,759       Pipe Renewal and Water Metrs project - Industrial Land     5,468       Carcoar Dam Boating Safety and Fishing Facilities Upgrade     220,880       Village Enhancement Program     24,543       TOTAL     818,061       Stormwater     38,567       TOTAL     454,048   <		TOTAL	1,755,530
RFS Shed Blayney     365,917       Works Depot - Security Gate & Carpark Configuration     132,505       Works Depot - Refurbishments     7,444       Amenities Refurbishment - Carrington Park (R4R8)     3,044       Amenities Refurbishment - Heritage Park (R4R8)     3,361       King George Oval Amenities (BBRF4)     171,371       CentrePoint - Stage 2 Roofing Works (R4R7)     763,934       OTHER STRUCTURES     6,129       Public Cemeteries - Infrastructure Works     59orting Ground Lighting Upgrades (SCCF4)       Redmond Oval Cricket Nets (SCCF4)     63,129       Renewable Energy Project     31,125       Blayney Showground Safety Fencing & Water Improvements     10,759       Pipe Renewal and Water Metrs project - Industrial Land     5,468       Carcoar Dam Boating Safety and Fishing Facilities Upgrade     220,880       Village Enhancement Program     24,543       TOTAL     818,061       Stormwater     38,567       TOTAL     454,048   <			
RFS Shed Blayney     365,917       Works Depot - Security Gate & Carpark Configuration     132,505       Works Depot - Refurbishments     7,444       Amenities Refurbishment - Carrington Park (R4R8)     3,044       Amenities Refurbishment - Heritage Park (R4R8)     3,361       King George Oval Amenities (BBRF4)     171,371       CentrePoint - Stage 2 Roofing Works (R4R7)     763,934       OTHER STRUCTURES     6,129       Public Cemeteries - Infrastructure Works     59orting Ground Lighting Upgrades (SCCF4)       Redmond Oval Cricket Nets (SCCF4)     63,129       Renewable Energy Project     31,125       Blayney Showground Safety Fencing & Water Improvements     10,759       Pipe Renewal and Water Metrs project - Industrial Land     5,468       Carcoar Dam Boating Safety and Fishing Facilities Upgrade     220,880       Village Enhancement Program     24,543       TOTAL     818,061       Stormwater     38,567       TOTAL     454,048   <	LAND & BUILDINGS		
Works Depot - Security Gate & Carpark Configuration     132.505       Works Depot - Refurbishment - Carrington Park (R4R8)     3.044       Amenities Refurbishment - Learington Park (R4R8)     3.041       King George Oval Amenities (BBRF4)     171.371       CentrePoint - Stage 2 Roofing Works (R4R7)     72.452       CentrePoint - Replace Pool Boiler     763.934 <b>OTTAL LAND &amp; BUILDINGS 763.934 OTHER STRUCTURES</b> 6.129       Public Cemeteries - Infrastructure Works     6.129       Sporting Ground Lighting Upgrades (SCCF4)     33.614       Redmond Oval Cricket Nets (SCCF4)     33.142       Redmond Oval Cricket Nets (SCCF4)     33.125       Biayney Showground Safety Fencing & Water Improvements     10.759       Pipe Renewal and Water Meters project - Industrial Land     54.68       Carcoar Dam Deating Safety and Fishing Facilities Upgrade     220.880       Village Enhancement Program     TOTAL       Stormwater     38.567       Stormwater Drainage Renewals     TOTAL       Qther Transport & Communication     38.567       Bus Shelters     38.567       ToTAL     11.985,410       PLANT & EQUIPMENT     454.048       Light Vehicle     454.048       Itight Vehicle     6.839       205.139     707 Groundmaster Mowers x 3 <td< td=""><td></td><td></td><td>355 017</td></td<>			355 017
Works Depot - Refurbishments7,444Amenities Refurbishment - Carrington Park (R4R8)3,044Amenities Refurbishment - Heritage Park (R4R8)3,361King George Oval Amenities (BBRF4)177,371CentrePoint - Stage 2 Roofing Works (R4R7)763,934CentrePoint - Replace Pool Boiler763,934TOTAL LAND & BUILDINGS763,934OTHER STRUCTURES6,129Public Cerneteries - Infrastructure Works6,129Sporting Ground Lighting Upgrades (SCCF4)343,214Redmond Oval Cricket Nets (SCCF5)144,060Renewable Energy Project31,125Blayney Showground Safety Fencing & Water Improvements10,759Pipe Renewable Energy Project21,262Village Enhancement Program24,543Other Transport & Communication24,543Bus Shelters0Dight Vehicle38,567TOTAL454,048Minor Plant6,839Total Land6,839Total Congrundmaster Mowers x 36,839Total Storm6,839Total Storm6,839Total Storm6,839Total Storm6,839Total Storm6,839Total Storm6,839Total Store6,839Total Store6,839Total Store6,839Total Store6,839Total Store6,839Total Store6,839Total Store6,839Total Store6,839Total Store6,839Total Store6,839 <td></td> <td></td> <td></td>			
Amenities Refurbishment - Carrington Park (R4R8) Amenities Refurbishment - Heritage Park (R4R8) King George Oval Amenities (BBRF4) CentrePoint - Stage 2 Roofing Works (R4R7) CentrePoint - Replace Pool Boiler TOTAL LAND & BUILDINGS TOTAL 20,880 20,880 21,282 TOTAL & B18,061 Stormwater Drainage Renewals TOTAL & B18,061 FUENT & EQUIPMENT Light Vehicle Light Vehicle Replacement TOTAL & 54,048 TOTAL & 454,048 Minor Plant Small Plant & Tools Tor Groundmaster Mowers x 3 TOTAL & 6,839 205,139 201,1978 Major Plant Backhoe JCB 3CX-APC Elite			
Amenties Refurbisment - Heritage Park (R4R8)3.361King George Oval Amenties (BBR+4)177,371CentrePoint - Stage 2 Rooting Works (R4R7)17.340TOTAL LAND & BUILDINGS763,934OTHER STRUCTURES6.129Public Cemeteries - Infrastructure Works3.361Sporting Ground Lighting Upgrades (SCCF4)343,214Redmond Oval Cricket Nets (SCCF4)343,214Redmond Oval Cricket Nets (SCCF5)341,225Bayney Showground Safety Fencing & Water Improvements10.759Pipe Renewable Energy Project31,125Blayney Showground Safety and Fishing Facilities Upgrade220,880Village Enhancement Program24,543TOTAL38,567TOTAL38,567TOTAL38,567TOTAL38,567TOTAL38,567TOTAL38,567TOTAL38,567TOTAL38,567TOTAL38,567TOTAL38,567TOTAL38,567TOTAL38,567TOTAL38,567TOTAL38,567TOTAL38,567TOTAL38,567TOTAL38,567TOTAL38,567TOTAL38,567TOTAL38,567TOTAL38,567TOTAL38,567TOTAL38,567TOTAL38,567TOTAL38,567TOTAL38,567TOTAL38,567TOTAL38,567TOTAL36,39Zoo,13920,139<			
King George Oval Amenities (BBFF4)171,371CenturePoint - Stage 2 Roofing Works (R4R7)172,452CenturePoint - Repiace Pool Boiler763,934TOTAL LAND & BUILDINGS6,129Sporting Ground Lighting Upgrades (SCCF4)343,214Redmond Oval Cricket Nets (SCCF4)343,214KGO Grandstand Upgrades (SCCF5)144,060Renewable Energy Project31,125Blayney Showground Safety Fencing & Water Improvements10,759Pipe Renewal and Water Meters project - Industrial Land220,880Carcoar Dam Boating Safety and Fishing Facilities Upgrade21,262Village Enhancement Program24,543TOTAL818,061Stormwater38,567TOTAL38,567TOTAL11,985,410PLANT & EQUIPMENT38,567Light Vehicle38,567TOTAL454,048Minor Plant6,839Small Plant & Tools6,839Tor Groundmaster Mowers x 36,839Tor Groundmaster Mowers x 321,978			
CentrePoint - Stage 2 Roofing Works (R4R7) CentrePoint - Replace Pool Boller TOTAL LAND & BUILDINGS 763,934 OTHER STRUCTURES Public Cometeries - Infrastructure Works Sporting Ground Lighting Upgrades (SCCF4) Renewable Energy Project Blayney Showground Safety Fencing & Water Improvements Pipe Renewal and Water Meters project - Industrial Land Carcoar Dam Boating Safety and Fishing Facilities Upgrade Village Enhancement Program TOTAL 818,061 Stormwater Stormwater Drainage Renewals Other Transport & Communication Bus Shelters TOTAL 11,985,410 PLANT & EQUIPMENT Light Vehicle Light Vehicle Replacement Minor Plant Small Plant & Tools Tor Groundmaster Mowers x 3 Major Plant Backhoe JCB 3CX-APC Elite 231,900	Amenities Refurbishment - Heritage Park (R4R8)		3,361
CentrePoint - Replace Pool Boiler     17,840       TOTAL LAND & BUILDINGS     763,934       OTHER STRUCTURES     6,129       Public Cerneteries - Infrastructure Works     343,214       Redmond Oval Cricket Nets (SCCF4)     343,214       Renewable Energy Project     31,125       Blayney Showground Safety Fencing & Water Improvements     10,759       Pipe Renewal and Water Meters project - Industrial Land     20,880       Carcoar Dam Boating Safety and Fishing Facilities Upgrade     21,262       Village Enhancement Program     TOTAL       Stormwater     24,543       Stormwater     38,567       TOTAL     38,567	King George Oval Amenities (BBRF4)		171,371
CentrePoint - Replace Pool Boiler     17,840       TOTAL LAND & BUILDINGS     763,934       OTHER STRUCTURES     6,129       Public Cerneteries - Infrastructure Works     343,214       Redmond Oval Cricket Nets (SCCF4)     343,214       Renewable Energy Project     31,125       Blayney Showground Safety Fencing & Water Improvements     10,759       Pipe Renewal and Water Meters project - Industrial Land     20,880       Carcoar Dam Boating Safety and Fishing Facilities Upgrade     21,262       Village Enhancement Program     TOTAL       Stormwater     24,543       Stormwater     38,567       TOTAL     38,567	CentrePoint - Stage 2 Roofing Works (R4R7)		72,452
TOTAL LAND & BUILDINGS763,934OTHER STRUCTURES6,129Public Cemeteries - Infrastructure Works6,129Sporting Ground Lighting Upgrades (SCCF4)343,214Redmond Oval Cricket Nets (SCCF4)35,164KGO Grandstand Upgrades (SCCF5)144,060Renewable Energy Project31,125Blayney Showground Safety Fencing & Water Improvements10,759Pipe Renewal and Water Meters project - Industrial Land5,468Carcoar Dam Boating Safety and Fishing Facilities Upgrade21,262Village Enhancement Program21,262StormwaterTOTALStormwater38,567Stormwater Drainage Renewals0Dues Shelters38,567TOTAL11,985,410PLANT & EQUIPMENT454,048Light Vehicle454,048Minor Plant6,839Small Plant & Tools6,839Tor Groundmaster Mowers x 36,839Major Plant205,139Backhoe JCB SCX-APC Elite231,900			
OTHER STRUCTURES       6,129         Sporting Ground Lighting Upgrades (SCCF4)       343,214         Redmond Oval Cricket Nets (SCCF4)       35,164         KGO Grandstand Upgrades (SCCF5)       144,060         Renewable Energy Project       31,125         Blayney Showground Safety Fencing & Water Improvements       10,759         Pipe Renewal and Water Meters project - Industrial Land       220,880         Carcoar Dam Boating Safety and Fishing Facilities Upgrade       21,262         Village Enhancement Program       TOTAL         Stormwater       24,543         Other Transport & Communication       38,567         Bus Shelters       38,567         TOTAL       11,985,410         PLANT & EQUIPMENT       454,048         Light Vehicle       454,048         Minor Plant       6,839         Small Plant & Tools       6,839         Tor Groundmaster Mowers x 3       6,839         Tor Groundmaster Mowers x 3       6,839         Major Plant       231,900			
Public Cemeteries - Infrastructure Works6,129Sporting Ground Lighting Upgrades (SCCF4)343,214Redmond Oval Cricket Nets (SCCF4)35,164KGO Grandstand Upgrades (SCCF5)1144,060Renewable Energy Project31,125Blayney Showground Safety Fencing & Water Improvements10,759Pipe Renewal and Water Meters project - Industrial Land5,468Carcoar Dam Boating Safety and Fishing Facilities Upgrade220,880Village Enhancement Program21,262Nother Transport & Communication38,567Bus Shelters38,567TOTAL38,567TOTAL11,985,410PLANT & EQUIPMENT454,048Light Vehicle454,048Toro Groundmaster Mowers x 36,839Toro Groundmaster Mowers x 36,839Major Plant205,139Backhoe JCB 3CX-APC Elite231,900	TOTAL LAND & DOLEDINGS		705,554
Public Cemeteries - Infrastructure Works6,129Sporting Ground Lighting Upgrades (SCCF4)343,214Redmond Oval Cricket Nets (SCCF4)35,164KGO Grandstand Upgrades (SCCF5)1144,060Renewable Energy Project31,125Blayney Showground Safety Fencing & Water Improvements10,759Pipe Renewal and Water Meters project - Industrial Land5,468Carcoar Dam Boating Safety and Fishing Facilities Upgrade220,880Village Enhancement Program21,262Nother Transport & Communication38,567Bus Shelters38,567TOTAL38,567TOTAL11,985,410PLANT & EQUIPMENT454,048Light Vehicle454,048Toro Groundmaster Mowers x 36,839Toro Groundmaster Mowers x 36,839Major Plant205,139Backhoe JCB 3CX-APC Elite231,900			
Sporting Ground Lighting Upgrades (SCCF4)343,214Redmond Oval Cricket Nets (SCCF4)35,164KGO Grandstand Upgrades (SCCF5)144,060Renewable Energy Project31,125Blayney Showground Safety Fencing & Water Improvements10,759Pipe Renewal and Water Meters project - Industrial Land5,468Carcoar Dam Boating Safety and Fishing Facilities Upgrade220,880Village Enhancement Program21,262TOTAL818,061StormwaterTOTALStormwater Drainage Renewals24,543Other Transport & Communication38,567Bus Shelters38,567TOTAL38,567TOTAL11,985,410PLANT & EQUIPMENT454,048Light Vehicle454,048Light Vehicle Replacement454,048Minor PlantTOTALSmall Plant & Tools6,839Toro Groundmaster Mowers x 36,839Major Plant231,900			
Redmond Oval Cricket Nets (SCCF4)35,164KGO Grandstand Upgrades (SCCF5)144,060Renewable Energy Project31,125Blayney Showground Safety Fencing & Water Improvements10,759Pipe Renewal and Water Meters project - Industrial Land5,468Carcoar Dam Boating Safety and Fishing Facilities Upgrade220,880Village Enhancement Program21,262StormwaterTOTALStormwater Drainage Renewals24,543Other Transport & Communication38,567Bus SheltersTOTALJught Vehicle38,567Light Vehicle Replacement454,048Minor PlantTOTALSmall Plant & Tools6,839Tor Carcundmaster Mowers x 36,839Major Plant220,139Backhoe JCB 3CX-APC Elite231,900			
KGO Grandstand Upgrades (SCCF5)144,060Renewable Energy Project31,125Blayney Showground Safety Fencing & Water Improvements10,759Pipe Renewal and Water Meters project - Industrial Land5,468Carcoar Dam Boating Safety and Fishing Facilities Upgrade220,880Village Enhancement Program21,262TOTAL818,061StormwaterStormwater Drainage RenewalsOther Transport & CommunicationBus Shelters38,567TOTAL24,543Other Transport & CommunicationBus Shelters38,567TOTAL24,543Other Transport & CommunicationBus Shelters38,567ToTAL454,048TOTAL24,543TOTAL24,543Other Transport & CommunicationBus Shelters38,567ToTAL454,048TOTAL24,543TOTAL24,543Other Transport & CommunicationBus Shelters38,567ToTAL454,048ToTAL454,048ToTAL454,048ToTAL454,048ToTAL6,839205,139205,139ToTAL231,900	Sporting Ground Lighting Upgrades (SCCF4)		343,214
Renewable Energy Project31,125Blayney Showground Safety Fencing & Water Improvements10,759Pipe Renewal and Water Meters project - Industrial Land20,880Carcoar Dam Boating Safety and Fishing Facilities Upgrade21,262Village Enhancement ProgramTOTALStormwater818,061Stormwater Drainage Renewals24,543Other Transport & Communication38,567Bus Shelters38,567TOTAL38,567TOTAL11,985,410PLANT & EQUIPMENT454,048Light Vehicle454,048Light Vehicle Replacement6,839205,139205,139Toro Groundmaster Mowers x 36,839Major Plant231,900	Redmond Oval Cricket Nets (SCCF4)		35,164
Renewable Energy Project31,125Blayney Showground Safety Fencing & Water Improvements10,759Pipe Renewal and Water Meters project - Industrial Land20,880Carcoar Dam Boating Safety and Fishing Facilities Upgrade21,262Village Enhancement ProgramTOTALStormwater818,061Stormwater Drainage Renewals24,543Other Transport & Communication38,567Bus Shelters38,567TOTAL38,567TOTAL11,985,410PLANT & EQUIPMENT454,048Light Vehicle454,048Light Vehicle Replacement6,839205,139205,139Toro Groundmaster Mowers x 36,839Major Plant231,900	KGO Grandstand Upgrades (SCCF5)		144.060
Blayney Showground Safety Fencing & Water Improvements       10,759         Pipe Renewal and Water Meters project - Industrial Land       5,468         Carcoar Dam Boating Safety and Fishing Facilities Upgrade       220,880         Village Enhancement Program       TOTAL         Stormwater       TOTAL         Stormwater Drainage Renewals       24,543         Other Transport & Communication       38,567         Bus Shelters       TOTAL         Uight Vehicle       38,567         Light Vehicle Replacement       454,048         Minor Plant       454,048         Small Plant & Tools       6,839         Toro Groundmaster Mowers x 3       6,839         Major Plant       205,139         Backhoe JCB 3CX-APC Elite       231,900			
Pipe Renewal and Water Meters project - Industrial Land       5,468         Carcoar Dam Boating Safety and Fishing Facilities Upgrade       220,880         Village Enhancement Program       21,262         TOTAL       818,061         Stormwater       24,543         Stormwater Drainage Renewals       24,543         Other Transport & Communication       38,567         Bus Shelters       70TAL         70TAL       11,985,410         PLANT & EQUIPMENT       454,048         Light Vehicle       454,048         Minor Plant       6,839         Small Plant & Tools       6,839         Toro Groundmaster Mowers x 3       6,839         Major Plant       231,900			
Carcoar Dam Boating Safety and Fishing Facilities Upgrade       220,880         Village Enhancement Program       21,262         TOTAL       818,061         Stormwater       24,543         Stormwater Drainage Renewals       24,543         Other Transport & Communication       38,567         Bus Shelters       TOTAL         70TAL       38,567         TOTAL       11,985,410         PLANT & EQUIPMENT       11,985,410         Light Vehicle       454,048         Minor Plant       6,839         Toro Groundmaster Mowers x 3       6,839         Toro Groundmaster Mowers x 3       6,839         Major Plant       231,900			
Village Enhancement Program       21,262         TOTAL       818,061         Stormwater       TOTAL         Stormwater Drainage Renewals       TOTAL         Other Transport & Communication       TOTAL         Bus Shelters       TOTAL         TOTAL       38,567         TOTAL       11,985,410         PLANT & EQUIPMENT       11,985,410         Light Vehicle       11,985,410         PLANT & EQUIPMENT       454,048         Minor Plant       6,839         Toro Groundmaster Mowers x 3       6,839         Major Plant       6,839         Backhoe JCB 3CX-APC Elite       231,900			E 160
TOTAL818,061Stormwater Stormwater Drainage RenewalsTOTAL24,543TOTAL24,543TOTAL24,543Other Transport & Communication Bus SheltersTOTAL38,567TOTAL38,56738,567TOTAL11,985,410PLANT & EQUIPMENT Light Vehicle Light Vehicle Replacement454,048Minor Plant Small Plant & Tools Toro Groundmaster Mowers x 36,839 205,139 211,978Major Plant Backhoe JCB 3CX-APC Elite231,900			
Stormwater         Stormwater Drainage Renewals         24,543         TOTAL         24,543         Other Transport & Communication         Bus Shelters         TOTAL         38,567         TOTAL         38,567         TOTAL         38,567         TOTAL         11,985,410         PLANT & EQUIPMENT         Light Vehicle         Light Vehicle Replacement         Minor Plant         Small Plant & Tools         Toro Groundmaster Mowers x 3         Major Plant         Backhoe JCB 3CX-APC Elite	Carcoar Dam Boating Safety and Fishing Facilities Upgrade		220,880
Stormwater Drainage Renewals24,543TOTAL24,543Other Transport & Communication Bus Shelters38,567TOTAL38,567TOTAL11,985,410PLANT & EQUIPMENT Light Vehicle Light Vehicle Replacement454,048Minor Plant Small Plant & Tools Toro Groundmaster Mowers x 36,839 205,139Major Plant Backhoe JCB 3CX-APC Elite231,900	Carcoar Dam Boating Safety and Fishing Facilities Upgrade		220,880
Stormwater Drainage Renewals24,543TOTAL24,543Other Transport & Communication Bus Shelters38,567TOTAL38,567TOTAL11,985,410PLANT & EQUIPMENT Light Vehicle Light Vehicle Replacement454,048Minor Plant Small Plant & Tools Toro Groundmaster Mowers x 36,839 205,139Major Plant Backhoe JCB 3CX-APC Elite231,900	Carcoar Dam Boating Safety and Fishing Facilities Upgrade	TOTAL	220,880 21,262
Stormwater Drainage Renewals24,543TOTAL24,543Other Transport & Communication Bus Shelters38,567TOTAL38,567TOTAL11,985,410PLANT & EQUIPMENT Light Vehicle Light Vehicle Replacement454,048Minor Plant Small Plant & Tools Toro Groundmaster Mowers x 36,839 205,139Major Plant Backhoe JCB 3CX-APC Elite231,900	Carcoar Dam Boating Safety and Fishing Facilities Upgrade	TOTAL	220,880 21,262
TOTAL24,543Other Transport & Communication Bus SheltersBus SheltersTOTAL38,567 38,567TOTAL11,985,410PLANT & EQUIPMENT Light Vehicle Light Vehicle ReplacementLight Vehicle Replacement454,048 454,048Minor Plant Small Plant & Tools Toro Groundmaster Mowers x 36,839 205,139 TOTALMajor Plant Backhoe JCB 3CX-APC Elite231,900	Carcoar Dam Boating Safety and Fishing Facilities Upgrade Village Enhancement Program	TOTAL	220,880 21,262
Other Transport & Communication       38,567         Bus Shelters       TOTAL         TOTAL       38,567         TOTAL       11,985,410         PLANT & EQUIPMENT       11,985,410         Light Vehicle       454,048         Light Vehicle Replacement       454,048         Minor Plant       TOTAL       454,048         Small Plant & Tools       6,839       205,139         Tor Groundmaster Mowers x 3       0       205,139         Major Plant       Backhoe JCB 3CX-APC Elite       231,900	Carcoar Dam Boating Safety and Fishing Facilities Upgrade Village Enhancement Program Stormwater	TOTAL	220,880 21,262 <b>818,061</b>
Bus Shelters38,567TOTAL38,567TOTAL11,985,410PLANT & EQUIPMENT Light Vehicle Light Vehicle Replacement454,048TOTAL454,048Minor Plant Small Plant & Tools Toro Groundmaster Mowers x 36,839 205,139 205,139Major Plant Backhoe JCB 3CX-APC Elite231,900	Carcoar Dam Boating Safety and Fishing Facilities Upgrade Village Enhancement Program Stormwater		220,880 21,262 <b>818,061</b> 24,543
Bus Shelters38,567TOTAL38,567TOTAL11,985,410PLANT & EQUIPMENT Light Vehicle Light Vehicle Replacement454,048TOTAL454,048Minor Plant Small Plant & Tools Toro Groundmaster Mowers x 36,839 205,139 205,139Major Plant Backhoe JCB 3CX-APC Elite231,900	Carcoar Dam Boating Safety and Fishing Facilities Upgrade Village Enhancement Program Stormwater		220,880 21,262 <b>818,061</b> 24,543
TOTAL38,567TOTAL11,985,410PLANT & EQUIPMENT Light Vehicle Light Vehicle Replacement454,048TOTAL454,048Minor Plant Small Plant & Tools Toro Groundmaster Mowers x 36,839 205,139 205,139Major Plant Backhoe JCB 3CX-APC Elite231,900	Carcoar Dam Boating Safety and Fishing Facilities Upgrade Village Enhancement Program Stormwater		220,880 21,262 <b>818,061</b> 24,543
TOTAL38,567TOTAL11,985,410PLANT & EQUIPMENT Light Vehicle Light Vehicle Replacement454,048TOTAL454,048Minor Plant Small Plant & Tools Toro Groundmaster Mowers x 36,839 205,139 205,139Major Plant Backhoe JCB 3CX-APC Elite231,900	Carcoar Dam Boating Safety and Fishing Facilities Upgrade Village Enhancement Program Stormwater Stormwater Drainage Renewals		220,880 21,262 <b>818,061</b> 24,543
TOTALI11,985,410PLANT & EQUIPMENT Light Vehicle Light Vehicle Replacement454,048TOTAL454,048Minor Plant Small Plant & Tools Toro Groundmaster Mowers x 36,839 205,139 205,139Major Plant Backhoe JCB 3CX-APC Elite231,900	Carcoar Dam Boating Safety and Fishing Facilities Upgrade Village Enhancement Program Stormwater Stormwater Drainage Renewals Other Transport & Communication		220,880 21,262 <b>818,061</b> 24,543 <b>24,543</b>
PLANT & EQUIPMENT Light Vehicle Light Vehicle Replacement454,048Minor Plant Small Plant & Tools Toro Groundmaster Mowers x 36,839 205,139Major Plant Backhoe JCB 3CX-APC Elite231,900	Carcoar Dam Boating Safety and Fishing Facilities Upgrade Village Enhancement Program Stormwater Stormwater Drainage Renewals Other Transport & Communication	TOTAL	220,880 21,262 818,061 24,543 24,543 24,543 38,567
PLANT & EQUIPMENT Light Vehicle Light Vehicle Replacement454,048Minor Plant Small Plant & Tools Toro Groundmaster Mowers x 36,839 205,139Major Plant Backhoe JCB 3CX-APC Elite231,900	Carcoar Dam Boating Safety and Fishing Facilities Upgrade Village Enhancement Program Stormwater Stormwater Drainage Renewals Other Transport & Communication	TOTAL	220,880 21,262 818,061 24,543 24,543 24,543 38,567
Light Vehicle Light Vehicle Replacement454,048TOTAL454,048Minor Plant Small Plant & Tools Toro Groundmaster Mowers x 36,839 205,139Major Plant Backhoe JCB 3CX-APC Elite211,978	Carcoar Dam Boating Safety and Fishing Facilities Upgrade Village Enhancement Program Stormwater Stormwater Drainage Renewals Other Transport & Communication	TOTAL	220,880 21,262 818,061 24,543 24,543 24,543 38,567 38,567 38,567
Light Vehicle Light Vehicle Replacement454,048TOTAL454,048Minor Plant Small Plant & Tools Toro Groundmaster Mowers x 36,839 205,139Major Plant Backhoe JCB 3CX-APC Elite211,978	Carcoar Dam Boating Safety and Fishing Facilities Upgrade Village Enhancement Program Stormwater Stormwater Drainage Renewals Other Transport & Communication	TOTAL	220,880 21,262 818,061 24,543 24,543 24,543 38,567 38,567 38,567
Light Vehicle Replacement 454,048 TOTAL 454,048 Minor Plant Small Plant & Tools Toro Groundmaster Mowers x 3 Major Plant Backhoe JCB 3CX-APC Elite 231,900	Carcoar Dam Boating Safety and Fishing Facilities Upgrade Village Enhancement Program Stormwater Stormwater Drainage Renewals Other Transport & Communication Bus Shelters	TOTAL	220,880 21,262 818,061 24,543 24,543 24,543 38,567 38,567 38,567
Minor Plant Small Plant & Tools Toro Groundmaster Mowers x 3TotAL454,048Major Plant Backhoe JCB 3CX-APC Elite6,839 205,139205,139Major Plant Backhoe JCB 3CX-APC Elite231,900	Carcoar Dam Boating Safety and Fishing Facilities Upgrade Village Enhancement Program           Stormwater           Stormwater Drainage Renewals           Other Transport & Communication           Bus Shelters	TOTAL	220,880 21,262 818,061 24,543 24,543 24,543 38,567 38,567 38,567
Minor Plant Small Plant & Tools Toro Groundmaster Mowers x 36,839 205,139 205,139Major Plant Backhoe JCB 3CX-APC Elite231,900	Carcoar Dam Boating Safety and Fishing Facilities Upgrade Village Enhancement Program Stormwater Stormwater Drainage Renewals Other Transport & Communication Bus Shelters PLANT & EQUIPMENT Light Vehicle	TOTAL	220,880 21,262 818,061 24,543 24,543 24,543 38,567 38,567 11,985,410
Small Plant & Tools6,839Toro Groundmaster Mowers x 3205,139TOTAL211,978Major Plant231,900	Carcoar Dam Boating Safety and Fishing Facilities Upgrade Village Enhancement Program Stormwater Stormwater Drainage Renewals Other Transport & Communication Bus Shelters PLANT & EQUIPMENT Light Vehicle	TOTAL	220,880 21,262 818,061 24,543 24,543 24,543 38,567 38,567 11,985,410
Small Plant & Tools6,839Toro Groundmaster Mowers x 3205,139TOTAL211,978Major Plant231,900	Carcoar Dam Boating Safety and Fishing Facilities Upgrade Village Enhancement Program Stormwater Stormwater Drainage Renewals Other Transport & Communication Bus Shelters PLANT & EQUIPMENT Light Vehicle	TOTAL TOTAL TOTAL	220,880 21,262 818,061 24,543 24,543 38,567 38,567 11,985,410 454,048
Small Plant & Tools6,839Toro Groundmaster Mowers x 3205,139TOTAL211,978Major Plant231,900	Carcoar Dam Boating Safety and Fishing Facilities Upgrade Village Enhancement Program Stormwater Stormwater Drainage Renewals Other Transport & Communication Bus Shelters PLANT & EQUIPMENT Light Vehicle	TOTAL TOTAL TOTAL	220,880 21,262 818,061 24,543 24,543 38,567 38,567 11,985,410 454,048
Toro Groundmaster Mowers x 3205,139TOTAL211,978Major Plant Backhoe JCB 3CX-APC Elite231,900	Carcoar Dam Boating Safety and Fishing Facilities Upgrade Village Enhancement Program Stormwater Stormwater Drainage Renewals Other Transport & Communication Bus Shelters PLANT & EQUIPMENT Light Vehicle Light Vehicle Replacement	TOTAL TOTAL TOTAL	220,880 21,262 818,061 24,543 24,543 38,567 38,567 11,985,410 454,048
TOTAL211,978Major Plant Backhoe JCB 3CX-APC Elite231,900	Carcoar Dam Boating Safety and Fishing Facilities Upgrade Village Enhancement Program Stormwater Stormwater Drainage Renewals Other Transport & Communication Bus Shelters PLANT & EQUIPMENT Light Vehicle Light Vehicle Replacement Minor Plant	TOTAL TOTAL TOTAL	220,880 21,262 818,061 24,543 24,543 38,567 38,567 38,567 11,985,410 454,048 454,048
Major Plant         Backhoe JCB 3CX-APC Elite         231,900	Carcoar Dam Boating Safety and Fishing Facilities Upgrade Village Enhancement Program Stormwater Stormwater Drainage Renewals Other Transport & Communication Bus Shelters PLANT & EQUIPMENT Light Vehicle Light Vehicle Replacement Minor Plant Small Plant & Tools	TOTAL TOTAL TOTAL	220,880 21,262 818,061 24,543 24,543 38,567 38,567 38,567 11,985,410 454,048 454,048 454,048
Backhoe JCB 3CX-APC Elite 231,900	Carcoar Dam Boating Safety and Fishing Facilities Upgrade Village Enhancement Program Stormwater Stormwater Drainage Renewals Other Transport & Communication Bus Shelters PLANT & EQUIPMENT Light Vehicle Light Vehicle Replacement Minor Plant Small Plant & Tools	TOTAL TOTAL TOTAL	220,880 21,262 818,061 24,543 24,543 38,567 38,567 38,567 11,985,410 454,048 454,048 454,048
Backhoe JCB 3CX-APC Elite 231,900	Carcoar Dam Boating Safety and Fishing Facilities Upgrade Village Enhancement Program Stormwater Stormwater Drainage Renewals Other Transport & Communication Bus Shelters PLANT & EQUIPMENT Light Vehicle Light Vehicle Replacement Minor Plant Small Plant & Tools	TOTAL TOTAL TOTAL	220,880 21,262 818,061 24,543 24,543 38,567 38,567 38,567 11,985,410 454,048 454,048 454,048
	Carcoar Dam Boating Safety and Fishing Facilities Upgrade Village Enhancement Program Stormwater Stormwater Drainage Renewals Other Transport & Communication Bus Shelters PLANT & EQUIPMENT Light Vehicle Light Vehicle Replacement Small Plant & Tools Toro Groundmaster Mowers x 3	TOTAL TOTAL TOTAL	220,880 21,262 818,061 24,543 24,543 38,567 38,567 38,567 11,985,410 454,048 454,048 454,048
TOTAL 231,900	Carcoar Dam Boating Safety and Fishing Facilities Upgrade Village Enhancement Program Stormwater Stormwater Drainage Renewals Other Transport & Communication Bus Shelters PLANT & EQUIPMENT Light Vehicle Light Vehicle Replacement Minor Plant Small Plant & Tools Toro Groundmaster Mowers x 3 Major Plant	TOTAL TOTAL TOTAL	220,880 21,262 818,061 24,543 24,543 38,567 38,567 11,985,410 454,048 454,048 454,048 6,839 205,139 211,978
	Carcoar Dam Boating Safety and Fishing Facilities Upgrade Village Enhancement Program Stormwater Stormwater Drainage Renewals Other Transport & Communication Bus Shelters PLANT & EQUIPMENT Light Vehicle Light Vehicle Replacement Minor Plant Small Plant & Tools Toro Groundmaster Mowers x 3 Major Plant	TOTAL TOTAL TOTAL	220,880 21,262 818,061 24,543 24,543 38,567 38,567 11,985,410 454,048 454,048 454,048 6,839 205,139 211,978
	Carcoar Dam Boating Safety and Fishing Facilities Upgrade Village Enhancement Program Stormwater Stormwater Drainage Renewals Other Transport & Communication Bus Shelters PLANT & EQUIPMENT Light Vehicle Light Vehicle Replacement Minor Plant Small Plant & Tools Toro Groundmaster Mowers x 3 Major Plant	TOTAL TOTAL TOTAL TOTAL	220,880 21,262 818,061 24,543 24,543 38,567 38,567 11,985,410 454,048 454,048 454,048 6,839 205,139 211,978 231,900

Information Technology	
PC and equipment purchases / replacement	16,158
CCTV Cameras	9,105
Mobile Device and Phone Replacements	9,167
Server upgrade	4,288
UPS Battery Backup project	8,390
Software upgrades and purchases	33,608
TOTAL INFORMATION TECHNOLOGY	80,716
Other Plant & Equipment Purchases	
CentrePoint	6,080
Pound	4,100
TOTAL OTHER PLANT & EQUIPMENT PURCHASES	10,180
TOTAL PLANT & EQUIPMENT	988,822
Sewerage Services	
Minor Assets	13,520
Lining/Replacement of Sewer Mains	157,683
Recycled Water Pipeline (Flood Damage)	15,448
Recycled Water Treatment Plant	78,405
TOTAL SEWERAGE SERVICES	265,056
Total Capital Expenditure	14,821,283

BLAYNEY SHIRE COUNCIL 91 Adelaide Street, BLAYNEY NSW 2799 PO Box 62 BLAYNEY NSW 2799 Phone: (02) 6368 2104 Email: council@blayney.nsw.gov.au